

Results Book

TENNIS



OCA RESULTS BOOKS

The information provided in this publication is accurate at the time of production. For update, please refer to www.ocagames.com/orb/ag19_2023.php © 2023 Olympic Council of Asia









Competition Schedule 竞赛日程

As of SAT 23 SEP 2023



Date	Start Time	Event	Round
SUN 24 SEP	12:00	Men's Singles	Round 1
		Women's Singles	Round 1
		Men's Doubles	Round 1
		Mixed Doubles	Round 1
		Women's Singles	Round 2
		Men's Singles	Round 2
MON 25 SEP	10:00	Men's Singles	Round 2
		Women's Singles	Round 2
		Women's Doubles	Round 1
		Men's Doubles	Round 2
		Mixed Doubles	Round 2
		Women's Singles	Round 3
TUE 26 SEP	10:00	Men's Singles	Round 3
		Women's Singles	Round 3
		Women's Doubles	Round 2
		Mixed Doubles	Round 2
		Women's Singles	Quarterfinals
WED 27 SEP	10:00	Mixed Doubles	Round 3
		Men's Doubles	Quarterfinals
		Men's Singles	Quarterfinals
		Women's Singles	Quarterfinals
		Women's Doubles	Quarterfinals
THU 28 SEP	10:00	Mixed Doubles	Quarterfinals
		Men's Singles	Semifinals
		Men's Doubles	Semifinals
		Women's Singles	Semifinals
		Women's Doubles	Semifinals
FRI 29 SEP	10:00	Mixed Doubles	Semifinals
		Men's Doubles	Final
		Women's Singles	Final
SAT 30 SEP	10:00	Men's Singles	Final
		Women's Doubles	Final
		Mixed Doubles	Final

Mixed Doubles draw was remade due to an error. As a result, the draw size is 64 and 1st round match is scheduled on 24th Sep. **REVISED**





Page 1/1








Number of Entries by NOC 参赛人数(按国家/地区奥委会排序)

As of SAT 23 SEP 2023

NOC		Ent	ries per Ev	ent			Players	
NOC	MS	ws	MD	WD	XD	Men	Women	Total
CHN - People's Republic of China	2	2	2	2	2	4	4	8
HKG - Hong Kong, China	2	2	1	2	2	2	4	6
INA - Indonesia	2	2	2	2	2	6	4	10
IND - India	2	2	2	2	2	5	4	9
IRI - Islamic Republic of Iran	1	1				1	1	2
JPN - Japan	2	2	1	1	2	4	4	8
KAZ - Kazakhstan	2	2	2	2	2	4	4	8
KOR - Republic of Korea	2	2	2	2	2	6	6	12
KSA - Saudi Arabia	1	1			1	1	1	2
KUW - Kuwait	2		1			3		3
MGL - Mongolia	2	2	2	2	2	6	5	11
NEP - Nepal	2	2	1	1	2	3	3	6
PAK - Pakistan	1	2	1	1	2	2	2	4
PHI - Philippines		1	1		1	2	1	3
QAT - Qatar	2	2	2	2	2	4	5	9
THA - Thailand	2	2	2	2	2	6	6	12
TJK - Tajikistan	2	1	2		1	4	1	5
TLS - Democratic Republic of Timor-Leste	2		1			2		2
TPE - Chinese Taipei	2	2	2	2	2	6	5	11
UZB - Uzbekistan	2	2	2	2	2	4	4	8
VIE - Viet Nam	1	2	1		1	2	2	4
MAC - Macao, China	2	2	1	1	1	3	3	6
Total: 22	38	36	31	26	33	80	69	149

Legen	d:								
MD	Men's Doubles	MS	Men's Singles	WD	Women's Doubles	ws	Women's Singles	XD	Mixed Doubles





--_30 1





Tennis







As of SAT 30 SEP 2023 at 15:36

AFTER 5 OF 5 EVENTS

Rank	NOC	Men		Women					Mix	ed		Total				Rank by		
		G	S	В	Tot.	G	S	В	Tot.	G	S	В	Tot.	G	S	В	Tot.	Total
1	TPE - Chinese Taipei	1			1	1	1		2		1	1	2	2	2	1	5	1
2	CHN - People's Republic of China	1			1	1	1		2					2	1		3	=2
3	IND - India		1		1					1			1	1	1		2	=4
4	JPN - Japan		1		1			1	1						1	1	2	=4
5	KOR - Republic of Korea			2	2			1	1							3	3	=2
6	PHI - Philippines							1	1			1	1			2	2	=4
7	INA - Indonesia							1	1							1	1	=7
7	THA - Thailand			1	1											1	1	=7
7	UZB - Uzbekistan			1	1											1	1	=7
	Total:	2	2	4	8	2	2	4	8	1	1	2	4	5	5	10	20	

Note:

Rank by total is calculated by the total number of gold, silver and bronze medals.

Legend:


G

Equal sign indicates that two or more NOCs share the same rank by total

Silver

Tot. Total

Timing and Results provided by Bornan





В

Bronze



Tennis 网球





Medallists by Event 奖牌得主(按项目排序)

As of SAT 30 SEP 2023 at 15:36

AFTER 5 OF 5 EVENTS

Event	Date	Medal	Name	NOC Code
Men's Singles	30 SEP 2023	GOLD	ZHANG Zhizhen	CHN
-		SILVER	WATANUKI Yosuke	JPN
		BRONZE	SULTANOV Khumoyun	UZB
			HONG Seongchan	KOR
Women's Singles	29 SEP 2023	GOLD	ZHENG Qinwen	CHN
-		SILVER	ZHU Lin	CHN
		BRONZE	EALA Alexandra	PHI
			KAJI Haruka	JPN
Men's Doubles	29 SEP 2023	GOLD	HSU Yu-hsiou	TPE
			JUNG Jason	
		SILVER	MYNENI Saketh	IND
			RAMANATHAN Ramkumar	
		BRONZE	ISARO Pruchya	THA
			JONES Maximus Parapol	
			HONG Seongchan	KOR
			KWON Soonwoo	
Vomen's Doubles	30 SEP 2023	GOLD	CHAN Hao-ching	TPE
			CHAN Yung-jan	
		SILVER	LEE Ya-hsuan	TPE
			LIANG En-shuo	
		BRONZE	BACK Dayeon	KOR
			JEONG Boyoung	
			SUTJIADI Aldila	INA
			TJEN Janice	
/lixed Doubles	30 SEP 2023	GOLD	BHOSALE Rutuja Sampatrao	IND
			BOPANNA Rohan Machanda	
		SILVER	HUANG Tsung-hao	TPE
			LIANG En-shuo	
		BRONZE	ALCANTARA Francis Casey	PHI
			EALA Alexandra	
			CHAN Hao-ching	TPE
			HSU Yu-hsiou	





Page 1/1







Daily Match Information - Order of Play With Results 每日比赛信息

REVISED 24 SEP 18:45

Event	Round		Name			Name	Results
			HOC Ten	<u>nis Ce</u>	ntre CC	<u>:</u>	
			starti	ng at 12	2:00		
WS	2	(11)	OKAMURA Kyoka (JPN)	d.		LY-NGUYEN Savanna (VIE)	
			foll	owed b	у		
MS	2		WONG Hong Kit (HKG)	d.	(15)	FITRIADI Muhammad Rifqi (INA)	
			not be	efore 14	4:00		
MD	1		SUKSUMRAN Thantub/TRONGCHAROENCHAIK (THA)	VS	(4)	ALCANTARA Francis C/GONZALES Ruben (PHI)	
			HOC Ter	nis Ce	ntre C1		
				ng at 12			
MS	1		QABAZARD Essa (KUW)	d.		SAMREJ Kasidit (THA)	
			foll	owed b	у		
MS	2		KHAN Aqeel (PAK)	d.	(13)	SULTANOV Khumoyun (UZB)	
			not be	efore 1	4:00		
MD	1	(3)	NAM Jisung/SONG Minkyu (KOR)	d.		LY Nam Hoang/NGUYEN Van Phuong (VIE)	
			foli	owed b	οv		
MD	1		MILUSHEV Amir/SHIN Maksim (UZB)	d.	•	SUSANTO I A/SUSANTO David A (INA)	
				ng at 19	9:30	• •	
MD	1		HONG Seongchan/KWON Soonwoo (KOR)			WONG Chak Lam C/WONG Hong Kit (HKG)	
			HOC Ten		ntre C2		
				ng at 12		•	
MD	1		HSU Yu-hsiou/JUNG Jason (TPE)	d.		TE Rigele/BU Yunchaokete (CHN)	
				owed b			
MD	1	(6)	HO Chenjui/WU Tung-lin (TPE)	d.	. ,	WU Yibing/ZHANG Zhizhen (CHN)	
	'	(0)			4.00		
MO	2			efore 14		CARLAND Laure In 1 (TRT)	
WS	2		SAFI Meshkatolzahra (IRI)	d.		GARLAND Joanna Jessie (TPE)	
				owed b	у		
MD	1	(5)	HAZAWA Shinji/UESUGI Kaito (JPN)	d.		BAATAR Oyunbold/PUNTSAG Sukhbaatar (MGL)	











Daily Match Information - Order of Play With Results 每日比赛信息

REVISED 24 SEP 18:45

Event_	Round	Name			Name	Results
		HOC Ter	nnis Centre	<u>C3</u>		
		starti	ng at 12:00			
MS	1	NAIF Rashed (QAT)	d.		ALHOGBANI Ammar Faleh A (KSA)	
		foll	lowed by			
MS	1	ALHARRASI Mubarak (QAT)	d.		KOVAPITUKTED Palaphoom (THA)	
		not b	efore 14:00			
WS	2 (10)	PARK Sohyun (KOR)	d.		RANA Mahika (NEP)	
		foll	lowed by			
MD	1	BASTOLA Abhishek/KHADKA Pradip (NEP)	d. ((2)	MYNENI Saketh Sai/RAMANATHAN R (IND)	
		HOC Ter	nnis Centre	<u>C4</u>		
		starti	ng at 12:00			
MS	1	KHADKA Pradip (NEP)	d.		MENDES Antonio (TLS)	
		foll	lowed by			
WS	1	ALHOGBANI Yara Faleh A (KSA)	d.		CHOGSOMJAV Maralgoo (MGL)	
		not b	efore 14:00			
WS	2	BISTA Abhilasha (NEP)	d. ((9)	SAWANGKAEW Mananchaya (THA)	
		not b	efore 16:30			
XD	1	KHAN Sarah Ibrahim/KHAN Aqeel (PAK)	d.		GANKHUYAG Anand/BATBAYAR K (MGL)	
		HOC Ter	nnis Centre	<u>C5</u>		
		starti	ng at 12:00			
MS	1	ALQAHTANI Bader (KUW)	d.		FOMIN Sergey (UZB)	
		foll	lowed by			
WS	1	OLIMJONOVA Sabrina (UZB)	d.		HUYNH Sophia Tran Ngoc Nhi (VIE)	
		not b	efore 14:00			
WS	2	LAU Jamie (MAC)	d. ((8)	TARARUDEE Lanlana (THA)	
		not b	efore 16:00			
MD	1	ALQAHTANI Bader/MUBARAK Abdulhamid (KUW)	d.		FOMIN Sergey/SULTANOV Khumoyun (UZB)	



---_58 4



Page 2/4







Daily Match Information - Order of Play With Results 每日比赛信息

REVISED 24 SEP 18:45

Event	Round	k	Name			Name	Results				
			HOC Ten	nis Centre	<u>C6</u>						
			startir	ng at 12:00							
WS	1		KHAN Sarah Ibrahim (PAK)	d.		ALMUDAHKA Hind (QAT)					
			folio	owed by							
WS	1		SUHAIL Ushna (PAK)	d.		TUKHTAEVA Sumaya (TJK)					
MD	1		ISROILOV S/MUKHIDINOV Firuz (TJK)	d. ((7)	BARKI Nathan A/RUNGKAT C B (INA)					
			HOC Ten	nis Centre	<u>C7</u>						
	starting at 12:00										
MS	2		LEUNG Ho Tin Marco (MAC)	d. ((5)	NAGAL Sumit (IND)					
			follo	owed by							
WS	2	(6)	KAJI Haruka (JPN)	d.		ALNAIMI Mubaraka (QAT)					
			not be	efore 14:00							
MD	1		LOMAKIN Grigoriy/POPKO Dmitriy (KAZ)	d.		ALHARRASI Issa/NAIF Rashed (QAT)					
			folio	owed by							
MD	1		ISROILOV Bakhtiyor/SAIDOV Sobir (TJK)	d.		YEVSEYEV Denis/ZHUKAYEV Beibit (KAZ)					
			HOC Ten	nis Centre	C8						
				ng at 12:00							
WS	2	(5)	HAN Na Lae (KOR)	d.		CHOGSOMJAV Martaa (MGL)					
			folio	owed by							
MS	2	(10)	ZHUKAYEV Beibit (KAZ)	d.		MUKHIDINOV Firuz (TJK)					
		. ,		efore 14:00		, ,					
MD	1		ISARO Pruchya/JONES Maximus P (THA)	d.		BAATAR Oyunbat/SUKHBAATAR S (MGL)					
.,,,,	•					,					
МБ	4			owed by		LAM Object of ALTICLE TO THE ACTION OF THE A					
MD	1		ALHARRASI Mubarak/NAIF Mashari (QAT)	d.		LAM Chin Lok/LEUNG Ho Tin Marco (MAC)					













Daily Match Information - Order of Play With Results 每日比赛信息

REVISED 24 SEP 18:45

Event	Round	Name	Name	Results					
HOC Tennis Centre C9									
	starting at 12:00								
MS	2 (11	1) TSENG Chun-hsin (TPE)	d. BAATAR Oyunbat (MGL)						
			followed by						
MS	1	BARKI Justin (INA)	d. TANG Kyle Lok Yin (MAC)						
			starting at 15:00						
ws	2	GUMULYA Beatrice (INA)	d. (7) CHONG Eudice Wong (HKG)						

Legend:

d. Defeated
 MS Men's Singles
 WS Women's Singles
 MD Men's Doubles
 MD Men's Doubles

REVISED

Courts changed











Daily Match Information - Order of Play With Results 每日比赛信息

REVISED 25 SEP 16:37

Event	Round		Name			Name
			HOC Tennis	Centre C	C	
İ			starting a	at 10:00		
ws	2	(1)	ZHENG Qinwen (CHN)	vs		CHOGSOMJAV Maralgoo (MGL)
			follow	ad by		
l MS	2	(1)	ZHANG Zhizhen (CHN)	vs VS		ALHOGBANI Ammar Faleh A (KSA)
	_	(.,		•0		TETO OBJANTANIMA FAIGHTAN (NO. 1)
			not before	e 12:00		
MD	2	(1)	BHAMBRI Yuki/BOPANNA Rohan M (IND)	vs		FOMIN Sergey/SULTANOV Khumoyun (UZB)
•			follow	ed by		
XD	2	(11)	KUMKHUM Luksika/JONES Maximus P (THA)	vs.		LY-NGUYEN Savanna/NGUYEN Van Phuong (VIE)
		(,	,			
			after rest not	before 16	:00	
XD	2	(8)	KULAMBAYEVA Z/LOMAKIN Grigoriy (KAZ)	VS		KIM Dabin/LEE Jeamoon (KOR)
			HOC Tennis	Centre C	1	
•			starting a		<u>'</u>	
ws	2		SUHAIL Ushna (PAK)	VS	(2)	ZHU Lin (CHN)
			·		` '	
			follow	ed by		
MS	2		BARKI Justin (INA)	VS	(3)	WU Yibing (CHN)
			not befor	e 12:00		
ws	3	(10)	PARK Sohyun (KOR)	vs	(7)	CHONG Eudice Wong (HKG)
		. ,			` ,	• ,
			follow	-		MARINARATHE A MILE PANILLY CO. T. T. T. T.
WD	1		CHANTA Anchisa/KOVAPITUKTED Punnin (THA)	VS		KARUNARATNE Adithya P/WU Ho Ching (HKG)
			not befor	e 17:00		
XD	2		MARIMOVA Shakhnoza/MILUSHEV Amir (UZB)	vs	(7)	ZHU Lin/BU Yunchaokete (CHN)











Daily Match Information - Order of Play With Results 每日比赛信息

REVISED 25 SEP 16:37

Event	Round		Name			Name
			HOC Tennis	Centre	<u>C2</u>	
			starting a	t 10:00		
MS	2	(8)	HONG Seongchan (KOR)	VS		FOMIN Sergey (UZB)
			followe	d hv		
MS	2	(4)	KWON Soonwoo (KOR)	vs		SAMREJ Kasidit (THA)
		` '				,
WD	4	/- \	not before			7115NO 0: (71111: (011N)
WD	1	(7)	KOBORI Momoko/SHIMIZU Ayano (JPN)	VS		ZHENG Qinwen/ZHU Lin (CHN)
			followe	d by		
MD	2		WU Yibing/ZHANG Zhizhen (CHN)	VS		ALHARRASI Mubarak/NAIF Mashari (QAT)
			after rest not b	noforo 1	6·00	
XD	2		RUSTEMOVA Zhanel/POPKO Dmitriy (KAZ)	VS		ROMPIES Jessy P/SUSANTO David A (INA)
	_				(,	, ,
			HOC Tennis	Centre	<u>C3</u>	
			starting a	t 10:00		
WS	2		OLIMJONOVA Sabrina (UZB)	VS	(3)	RAINA Ankita Ravinderkrishan (IND)
			followe	d by		
MD	2		ISARO Pruchya/JONES Maximus P (THA)	vs	(7)	BARKI Nathan A/RUNGKAT C B (INA)
			not before	. 12.20		
WD	1		MARIMOVA S/OLIMJONOVA S (UZB)	VS	(8)	LEE Ya-hsuan/LIANG En-shuo (TPE)
WD	'		With the vit of or into one vit o (ozb)	VS	(0)	ELL TU-IISUUIVEIANO EN-SIUO (TI E)
			not before	e 15:45		
MD	2		HONG Seongchan/KWON Soonwoo (KOR)	VS		SUKSUMRAN Thantub/TRONGCHAROENCHAIK (THA)
			HOC Tennis	Centre	C4	
			starting a		<u>v .</u>	
WS	2		SAGANDYKOVA Aruzhan (KAZ)	VS	(13)	BHOSALE Rutuja Sampatrao (IND)
Me	0		followe	_	(2)	MATANINI Vocuko / IDNI)
MS	2		ALHARRASI Mubarak (QAT)	VS	(∠)	WATANUKI Yosuke (JPN)
			not before	e 13:45		
WD	1		BHOSALE Rutuja S/THANDI Karman K (IND)	VS		RUSTEMOVA Zhanel/SAGANDYKOVA A (KAZ)
			after rest not b	efore 1	6:00	
XD	2	(5)	SUTJIADI Aldila/RUNGKAT C B (INA)	vs	2.30	BISTA Abhilasha/BASTOLA Abhishek (NEP)
		. ,	- , ,			,



---_58 6









Daily Match Information - Order of Play With Results 每日比赛信息

REVISED 25 SEP 16:37

Event	Round		Name			Name			
			HOC Tennis	Centre	<u>C5</u>				
			starting a	at 10:00					
WS	2	(4)	EALA Alex (PHI)	VS		KHAN Sarah Ibrahim (PAK)			
			follow	od by					
WD	1		BISTA Abhilasha/RANA Mahika (NEP)	vs		BACK Dayeon/JEONG Boyoung (KOR)			
	not before 12:00								
WD	1		AINITDINOVA Gozal/KULAMBAYEVA Z (KAZ)	VS		AL-THANI Safiya/KHALIFA Shaikha (QAT)			
			follow	ed bv					
MS	2		MUNKHBAATAR Badrakh (MGL)	vs	(12)	LY Nam Hoang (VIE)			
		(0)				MOOLINA O: (IDI)			
MS	2	(6)	WU Tung-lin (TPE)	VS		MOGHIMI Sina (IRI)			
			after rest not	before 1	6:00				
XD	2	(9)	LIANG En-shuo/HUANG Tsung-hao (TPE)	VS		ALHOGBANI Y F A/ALHOGBANI A F A (KSA)			
			HOC Tennis	Contro	CE				
			starting		<u>C6</u>				
WS	2		YULDASHEVA Sevil (UZB)	VS	(15)	LEE Ya-hsuan (TPE)			
						· ·			
			follow	ed by					
WS	2	(14)	KARUNARATNE Adithya Patali (HKG)	VS		IU Si Nong (MAC)			
			not before	re 12:00					
WD	1		ALNAIMI Mubaraka/GASSAMA Khadija (QAT)	VS		CHOGSOMJAV M/CHOGSOMJAV Martaa (MGL)			
		, = \	follow	=		VEVOEVEV B. : (ZUUUKAVEV B. II.) (KAZ)			
MD	2	(5)	HAZAWA Shinji/UESUGI Kaito (JPN)	VS		YEVSEYEV Denis/ZHUKAYEV Beibit (KAZ)			
			not before	re 17:00					
XD	2		AMANMURADOVA Akgul/SHIN Maksim (UZB)	VS	(2)	BHOSALE Rutuja S/BOPANNA Rohan M (IND)			



---_58 6









Daily Match Information - Order of Play With Results 每日比赛信息

REVISED 25 SEP 16:37

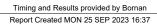
Event	t Round		Name	Name						
			HOC Tenni	s Centre C	7					
starting at 10:00										
MS	2	(16)	RAMANATHAN Ramkumar (IND)	VS		ISROILOV Sunatullo (TJK)				
				ved by						
MS	2	(14)	WONG Chak Lam Coleman (HKG)	VS		BASTOLA Abhishek (NEP)				
			not befo	ore 12:30						
WD	1		SUTJIADI Aldila/TJEN Janice (INA)	VS		AMANMURADOVA A/YULDASHEVA Sevil (UZB)				
	followed by									
MD	1		FERREIRA Guterres A/MENDES Antonio (TLS)	VS		KHAN Aqeel/QURESHI Aisam UI Haq (PAK)				
			after rest not	t before 16	:00					
XD	2		ALNAIMI Mubaraka/ALHARRASI Issa (QAT)	VS	(3)	CHAN Hao-ching/HSU Yu-hsiou (TPE)				
			HOC Tenni	s Centre C	8					
			starting	at 10:00						
MS	2		FERREIRA Guterres Agapito (TLS)	VS	(9)	YEVSEYEV Denis (KAZ)				
			follow	ved by						
MD	2	(3)	NAM Jisung/SONG Minkyu (KOR)	vs		LOMAKIN Grigoriy/POPKO Dmitriy (KAZ)				
		` ,	, , ,			, , ,				
				ore 12:00						
MD	2		SUSANTO I A/SUSANTO David A (INA)	VS	(2)	MYNENI Saketh/RAMANATHAN Ramkumar (IND)				
			follow	ved by						
XD	2	(4)	HAN Na Lae/CHUNG Yun Seong (KOR)	VS		WONG Hong Yi/WONG Hong Kit (HKG)				
		` ,	,			3 (2)				
				ore 16:00						
WD	1		IU Si Nong/LEONG Weng Si (MAC)	VS		KU Yeonwoo/PARK Sohyun (KOR)				
			HOC Tarmi	a Cartra C	•					
			HOC Tenni		<u> </u>					
WS	2	(16)	AINITDINOVA Gozal (KAZ)	at 10:00		TJEN Janice (INA)				
VVO	۷	(10)	AINTI DINOVA GOZAI (NAZ)	VS		TOLIN GAINGE (HVA)				
			follow	ved by						
MS	2		KHADKA Pradip (NEP)	VS	(7)	MOCHIZUKI Shintaro (JPN)				
				40:00						
WD	4		not before ENKHJARGAL S/GANBAATAR Yesugen (MGL)	ore 12:00		KHANI Sarah Ibrahim/SHHAH Hahaa /DAV\				
WD	1		ENNIDARGAL SIGANDAATAK TESUGEN (MGL)	VS		KHAN Sarah Ibrahim/SUHAIL Ushna (PAK)				

Legend:

Men's Singles MS WS Women's Singles MD Men's Doubles WD Women's Doubles

Mixed Doubles

Modified not before time **REVISED**









Page 4/4

TUE 26 SEP 2023







Daily Match Information - Order of Play With Results 每日比赛信息

of Play With Results

REVISED
26 SEP 18:03

Event	Round	ı	Name	Name						
			HOC Tennis	Centre	<u>cc</u>					
			starting a	t 10:00						
MS	3	(1)	ZHANG Zhizhen (CHN)	VS	(15)	FITRIADI Muhammad Rifqi (INA)				
followed by										
 WS	3		TJEN Janice (INA)	vs vs	(2)	ZHU Lin (CHN)				
	-				` '	` ,				
MC	2	/4 4\	not befor		(0)	MILLViking (CLIN)				
MS	3	(14)	WONG Chak Lam Coleman (HKG)	VS	(3)	WU Yibing (CHN)				
followed by										
MS	3	(10)	ZHUKAYEV Beibit (KAZ)	VS	(5)	NAGAL Sumit (IND)				
XD	2		TUKHTAEVA Sumaya/ISROILOV B (TJK)	VS	(12)	YANG Zhaoxuan/ZHANG Zhizhen (CHN)				
	_									
VD	•	(4)	after rest not I		5:30	KIJANI O sash III sahisa KIJANI A				
XD	2	(1)	RAINA Ankita R/BHAMBRI Yuki (IND)	VS		KHAN Sarah Ibrahim/KHAN Aqeel (PAK)				
			HOC Tennis	Centre	<u>C1</u>					
			starting a							
ws	3	(6)	KAJI Haruka (JPN)	vs	(12)	GARLAND Joanna Jessie (TPE)				
			followe	ad by						
 WD	2	(1)	WANG Xinyu/YANG Zhaoxuan (CHN)	vs VS		BACK Dayeon/JEONG Boyoung (KOR)				
	_	(-,	,							
			not befor	e 13:15						
WS	3	(1)	ZHENG Qinwen (CHN)	VS	(15)	LEE Ya-hsuan (TPE)				
			not befor	e 14:45						
ws	3	(11)	OKAMURA Kyoka (JPN)	VS	(8)	TARARUDEE Lanlana (THA)				
			not befor	o 17·30						
XD	2		SUHAIL Ushna/QURESHI Aisam UI Haq (PAK)	VS	(10)	PLIPUECH Peangtarn/ISARO Pruchya (THA)				
			,		(/	· , ,				
			HOC Tennis		<u>C2</u>					
			starting a	t 10:00						
MS	3	(6)	WU Tung-lin (TPE)	VS	(9)	YEVSEYEV Denis (KAZ)				
			followe	ed by						
ws	3	(5)	HAN Na Lae (KOR)	vs	(9)	SAWANGKAEW Mananchaya (THA)				
			mat hata	- 40-00						
MS	3	(11)	not befor TSENG Chun-hsin (TPE)		/ 7 \	MOCHIZUKI Shintaro (JPN)				
IVIO	J	(11)	TOERO CHUH-HSIH (TPE)	VS	(1)	MOOTHZORI SHIIItalo (JFR)				
			after rest not I	pefore 1	5:30					
XD	2	(13)	SHIMIZU Ayano/HAZAWA Shinji (JPN)	VS		CHOGSOMJAV M/MUNKHBAATAR B (MGL)				
1										





TUE 26 SEP 2023







Daily Match Information - Order of Play With Results 每日比赛信息

REVISED 26 SEP 18:03

Event	Roun	d	Name			Name				
HOC Tennis Centre C3										
starting at 10:00										
WS	3	(14)	KARUNARATNE Adithya Patali (HKG)	vs	(3)	RAINA Ankita Ravinderkrishan (IND)				
followed by										
MS	3	(16)	RAMANATHAN Ramkumar (IND)	vs	(2)	WATANUKI Yosuke (JPN)				
				h . 	0.00					
WD	2	(2)	after rest not		3:30	CHANTA Anchisa/KOVAPITUKTED Punnin (THA)				
VVD	2	(3)	RAINA Ankita R/THOMBARE P G (IND)	VS		CHANNEL CONTROL CONTRO				
followed by										
XD	2		THAPA Sunira/KHANAL Pranav (NEP)	VS	(14)	EALA Alex/ALCANTARA Francis Casey (PHI)				
			starting a	at 18:30						
XD	2	(15)	CHONG Eudice Wong/WONG Chak Lam C (HKG)	VS		LAU Jamie/TANG Kyle Lok Yin (MAC)				
			HOC Tennis		<u>C4</u>					
MC	2		starting a		(4.2)	CILI TANOV Khumovium (UZD)				
MS	3		SAMREJ Kasidit (THA)	VS	(13)	SULTANOV Khumoyun (UZB)				
			not before	e 11:30						
WS	3	(4)	EALA Alex (PHI)	VS	(13)	BHOSALE Rutuja Sampatrao (IND)				
			not before	e 14:15						
WD	2		SUTJIADI Aldila/TJEN Janice (INA)	vs	(4)	KUMKHUM Luksika/PLIPUECH Peangtarn (THA)				
			atautina.	4 47.05						
XD	2		starting a GASSAMA Khadija/NAIF Mashari (QAT)	VS	(6)	KOBORI Momoko/UESUGI Kaito (JPN)				
, , D	_		Chech with thindalland in wachan (chin)	V 3	(0)	Report monore, or action (c) Ny				
			HOC Tennis	Centre	<u>C5</u>					
			starting a	at 10:00						
MD	2		KHAN Aqeel/QURESHI Aisam UI Haq (PAK)	VS		HSU Yu-hsiou/JUNG Jason (TPE)				
			follow	ed by						
MS	3	(8)	HONG Seongchan (KOR)	vs	(12)	LY Nam Hoang (VIE)				
			mat hata	. 42.00						
WD	2	(7)	not befor	e 12:00 VS		KU Yeonwoo/PARK Sohyun (KOR)				
***	_	(1)	NOSON MOMOROS MINIZO AYANO (JFN)	VO		To Toonwoon And Conyair (NOT)				
			after rest not	before 1						
WD	2		AINITDINOVA Gozal/KULAMBAYEVA Z (KAZ)	VS	(8)	LEE Ya-hsuan/LIANG En-shuo (TPE)				











TUE 26 SEP 2023

Daily Match Information - Order of Play With Results 每日比赛信息

REVISED 26 SEP 18:03

Event	Round	Name Name						
HOC Tennis Centre C6								
starting at 10:00								
WD	2	KHAN Sarah Ibrahim/SUHAIL Ushna (PAK) vs (6) GUMULYA Beatrice/ROMPIES Jessy P (INA)						
WD	2	followed by CHOGSOMJAV M/CHOGSOMJAV Martaa (MGL) vs (2) CHAN Hao-ching/CHAN Yung-jan (TPE)						
WD	2	starting at 16:15 (5) CHONG Eudice Wong/WONG Hong Yi (HKG) VS BHOSALE Rutuja S/THANDI Karman K (IND)						
WD	2	(5) CHONG Eudice Wong/WONG Hong Yi (HKG) VS BHOSALE Rutuja S/THANDI Karman K (IND)						

Legend:

MS Men's Singles WS Women's Singles MD Men's Doubles WD Women's Doubles

REVISED

C3 C4 adjusted

Timing and Results provided by Bornan Report Created TUE 26 SEP 2023 18:03

(-) Alibaba Cloud



Mixed Doubles

Page 3/3

杭州奥体中心网球中心

WED 27 SEP 2023







Daily Match Information - Order of Play With Results 每日比赛信息

REVISED 27 SEP 18:59

Event	Round	t	Name			Name				
	-		HOC Tenn	is Centre	<u>cc</u>					
starting at 10:00										
ws	QF	(4)	EALA Alex (PHI)	VS	(11)	OKAMURA Kyoka (JPN)				
	followed by									
ws	QF	(1)	ZHENG Qinwen (CHN)	vs	(10)	PARK Sohyun (KOR)				
***	Qi	(')	ZILNO QIIIWOII (OTIN)	VS	(10)	1 Articonyun (itory)				
	not before 12:30									
MS	QF	(1)	ZHANG Zhizhen (CHN)	VS	(5)	NAGAL Sumit (IND)				
	followed by									
MS	QF	(9)	YEVSEYEV Denis (KAZ)	vs vs	(2)	WATANUKI Yosuke (JPN)				
		(-,	,		()	,				
				fore 18:45						
MD	QF		WU Yibing/ZHANG Zhizhen (CHN)	VS	(2)	MYNENI Saketh/RAMANATHAN Ramkumar (IND)				
			HOC Tenr	is Centre	C1					
				g at 10:00	<u>v .</u>					
мѕ	QF	(13)	SULTANOV Khumoyun (UZB)	vs	(11)	TSENG Chun-hsin (TPE)				
\.\.\C	05	/= \		wed by	(0)	711111: (0118)				
WS	QF	(5)	HAN Na Lae (KOR)	VS	(2)	ZHU Lin (CHN)				
			not be	fore 12:30						
ws	QF	(6)	KAJI Haruka (JPN)	VS	(3)	RAINA Ankita Ravinderkrishan (IND)				
				fore 16:45						
XD	3	(0)	not be		(7)	ZHU Lin/BU Yunchaokete (CHN)				
אט	3	(3)	LIANG LIT-SHUO/HOANG TSUNG-HOO (TPE)	VS	(1)	Zilo Liii/Bo Tulicilaokete (Crin)				
			not bet	fore 19:30						
XD	3	(13)	SHIMIZU Ayano/HAZAWA Shinji (JPN)	VS	(2)	BHOSALE Rutuja S/BOPANNA Rohan M (IND)				





WED 27 SEP 2023



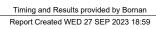




Daily Match Information - Order of Play With Results 每日比赛信息

REVISED 27 SEP 18:59

Event	Round	i	Name			Name
_			HOC Tennis	Centre	<u>C2</u>	
			starting a	at 11:00		
WD	QF		BACK Dayeon/JEONG Boyoung (KOR)	VS	(6)	GUMULYA Beatrice/ROMPIES Jessy P (INA)
			not before	re 12:00		
MS	QF	(8)	HONG Seongchan (KOR)	vs	(14)	WONG Chak Lam Coleman (HKG)
				44.45		
MD	QF		not before FOMIN Sergey/SULTANOV Khumoyun (UZB)	re 14:45 VS		HSU Yu-hsiou/JUNG Jason (TPE)
IVID	Qi		Towns origo, occ 1, ave v manoyan (c2b)	VS		1100 14-113104/30110 343011 (11 L)
			not before	re 16:15		
XD	3	(4)	HAN Na Lae/CHUNG Yun Seong (KOR)	VS	(16)	ROMPIES Jessy P/SUSANTO David A (INA)
			not before	re 19:15		
XD	3	(1)	RAINA Ankita R/BHAMBRI Yuki (IND)	VS	(14)	EALA Alex/ALCANTARA Francis Casey (PHI)
			UO Tamba	0 1		
			HOC Tennis starting		<u>C3</u>	
WD	QF	(5)	CHONG Eudice Wong/WONG Hong Yi (HKG)		(2)	CHAN Hao-ching/CHAN Yung-jan (TPE)
		` ,			,	
WD	QF		follow CHANTA Anchisa/KOVAPITUKTED Punnin (THA)	-	(0)	LEE Vo house/LIANC En chus /TRE)
WU	QГ		CHANTA AIGIISA/KOVAFITOKTED FUIIIIII (TITA)	VS	(0)	LEE Ya-hsuan/LIANG En-shuo (TPE)
			not before	re 13:00		
MD	QF	(3)	NAM Jisung/SONG Minkyu (KOR)	VS		ISARO Pruchya/JONES Maximus P (THA)
			not before	re 17:30		
MD	QF	(5)	HAZAWA Shinji/UESUGI Kaito (JPN)	VS		HONG Seongchan/KWON Soonwoo (KOR)
			not before	re 19:30		
XD	3	(11)	KUMKHUM Luksika/JONES Maximus P (THA)		(6)	KOBORI Momoko/UESUGI Kaito (JPN)
			HOC Tennis		<u>C4</u>	
VD	•	(0)	starting			THE TARVA CONTROL (ICDON OVER (THE)
XD	3	(8)	KULAMBAYEVA Z/LOMAKIN Grigoriy (KAZ)	VS		TUKHTAEVA Sumaya/ISROILOV B (TJK)
			not before	re 15:45		
WD	QF		KU Yeonwoo/PARK Sohyun (KOR)	VS		SUTJIADI Aldila/TJEN Janice (INA)
			not before	re 18:45		
XD	3	(5)	SUTJIADI Aldila/RUNGKAT C B (INA)	VS	(10)	PLIPUECH Peangtarn/ISARO Pruchya (THA)
			HOC Tennis		<u>C5</u>	
XD	3	(15)	not before CHONG Eudice Wong/WONG Chak Lam C (HKG)	re 18:30 vs	(3)	CHAN Hao-ching/HSU Yu-hsiou (TPE)
7,0	3	(10)	the state of the s	٧٥	(5)	on an industrial of the industrial of the







---_58 9





19th Asian Games Hangzhou 2022 Tennis 网球





WED 27 SEP 2023

Daily Match Information - Order of Play With Results 每日比赛信息

REVISED 27 SEP 18:59

Legend:

QF Quarterfinals **MS** Men's Singles **WS** Women's Singles **MD** Men's Doubles

WD Women's Doubles

XD

Mixed Doubles

REVISED C1 C3 adjusted





THU 28 SEP 2023







Daily Match Information - Order of Play With Results 每日比赛信息

REVISED 28 SEP 15:25

Event	Round	I_	Name			Name				
			HOC Tennis	Centre	<u>cc</u>					
starting at 10:00										
MS	SF	(8)	HONG Seongchan (KOR)	VS	(2)	WATANUKI Yosuke (JPN)				
not before 11:00										
WS	SF	(1)	ZHENG Qinwen (CHN)	VS	(4)	EALA Alexandra (PHI)				
		(-,			(-,					
	not before 13:00									
MS	SF	(1)	ZHANG Zhizhen (CHN)	VS	(13)	SULTANOV Khumoyun (UZB)				
	after rest not before 14:00									
MD	SF		HONG Seongchan/KWON Soonwoo (KOR)	VS	(2)	MYNENI Saketh/RAMANATHAN Ramkumar (IND)				
XD	QF	(8)	followe KULAMBAYEVA Z/LOMAKIN Grigoriy (KAZ)	ea by VS	(2)	BHOSALE Rutuja S/BOPANNA Rohan M (IND)				
ΛD	Qi	(0)	TOLAMBATEVA EJEOMATIN GIIGOTI (TAE)	VS	(2)	2.100/122 Rataja 0/201 / Willy Rollan III (III2)				
			HOC Tennis	Centre	<u>C1</u>					
			starting a	t 11:00						
WD	SF		BACK Dayeon/JEONG Boyoung (KOR)	VS	(8)	LEE Ya-hsuan/LIANG En-shuo (TPE)				
			not befor	e 12:00						
WD	SF		SUTJIADI Aldila/TJEN Janice (INA)	vs	(2)	CHAN Hao-ching/CHAN Yung-jan (TPE)				
MC	or.	(6)	not befor		(0)	711111 in (O11N)				
WS	SF	(6)	KAJI Haruka (JPN)	VS	(2)	ZHU Lin (CHN)				
			after rest not l	pefore 1	6:00					
XD	QF	(5)	SUTJIADI Aldila/RUNGKAT C B (INA)	VS	(3)	CHAN Hao-ching/HSU Yu-hsiou (TPE)				
			HOO Tamaia	0						
			HOC Tennis starting a		<u>U2</u>					
MD	SF		HSU Yu-hsiou/JUNG Jason (TPE)	VS		ISARO Pruchya/JONES Maximus P (THA)				
				•0						
			not befor	e 14:15						
XD	QF	(4)	HAN Na Lae/CHUNG Yun Seong (KOR)	VS	(9)	LIANG En-shuo/HUANG Tsung-hao (TPE)				
			after rest not I	pefore 1	7:00					
XD	QF	(14)	EALA Alexandra/ALCANTARA Francis Casey (PHI)	vs	(11)	KUMKHUM Luksika/JONES Maximus P (THA)				

Legena:

QF Quarterfinals SF Semifinals MS Men's Singles WS Women's Singles MD Men's Doubles WD Women's Doubles XD Mixed Doubles

REVISED

C1 C2 adjusted

--_58 3

Timing and Results provided by Bornan

Report Created THU 28 SEP 2023 15:25







FRI 29 SEP 2023







Daily Match Information - Order of Play With Results 每日比赛信息

REVISED29 SEP 11:53

Event	Round	Name Name							
HOC Tennis Centre CC									
starting at 10:00									
MD	F	HSU Yu-hsiou/JUNG Jason (TPE) vs (2) MYNENI Saketh/RAMANATHAN Ramkumar (IND)							
not before 11:00									
ws	F	ZHENG Qinwen (CHN) vs (2) ZHU Lin (CHN)							
HOC Tennis Centre C1									
		starting at 11:00							
XD	SF	EALA Alexandra/ALCANTARA Francis Casey (PHI) VS (9) LIANG En-shuo/HUANG Tsung-hao (TPE)							
		not before 13:15							
XD	SF	CHAN Hao-ching/HSU Yu-hsiou (TPE) VS (2) BHOSALE Rutuja S/BOPANNA Rohan M (IND)							

Legend:

SF Semifinals F Final WS Women's Singles MD Men's Doubles
XD Mixed Doubles

REVISED

C1 adjusted





杭州奥体中心网球中心

SAT 30 SEP 2023







Daily Match Information - Order of Play 每日比赛信息

Event	Round	Name		Name						
	HOC Tennis Centre CC									
starting at 10:00										
WD	F	(8) LEE Ya-hsuan/LIANG En-shuo (TPE	vs (2)	CHAN Hao-ching/CHAN Yung-jan (TPE)						
MS	F	n (1) ZHANG Zhizhen (CHN)	ot before 11:00 vs (2)	WATANUKI Yosuke (JPN)						
XD	F	after ro (9) LIANG En-shuo/HUANG Tsung-hao	est not before 13:00 (TPE) vs (2)	BHOSALE Rutuja S/BOPANNA Rohan M (IND)						

Leas	end:						
9							
F	Final	MS	Men's Singles	WD	Women's Doubles	XD	Mixed Doubles



--_58 1





杭州奥体中心网球中心

SAT 30 SEP 2023







Medallists 奖牌得主

Medal	NOC	Name	
GOLD	CHN - People's Republic of China	ZHANG Zhizhen	
SILVER	JPN - Japan	WATANUKI Yosuke	
BRONZE	UZB - Uzbekistan	SULTANOV Khumoyun	
BRONZE	KOR - Republic of Korea	HONG Seonachan	













Entry List by Event 参赛名单(按项目排序)

As of SAT 23 SEP 2023

1 60 ZHANG Zhizhen CHN 1 2 78 WATANUKI Yosuke JPN 2 3 98 WU Yibing CHN 3 4 112 KWON Soonwoo KOR 4 5 159 NAGAL Sumit IND 5 6 159 NAGAL Sumit IND 5 7 193 MOCHIZUKI Shintaro JPN 7 8 195 HONG Seongchan KOR 8 9 261 YEVSEYEV Denis KAZ 9 10 297 ZHUKAYEV Beibit KAZ 10 11 339 TSENG Chun-hsin TPE 11 12 376 LY Nam Hoang VIE 12 13 420 SULTANOV Khumoyun UZB 13 14 458 WONG Chak Lam Coleman HKG 14 15 555 FITRIADI Muhammad Rifqi INA 15 16 569 RAMANATHAN Ramkumar IND 16 17 610 KOVAPITUKTED Palaphoom THA 636 SAMREJ Kasidit THA 18 636 SAMREJ Kasidit THA 18 19 678 BARKI Justin INA 20 699 FOMIN Sergey UZB 11 11 11 MOGHIMI Sina IRI 22 1482 WONG Hong Kit HKG 23 1958 QABAZARD Essa KUW 24 2026 ALHOGBANI Armara Faleh A KSA 25 * MENDES Antonio TLS 26 * FERRIERA Guterres Agapito TLS 27 * BASTOLA Abhishek NEP 29 * KHADKA Pradip NEP 20 * KHADKA PRADIPATA NAME 20 * KHADKA PRADIPATA NAME 20 *	Event Order	Ranking 18 SEP 2023	Name	NOC Code	Seed
3 98 WU Yibing CHN 3 4 112 KWON Soonwoo KOR 4 5 159 NAGAL Sumit IND 5 6 184 WU Tung-lin TPE 6 7 193 MOCHIZUKI Shintaro JPN 7 8 195 HONG Seongchan KOR 8 9 261 YEVSEYEV Denis KAZ 9 10 297 ZHUKAYEV Beibit KAZ 10 11 339 TSENG Chun-hsin TPE 11 12 376 LY Nam Hoang VIE 12 13 420 SULTANOV Khumoyun UZB 13 14 458 WONG Chak Lam Coleman HKG 14 15 555 FITRIADI Muhammad Rifqi INA 15 16 569 RAMANATHAN Ramkumar IND 16 17 610 KOVAPITUKTED Palaphoom THA 18 636 SAMREJ Kasidit THA 19 678 BARKI Justin INA 20 699 FOMIN Sergey UZB 21	1	60	ZHANG Zhizhen		1
4 112 KWON Soonwoo KOR 4 5 159 NAGAL Sumit IND 5 6 184 WU Tung-lin TPE 6 7 193 MOCHIZUKI Shintaro JPN 7 8 195 HONG Seongchan KOR 8 9 261 YEVSEYEV Denis KAZ 9 10 297 ZHUKAYEV Beibit KAZ 10 11 339 TSENG Chun-hsin TPE 11 12 376 LY Nam Hoang VIE 12 13 420 SULTANOV Khumoyun UZB 13 14 458 WONG Chak Lam Coleman HKG 14 15 555 FITRIADI Muhammad Rifqi INA 15 16 569 RAMANATHAN Ramkumar IND 16 17 610 KOVAPITUKTED Palaphoom THA 18 636 SAMREJ Kasidit THA 19 678 BARKI Justin INA 20 699 FOMIN Sergey UZB 21 1151 MOGHIMI Sina IRI 22 1482 WONG Hong Kit HKG 23 1958 QABAZARD Essa KUW	2	78	WATANUKI Yosuke	JPN	2
5 159 NAGAL Sumit IND 5 6 184 WU Tung-lin TPE 6 7 193 MOCHIZUKI Shintaro JPN 7 8 195 HONG Seongchan KOR 8 9 261 YEVSEYEV Denis KAZ 9 10 297 ZHUKAYEV Beibit KAZ 10 11 339 TSENG Chun-hsin TPE 11 12 376 LY Nam Hoang VIE 12 13 420 SULTANOV Khumoyun UZB 13 14 458 WONG Chak Lam Coleman HKG 14 15 555 FITRIADI Muhammad Rifqi INA 15 16 569 RAMANATHAN Ramkumar IND 16 17 610 KOVAPITUKTED Palaphoom THA 18 636 SAMREJ Kasidit THA 19 678 BARKI Justin INA 20 699 FOMIN Sergey UZB 21 1151 MGGHIMI Sina IRI 22 1482 WONG Hong Kit HKG 23 1958 QABAZARD Essa KUW 24 2026 ALHOGBANI Ammar Faleh A KSA	3	98	WU Yibing	CHN	3
6 184 WU Tung-lin TPE 6 7 193 MOCHIZUKI Shintaro JPN 7 8 195 HONG Seongchan KOR 8 9 261 YEVSEYEV Denis KAZ 9 10 297 ZHUKAYEV Beibit KAZ 10 11 339 TSENG Chun-hsin TPE 11 12 376 LY Nam Hoang VIE 12 13 420 SULTANOV Khumoyun UZB 13 14 458 WONG Chak Lam Coleman HKG 14 15 555 FITRIADI Muhammad Rifqi INA 15 16 569 RAMANATHAN Ramkumar IND 16 17 610 KOVAPITUKTED Palaphoom THA 18 636 SAMREJ Kasidit THA 19 678 BARKI Justin INA 20 699 FOMIN Sergey UZB 21 1151 MOGHIMI Sina IRI 22 1482 WONG Hong Kit HKG 23 1958 QABAZARD Essa KUW 24 2026 ALHOGBANI Ammar Faleh A KSA 25 MENDES Antonio TLS	4	112	KWON Soonwoo	KOR	4
7 193 MOCHIZUKI Shintaro JPN 7 8 195 HONG Seongchan KOR 8 9 261 YEVSEYEV Denis KAZ 9 10 297 ZHUKAYEV Beibit KAZ 10 11 339 TSENG Chun-hsin TPE 11 12 376 LY Nam Hoang VIE 12 13 420 SULTANOV Khumoyun UZB 13 14 458 WONG Chak Lam Coleman HKG 14 15 555 FITRIADI Muhammad Rifqi INA 15 16 569 RAMANATHAN Ramkumar IND 16 17 610 KOVAPITUKTED Palaphoom THA 18 636 SAMREJ Kasidit THA 19 678 BARKI Justin INA 20 699 FOMIN Sergey UZB 21 1151 MOGHIMI Sina IRI 22 1482 WONG Hong Kit HKG 23 1958 QABAZARD Essa KUW 24 2026 ALHOGBANI Ammar Faleh A KSA 25 MENDES Antonio TLS 26 * FERREIRA Guterres Agapito TLS	5	159	NAGAL Sumit	IND	5
8 195 HONG Seongchan KOR 8 9 261 YEVSEYEV Denis KAZ 9 10 297 ZHUKAYEV Beibit KAZ 10 11 339 TSENG Chun-hsin TPE 11 12 376 LY Nam Hoang VIE 12 13 420 SULTANOV Khumoyun UZB 13 14 458 WONG Chak Lam Coleman HKG 14 15 555 FITRIADI Muhammad Rifqi INA 15 16 569 RAMANATHAN Ramkumar IND 16 17 610 KOVAPITUKTED Palaphoom THA 18 636 SAMREJ Kasidit THA 19 678 BARKI Justin INA 20 699 FOMIN Sergey UZB 21 1151 MOGHIMI Sina IRI 22 1482 WONG Hong Kit HKG 23 1958 QABAZARD Essa KUW 24 2026 ALHOGBANI Ammar Faleh A KSA 25 * MENDES Antonio TLS 26 * FERREIRA Guterres Agapito TLS 27 * BASTOLA Abhishek NEP 28	6	184	WU Tung-lin	TPE	6
9 261 YEVSEYEV Denis KAZ 9 10 297 ZHUKAYEV Beibit KAZ 10 11 339 TSENG Chun-hsin TPE 11 12 376 LY Nam Hoang VIE 12 13 420 SULTANOV Khumoyun UZB 13 14 458 WONG Chak Lam Coleman HKG 14 15 555 FITRIADI Muhammad Rifqi INA 15 16 569 RAMANATHAN Ramkumar IND 16 17 610 KOVAPITUKTED Palaphoom THA 636 SAMREJ Kasidit THA 19 678 BARKI Justin INA 19 678 BARKI Justin INA 19 679 FOMIN Sergey UZB 1151 MOGHIMI Sina IRI 122 1482 WONG Hong Kit HKG 23 1958 QABAZARD Essa KUW 24 2026 ALHOGBANI Ammar Faleh A KSA 25 MENDES Antonio TLS 6 "FERREIRA Guterres Agapito TLS 27 BASTOLA Abhishek NEP 28 KHADKA Pradip NEP 29 KHAN Ageel PAK 30 "NAIF Rashed QAT 31 "ALHARRASI Mubarak QAT 32 "BAATAR Oyunbat MGL	7	193	MOCHIZUKI Shintaro	JPN	7
10 297 ZHUKAYEV Beibit KAZ 10 11 339 TSENG Chun-hsin TPE 11 12 376 LY Nam Hoang VIE 12 13 420 SULTANOV Khumoyun UZB 13 14 458 WONG Chak Lam Coleman HKG 14 15 555 FITRIADI Muhammad Rifqi INA 15 16 569 RAMANATHAN Ramkumar IND 16 17 610 KOVAPITUKTED Palaphoom THA 18 636 SAMREJ Kasidit THA 19 678 BARKI Justin INA 20 699 FOMIN Sergey UZB 21 1151 MOGHIMI Sina IRI 22 1482 WONG Hong Kit HKG 23 1958 QABAZARD Essa KUW 24 2026 ALHOGBANI Ammar Faleh A KSA 25 * MENDES Antonio TLS 26 * FERREIRA Guterres Agapito TLS 27 * BASTOLA Abhishek NEP 28 * KHAN Ageel PAK 30 * NAIF Rashed QAT 31 * ALHARRASI Mubarak QAT	8	195	HONG Seongchan	KOR	8
11 339 TSENG Chun-hsin TPE 11 12 376 LY Nam Hoang VIE 12 13 420 SULTANOV Khumoyun UZB 13 14 458 WONG Chak Lam Coleman HKG 14 15 555 FITRIADI Muhammad Rifqi INA 15 16 569 RAMANATHAN Ramkumar IND 16 17 610 KOVAPITUKTED Palaphoom THA 18 636 SAMREJ Kasidit THA 19 678 BARKI Justin INA 20 699 FOMIN Sergey UZB 21 1151 MOGHIMI Sina IRI 22 1482 WONG Hong Kit HKG 23 1958 QABAZARD Essa KUW 24 2026 ALHOGBANI Ammar Faleh A KSA 25 * MENDES Antonio TLS 26 * FERREIRA Guterres Agapito TLS 27 * BASTOLA Abhishek NEP 28 * KHADKA Pradip NEP 29 * KHAN Aqeel PAK 30 * NAIF Rashed QAT 31 * ALHARRASI Mubarak QAT <t< td=""><td>9</td><td>261</td><td>YEVSEYEV Denis</td><td>KAZ</td><td>9</td></t<>	9	261	YEVSEYEV Denis	KAZ	9
12 376 LY Nam Hoang VIE 12 13 420 SULTANOV Khumoyun UZB 13 14 458 WONG Chak Lam Coleman HKG 14 15 555 FITRIADI Muhammad Rifqi INA 15 16 569 RAMANATHAN Ramkumar IND 16 17 610 KOVAPITUKTED Palaphoom THA 18 636 SAMREJ Kasidit THA 19 678 BARKI Justin INA 20 699 FOMIN Sergey UZB 21 1151 MOGHIMI Sina IRI 22 1482 WONG Hong Kit HKG 23 1958 QABAZARD Essa KUW 24 2026 ALHOGBANI Ammar Faleh A KSA 25 * MENDES Antonio TLS 26 * FERREIRA Guterres Agapito TLS 27 * BASTOLA Abhishek NEP 28 * KHADKA Pradip NEP 29 * KHAN Aqeel PAK 30 * NAIF Rashed QAT 31 * ALHARRASI Mubarak QAT 32 * BAATAR Oyunbat MGL	10	297	ZHUKAYEV Beibit	KAZ	10
13 420 SULTANOV Khumoyun UZB 13 14 458 WONG Chak Lam Coleman HKG 14 15 555 FITRIADI Muhammad Rifqi INA 15 16 569 RAMANATHAN Ramkumar IND 16 17 610 KOVAPITUKTED Palaphoom THA 18 636 SAMREJ Kasidit THA 19 678 BARKI Justin INA 20 699 FOMIN Sergey UZB 21 1151 MOGHIMI Sina IRI 22 1482 WONG Hong Kit HKG 23 1958 QABAZARD Essa KUW 24 2026 ALHOGBANI Ammar Faleh A KSA 25 * MENDES Antonio TLS 26 * FERREIRA Guterres Agapito TLS 27 * BASTOLA Abhishek NEP 28 * KHADKA Pradip NEP 29 * KHADKA Pradip NEP 29 * KHAN Aqeel PAK 30 * NAIF Rashed QAT 31 * ALHARRASI Mubarak QAT 32 * BAATAR Oyunbat MGL	11	339	TSENG Chun-hsin	TPE	11
14 458 WONG Chak Lam Coleman HKG 14 15 555 FITRIADI Muhammad Rifqi INA 15 16 569 RAMANATHAN Ramkumar IND 16 17 610 KOVAPITUKTED Palaphoom THA 18 636 SAMREJ Kasidit THA 19 678 BARKI Justin INA 20 699 FOMIN Sergey UZB 21 1151 MOGHIMI Sina IRI 22 1482 WONG Hong Kit HKG 23 1958 QABAZARD Essa KUW 24 2026 ALHOGBANI Ammar Faleh A KSA 25 * MENDES Antonio TLS 26 * FERREIRA Guterres Agapito TLS 27 * BASTOLA Abhishek NEP 28 * KHADKA Pradip NEP 29 * KHAN Aqeel PAK 30 * NAIF Rashed QAT 31 * ALHARRASI Mubarak QAT 32 * BAATAR Oyunbat MGL	12	376	LY Nam Hoang	VIE	12
15 555 FITRIADI Muhammad Rifqi INA 15 16 569 RAMANATHAN Ramkumar IND 16 17 610 KOVAPITUKTED Palaphoom THA 18 636 SAMREJ Kasidit THA 19 678 BARKI Justin INA 20 699 FOMIN Sergey UZB 21 1151 MOGHIMI Sina IRI 22 1482 WONG Hong Kit HKG 23 1958 QABAZARD Essa KUW 24 2026 ALHOGBANI Ammar Faleh A KSA 25 * MENDES Antonio TLS 26 * FERREIRA Guterres Agapito TLS 27 * BASTOLA Abhishek NEP 28 * KHADKA Pradip NEP 29 * KHAN Aqeel PAK 30 * NAIF Rashed QAT 31 * ALHARRASI Mubarak QAT 32 * BAATAR Oyunbat MGL	13	420	SULTANOV Khumoyun	UZB	13
16 569 RAMANATHAN Ramkumar IND 16 17 610 KOVAPITUKTED Palaphoom THA 18 636 SAMREJ Kasidit THA 19 678 BARKI Justin INA 20 699 FOMIN Sergey UZB 21 1151 MOGHIMI Sina IRI 22 1482 WONG Hong Kit HKG 23 1958 QABAZARD Essa KUW 24 2026 ALHOGBANI Ammar Faleh A KSA 25 * MENDES Antonio TLS 26 * FERREIRA Guterres Agapito TLS 27 * BASTOLA Abhishek NEP 28 * KHADKA Pradip NEP 29 * KHAN Aqeel PAK 30 * NAIF Rashed QAT 31 * ALHARRASI Mubarak QAT 32 * BAATAR Oyunbat MGL	14	458	WONG Chak Lam Coleman	HKG	14
17 610 KOVAPITUKTED Palaphoom THA 18 636 SAMREJ Kasidit THA 19 678 BARKI Justin INA 20 699 FOMIN Sergey UZB 21 1151 MOGHIMI Sina IRI 22 1482 WONG Hong Kit HKG 23 1958 QABAZARD Essa KUW 24 2026 ALHOGBANI Ammar Faleh A KSA 25 * MENDES Antonio TLS 26 * FERREIRA Guterres Agapito TLS 27 * BASTOLA Abhishek NEP 28 * KHADKA Pradip NEP 29 * KHAN Aqeel PAK 30 * NAIF Rashed QAT 31 * ALHARRASI Mubarak QAT 32 * BAATAR Oyunbat MGL	15	555	FITRIADI Muhammad Rifqi	INA	15
18 636 SAMREJ Kasidit THA 19 678 BARKI Justin INA 20 699 FOMIN Sergey UZB 21 1151 MOGHIMI Sina IRI 22 1482 WONG Hong Kit HKG 23 1958 QABAZARD Essa KUW 24 2026 ALHOGBANI Ammar Faleh A KSA 25 * MENDES Antonio TLS 26 * FERREIRA Guterres Agapito TLS 27 * BASTOLA Abhishek NEP 28 * KHADKA Pradip NEP 29 * KHAN Aqeel PAK 30 * NAIF Rashed QAT 31 * ALHARRASI Mubarak QAT 32 * BAATAR Oyunbat MGL	16	569	RAMANATHAN Ramkumar	IND	16
19 678 BARKI Justin INA 20 699 FOMIN Sergey UZB 21 1151 MOGHIMI Sina IRI 22 1482 WONG Hong Kit HKG 23 1958 QABAZARD Essa KUW 24 2026 ALHOGBANI Ammar Faleh A KSA 25 * MENDES Antonio TLS 26 * FERREIRA Guterres Agapito TLS 27 * BASTOLA Abhishek NEP 28 * KHADKA Pradip NEP 29 * KHAN Aqeel PAK 30 * NAIF Rashed QAT 31 * ALHARRASI Mubarak QAT 32 * BAATAR Oyunbat MGL	17	610	KOVAPITUKTED Palaphoom	THA	
20 699 FOMIN Sergey UZB 21 1151 MOGHIMI Sina IRI 22 1482 WONG Hong Kit HKG 23 1958 QABAZARD Essa KUW 24 2026 ALHOGBANI Ammar Faleh A KSA 25 * MENDES Antonio TLS 26 * FERREIRA Guterres Agapito TLS 27 * BASTOLA Abhishek NEP 28 * KHADKA Pradip NEP 29 * KHAN Aqeel PAK 30 * NAIF Rashed QAT 31 * ALHARRASI Mubarak QAT 32 * BAATAR Oyunbat MGL	18	636	SAMREJ Kasidit	THA	
21 1151 MOGHIMI Sina IRI 22 1482 WONG Hong Kit HKG 23 1958 QABAZARD Essa KUW 24 2026 ALHOGBANI Ammar Faleh A KSA 25 * MENDES Antonio TLS 26 * FERREIRA Guterres Agapito TLS 27 * BASTOLA Abhishek NEP 28 * KHADKA Pradip NEP 29 * KHAN Aqeel PAK 30 * NAIF Rashed QAT 31 * ALHARRASI Mubarak QAT 32 * BAATAR Oyunbat MGL	19	678	BARKI Justin	INA	
22 1482 WONG Hong Kit HKG 23 1958 QABAZARD Essa KUW 24 2026 ALHOGBANI Ammar Faleh A KSA 25 * MENDES Antonio TLS 26 * FERREIRA Guterres Agapito TLS 27 * BASTOLA Abhishek NEP 28 * KHADKA Pradip NEP 29 * KHAN Aqeel PAK 30 * NAIF Rashed QAT 31 * ALHARRASI Mubarak QAT 32 * BAATAR Oyunbat MGL	20	699	FOMIN Sergey	UZB	
23 1958 QABAZARD Essa KUW 24 2026 ALHOGBANI Ammar Faleh A KSA 25 * MENDES Antonio TLS 26 * FERREIRA Guterres Agapito TLS 27 * BASTOLA Abhishek NEP 28 * KHADKA Pradip NEP 29 * KHAN Aqeel PAK 30 * NAIF Rashed QAT 31 * ALHARRASI Mubarak QAT 32 * BAATAR Oyunbat MGL	21	1151	MOGHIMI Sina	IRI	
24 2026 ALHOGBANI Ammar Faleh A KSA 25 * MENDES Antonio TLS 26 * FERREIRA Guterres Agapito TLS 27 * BASTOLA Abhishek NEP 28 * KHADKA Pradip NEP 29 * KHAN Aqeel PAK 30 * NAIF Rashed QAT 31 * ALHARRASI Mubarak QAT 32 * BAATAR Oyunbat MGL	22	1482	WONG Hong Kit	HKG	
25 * MENDES Antonio TLS 26 * FERREIRA Guterres Agapito TLS 27 * BASTOLA Abhishek NEP 28 * KHADKA Pradip NEP 29 * KHAN Aqeel PAK 30 * NAIF Rashed QAT 31 * ALHARRASI Mubarak QAT 32 * BAATAR Oyunbat MGL	23	1958	QABAZARD Essa	KUW	
26 * FERREIRA Guterres Agapito TLS 27 * BASTOLA Abhishek NEP 28 * KHADKA Pradip NEP 29 * KHAN Aqeel PAK 30 * NAIF Rashed QAT 31 * ALHARRASI Mubarak QAT 32 * BAATAR Oyunbat MGL	24	2026	ALHOGBANI Ammar Faleh A	KSA	
27 * BASTOLA Abhishek NEP 28 * KHADKA Pradip NEP 29 * KHAN Aqeel PAK 30 * NAIF Rashed QAT 31 * ALHARRASI Mubarak QAT 32 * BAATAR Oyunbat MGL	25	*	MENDES Antonio	TLS	
28 * KHADKA Pradip NEP 29 * KHAN Aqeel PAK 30 * NAIF Rashed QAT 31 * ALHARRASI Mubarak QAT 32 * BAATAR Oyunbat MGL	26	*	FERREIRA Guterres Agapito	TLS	
29 * KHAN Aqeel PAK 30 * NAIF Rashed QAT 31 * ALHARRASI Mubarak QAT 32 * BAATAR Oyunbat MGL	27	*	BASTOLA Abhishek	NEP	
30 * NAIF Rashed QAT 31 * ALHARRASI Mubarak QAT 32 * BAATAR Oyunbat MGL	28	*	KHADKA Pradip	NEP	
31 * ALHARRASI Mubarak QAT 32 * BAATAR Oyunbat MGL	29	*	KHAN Aqeel	PAK	
32 * BAATAR Oyunbat MGL	30	*	NAIF Rashed	QAT	
	31	*	ALHARRASI Mubarak	QAT	
33 * LEUNG Ho Tin Marco MAC	32	*	BAATAR Oyunbat	MGL	
	33	*	LEUNG Ho Tin Marco	MAC	

Legend:

* Without Ranking

Timing and Results provided by Bornan

Report Created SAT 23 SEP 2023 15:57





HOC Tennis Centre 杭州奥体中心网球中心









Entry List by Event 参赛名单(按项目排序)

As of SAT 23 SEP 2023

Event Order	Ranking 18 SEP 2023 Name	NOC Code	Seed
34	* TANG Kyle Lok Yin	MAC	
35	* MUNKHBAATAR Badrakh	MGL	
36	* ALQAHTANI Bader	KUW	
37	* MUKHIDINOV Firuz	TJK	
38	* ISROILOV Sunatullo	TJK	

Legend:

* Without Ranking

Timing and Results provided by Bornan













Draw

对阵表

As of SAT 30 SEP 2023



Note:

Ranking as of 18 SEP 2023

Legend RET

TENMSINGLES-

wo Walkover Retired

Timing and Results provided by Bornan Report Created SAT 30 SEP 2023 13:56

(-) Alibaba Cloud

Page 1/1







杭州奥体中心网球中心

SAT 30 SEP 2023







Match Statistics

技术统计

W	ZHANG Zhizhen(1)	CHN	6	7
	WATANUKI Yosuke(2)	JPN	4	6(7)
	•	Match duration: 1h54min	46min	1h7min

HOC Tennis Centre CC

	ZHANG Z	hizhen			WATANU	KI Yosuke
Set 1	Set 2	Set 3 Total		Set 1	Set 2	Set 3 Total
4	2	6	Total Aces	3	4	7
4	1	5	Double Faults	0	0	0
28/45 (62%)	30/46 (65%)	58/91 (64%)	1st Serve	14/26 (54%)	25/43 (58%)	39/69 (57%)
18/28 (64%)	24/30 (80%)	42/58 (72%)	Points Won on 1st Serve	10/14 (71%)	20/25 (80%)	30/39 (77%)
13/17 (77%)	15/16 (94%)	28/33 (85%)	2nd Serve	12/12 (100%)	18/18 (100%)	30/30 (100%)
6/13 (46%)	9/15 (60%)	15/28 (54%)	Points Won on 2nd Serve	3/12 (25%)	9/18 (50%)	12/30 (40%)
24/45 (53%)	33/46 (72%)	57/91 (63%)	Total Serve Points Won	13/26 (50%)	29/43 (67%)	42/69 (61%)
4/14 (29%)	5/25 (20%)	9/39 (23%)	Receiving 1st Points Won	10/28 (36%)	6/30 (20%)	16/58 (28%)
9/12 (75%)	9/18 (50%)	18/30 (60%)	Receiving 2nd Points Won	7/13 (54%)	6/15 (40%)	13/28 (46%)
13/26 (50%)	14/43 (33%)	27/69 (39%)	Receiving Points Won	21/45 (47%)	13/46 (28%)	34/91 (37%)
3/5 (60%)	4/4 (100%)	7/9 (78%)	Break Points Saved	2/5 (40%)	4/4 (100%)	6/9 (67%)
3/5 (60%)	0/4 (0%)	3/9 (33%)	Break Points Converted	2/5 (40%)	0/4 (0%)	2/9 (22%)
37/71 (52%)	47/89 (53%)	84/160 (53%)	Total Points Won	34/71 (48%)	42/89 (47%)	76/160 (48%)

Set 1	ZHANG Zhizhen	*0	0	*1	1	*1	2	*3	4	*5	6
Set 1	WATANUKI Yosuke	1	*2		*3	4	*4	4	*4	4	*4

Set 2	ZHANG Zhizhen	*1	1	*2	2	*3	3	*4	4	*5	5	*6	6	
Set 2	WATANUKI Yosuke	0	*1	1	*2	2	*3	3	*4	4	*5	5	*6	6(7)

Legend:

W Winner * Server

Timing and Results provided by Bornan





TENMSINGLES-----FNL-000100--_73A 1





杭州奥体中心网球中心

THU 28 SEP 2023







Match Statistics

技术统计

W	ZHANG Zhizhen(1)	CHN	6	6
	SULTANOV Khumoyun(13)	UZB	4	1
		Match duration: 1h9min	40min	29min

HOC Tennis Centre CC

	ZHANG Z	Zhizhen			SULTANOV	Khumoyun
Set 1	Set 2	Set 3 Total		Set 1	Set 2	Set 3 Total
4	0	4	Total Aces	1	1	2
1	0	1	Double Faults	0	1	1
20/23 (87%)	13/14 (93%)	33/37 (89%)	1st Serve	18/30 (60%)	21/29 (72%)	39/59 (66%)
19/20 (95%)	11/13 (85%)	30/33 (91%)	Points Won on 1st Serve	12/18 (67%)	9/21 (43%)	21/39 (54%)
2/3 (67%)	1/1 (100%)	3/4 (75%)	2nd Serve	12/12 (100%)	7/8 (88%)	19/20 (95%)
1/2 (50%)	1/1 (100%)	2/3 (67%)	Points Won on 2nd Serve	7/12 (58%)	3/7 (43%)	10/19 (53%)
20/23 (87%)	12/14 (86%)	32/37 (87%)	Total Serve Points Won	19/30 (63%)	12/29 (41%)	31/59 (53%)
6/18 (33%)	12/21 (57%)	18/39 (46%)	Receiving 1st Points Won	1/20 (5%)	2/13 (15%)	3/33 (9%)
5/12 (42%)	4/7 (57%)	9/19 (47%)	Receiving 2nd Points Won	1/2 (50%)	0/1 (0%)	1/3 (33%)
11/30 (37%)	17/29 (59%)	28/59 (48%)	Receiving Points Won	3/23 (13%)	2/14 (14%)	5/37 (14%)
0/0 (0)	0/0 (0)	0/0 (0)	Break Points Saved	2/3 (67%)	2/5 (40%)	4/8 (50%)
1/3 (33%)	3/5 (60%)	4/8 (50%)	Break Points Converted	0/0 (0)	0/0 (0)	0/0 (0)
31/53 (59%)	29/43 (67%)	60/96 (63%)	Total Points Won	22/53 (42%)	14/43 (33%)	36/96 (38%)

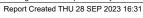
Set 1	ZHANG Zhizhen	0	*1	1	*2	*3	3	*4	5	*6
Set 1	SULTANOV Khumoyun	*1	1	*2	2		*4	4	*4	4

Set 2	ZHANG Zhizhen	1	*2	3	*4	4	*5	6
3et 2	SULTANOV Khumoyun	*0	0	*0	0	*1	1	*1

Legend:

W Winner * Server

Timing and Results provided by Bornan









TENMSINGLES-----SFNL000100--_73A 1



杭州奥体中心网球中心

THU 28 SEP 2023







Match Statistics

技术统计

	HONG Seongchan(8)	KOR	2	1
w	WATANUKI Yosuke(2)	JPN	6	6
	•	Match duration: 1h22min	38min	43min

HOC Tennis Centre CC

	HONG Sec	ongchan			WATANU	KI Yosuke
Set 1	Set 2	Set 3 Total		Set 1	Set 2	Set 3 Total
0	0	0	Total Aces	2	2	4
0	3	3	Double Faults	0	0	0
13/23 (57%)	27/41 (66%)	40/64 (63%)	1st Serve	13/24 (54%)	11/14 (79%)	24/38 (63%)
6/13 (46%)	13/27 (48%)	19/40 (48%)	Points Won on 1st Serve	10/13 (77%)	10/11 (91%)	20/24 (83%)
10/10 (100%)	11/14 (79%)	21/24 (88%)	2nd Serve	11/11 (100%)	3/3 (100%)	14/14 (100%)
5/10 (50%)	5/11 (46%)	10/21 (48%)	Points Won on 2nd Serve	7/11 (64%)	2/3 (67%)	9/14 (64%)
11/23 (48%)	18/41 (44%)	29/64 (45%)	Total Serve Points Won	17/24 (71%)	12/14 (86%)	29/38 (76%)
3/13 (23%)	1/11 (9%)	4/24 (17%)	Receiving 1st Points Won	7/13 (54%)	14/27 (52%)	21/40 (53%)
4/11 (36%)	1/3 (33%)	5/14 (36%)	Receiving 2nd Points Won	5/10 (50%)	6/11 (55%)	11/21 (52%)
7/24 (29%)	2/14 (14%)	9/38 (24%)	Receiving Points Won	12/23 (52%)	23/41 (56%)	35/64 (55%)
0/2 (0%)	9/12 (75%)	9/14 (64%)	Break Points Saved	1/1 (100%)	0/0 (0)	1/1 (100%)
0/1 (0%)	0/0 (0)	0/1 (0%)	Break Points Converted	2/2 (100%)	3/12 (25%)	5/14 (36%)
18/47 (38%)	20/55 (36%)	38/102 (37%)	Total Points Won	29/47 (62%)	35/55 (64%)	64/102 (63%)


	Cat 1	HONG Seongchan	*0	0	*1	1	*1	1	*2	2
Set i	Set 1	WATANUKI Yosuke	1	*2		*3	4	*5	5	*6

Set 2	HONG Seongchan	*0	0	*0	0	*1	1	*1
Set 2	WATANUKI Yosuke	1	*2	3	*4	4	*5	6

Legend:

W Winner * Server

Timing and Results provided by Bornan









TENMSINGLES-----SFNL000200--_73A 1



杭州奥体中心网球中心







WED 27 SEP 2023

Match Statistics 技术统计

W	ZHANG Zhizhen(1)	CHN	6(3)	6	6
	NAGAL Sumit(5)	IND	7	1	2
		Match duration: 2h16min	1h3min	37min	35min

HOC Tennis Centre CC

	ZHANG	Zhizhen				NAGAL	. Sumit	
Set 1	Set 2	Set 3	Total		Set 1	Set 2	Set 3	Total
3	0	6	9	Total Aces	1	0	0	1
2	0	1	3	Double Faults	0	0	0	o
29/48 (60%)	12/24 (50%)	13/21 (62%)	54/93 (58%)	1st Serve	21/33 (64%)	14/22 (64%)	14/23 (61%)	49/78 (63%)
20/29 (69%)	8/12 (67%)	11/13 (85%)	39/54 (72%)	Points Won on 1st Serve	16/21 (76%)	7/14 (50%)	10/14 (71%)	33/49 (67%)
17/19 (90%)	12/12 (100%)	7/8 (88%)	36/39 (92%)	2nd Serve	12/12 (100%)	8/8 (100%)	9/9 (100%)	29/29 (100%)
8/17 (47%)	6/12 (50%)	5/7 (71%)	19/36 (53%)	Points Won on 2nd Serve	10/12 (83%)	1/8 (13%)	2/9 (22%)	13/29 (45%)
28/48 (58%)	14/24 (58%)	16/21 (76%)	58/93 (62%)	Total Serve Points Won	26/33 (79%)	8/22 (36%)	12/23 (52%)	46/78 (59%)
5/21 (24%)	7/14 (50%)	4/14 (29%)	16/49 (33%)	Receiving 1st Points Won	9/29 (31%)	4/12 (33%)	2/13 (15%)	15/54 (28%)
2/12 (17%)	7/8 (88%)	7/9 (78%)	16/29 (55%)	Receiving 2nd Points Won	9/17 (53%)	6/12 (50%)	2/7 (29%)	17/36 (47%)
7/33 (21%)	14/22 (64%)	11/23 (48%)	32/78 (41%)	Receiving Points Won	20/48 (42%)	10/24 (42%)	5/21 (24%)	35/93 (38%)
1/2 (50%)	3/4 (75%)	0/0 (0)	4/6 (67%)	Break Points Saved	1/2 (50%)	3/6 (50%)	2/4 (50%)	6/12 (50%)
1/2 (50%)	3/6 (50%)	2/4 (50%)	6/12 (50%)	Break Points Converted	1/2 (50%)	1/4 (25%)	0/0 (0)	2/6 (33%)
35/81 (43%)	28/46 (61%)	27/44 (61%)	90/171 (53%)	Total Points Won	46/81 (57%)	18/46 (39%)	17/44 (39%)	81/171 (47%)

Sat 4	ZHANG Zhizhen	1	*2	2	*3	3	*4	4	*4	4	*5	5	*6	6(3)
Set 1	NAGAL Sumit	*0	0	*1	1	*2	2	*3	4	*5	5	*6	6	7
Set 2	ZHANG Zhizhen	*1	2	*2	3	*4	5	*6						
Set 2	NAGAL Sumit	0	*0	1	*1	1	*1	1						
S-4-2	ZHANG Zhizhen	1	*2	2	*3	3	*4	5	*6					
Set 3	NAGAL Sumit	*0	0	*1	1	*2	2	*2	2					

Legend:

W Winner * Server

Timing and Results provided by Bornan







杭州奥体中心网球中心

WED 27 SEP 2023







Match Statistics

技术统计

W	SULTANOV Khumoyun(13)	UZB	4	7	6
	TSENG Chun-hsin(11)	TPE	6	6(4)	1
	,	Match duration: 2h36min	53min	1h5min	36min

HOC Tennis Centre C1

	SULTANOV	Khumoyun				TSENG C	hun-hsin	
Set 1	Set 2	Set 3	Total		Set 1	Set 2	Set 3	Total
0	2	2	4	Total Aces	2	1	1	4
1	0	0	1	Double Faults	2	2	2	6
33/39 (85%)	34/43 (79%)	10/16 (63%)	77/98 (79%)	1st Serve	15/26 (58%)	29/42 (69%)	8/18 (44%)	52/86 (61%)
19/33 (58%)	19/34 (56%)	9/10 (90%)	47/77 (61%)	Points Won on 1st Serve	13/15 (87%)	20/29 (69%)	3/8 (38%)	36/52 (69%)
5/6 (83%)	9/9 (100%)	6/6 (100%)	20/21 (95%)	2nd Serve	9/11 (82%)	11/13 (85%)	8/10 (80%)	28/34 (82%)
3/5 (60%)	5/9 (56%)	4/6 (67%)	12/20 (60%)	Points Won on 2nd Serve	7/9 (78%)	2/11 (18%)	1/8 (13%)	10/28 (36%)
22/39 (56%)	24/43 (56%)	13/16 (81%)	59/98 (60%)	Total Serve Points Won	20/26 (77%)	22/42 (52%)	4/18 (22%)	46/86 (54%)
2/15 (13%)	9/29 (31%)	5/8 (63%)	16/52 (31%)	Receiving 1st Points Won	14/33 (42%)	15/34 (44%)	1/10 (10%)	30/77 (39%)
2/9 (22%)	9/11 (82%)	7/8 (88%)	18/28 (64%)	Receiving 2nd Points Won	2/5 (40%)	4/9 (44%)	2/6 (33%)	8/20 (40%)
6/26 (23%)	20/42 (48%)	14/18 (78%)	40/86 (47%)	Receiving Points Won	17/39 (44%)	19/43 (44%)	3/16 (19%)	39/98 (40%)
3/4 (75%)	4/6 (67%)	2/2 (100%)	9/12 (75%)	Break Points Saved	0/0 (0)	3/5 (60%)	0/3 (0%)	3/8 (38%)
0/0 (0)	2/5 (40%)	3/3 (100%)	5/8 (63%)	Break Points Converted	1/4 (25%)	2/6 (33%)	0/2 (0%)	3/12 (25%)
28/65 (43%)	44/85 (52%)	27/34 (79%)	99/184 (54%)	Total Points Won	37/65 (57%)	41/85 (48%)	7/34 (21%)	85/184 (46%)

Sat 1	SULTANOV Khumoyun	*1	1	*2	2	*3	3	*4	4	*4	4		
Set 1	TSENG Chun-hsin	0	*1	1	*2	2	*3	3	*4	5	*6		
Set 2	SULTANOV Khumoyun	*0	1	*2	2	*3	3	*4	5	*5	5	*6	6 7
Set 2	TSENG Chun-hsin	1	*1	1	*2	2	*3	3	*3	4	*5	5	*6 6(4)
Set 2	SULTANOV Khumoyun	0	*1	2	*3	4	*5	6					
Set 3	TSENG Chun-hsin	*1	1	*1	1	*1	1	*1					
	Set 1 Set 2 Set 3	Set 2 Set 2 SULTANOV Khumoyun TSENG Chun-hsin Set 3 SULTANOV Khumoyun	TSENG Chun-hsin	TSENG Chun-hsin	TSENG Chun-hsin	Set 1 TSENG Chun-hsin 0 *1 1 *2 Set 2 SULTANOV Khumoyun *0 1 *2 2 TSENG Chun-hsin 1 *1 1 *2 Set 3 SULTANOV Khumoyun 0 *1 2 *3	Set 1 TSENG Chun-hsin 0 *1 1 *2 2 Set 2 SULTANOV Khumoyun *0 1 *2 2 *3 TSENG Chun-hsin 1 *1 1 *2 2 Set 3 SULTANOV Khumoyun 0 *1 2 *3 4	Set 1 TSENG Chun-hsin 0 *1 1 *2 2 *3 Set 2 SULTANOV Khumoyun *0 1 *2 2 *3 3 TSENG Chun-hsin 1 *1 1 *2 2 *3 Set 3 SULTANOV Khumoyun 0 *1 2 *3 4 *5	Set 1 TSENG Chun-hsin 0 *1 1 *2 2 *3 3 Set 2 SULTANOV Khumoyun *0 1 *2 2 *3 3 *4 TSENG Chun-hsin 1 *1 1 *2 2 *3 3 Set 3 SULTANOV Khumoyun 0 *1 2 *3 4 *5 6	Set 1 TSENG Chun-hsin 0 *1 1 *2 2 *3 3 *4 Set 2 SULTANOV Khumoyun *0 1 *2 2 *3 3 *4 5 TSENG Chun-hsin 1 *1 1 *2 2 *3 3 *3 Set 3 SULTANOV Khumoyun 0 *1 2 *3 4 *5 6	Set 1 TSENG Chun-hsin 0 *1 1 *2 2 *3 3 *4 5 Set 2 SULTANOV Khumoyun *0 1 *2 2 *3 3 *4 5 *5 TSENG Chun-hsin 1 *1 1 *2 2 *3 3 *4 5 *5 Set 3 SULTANOV Khumoyun 0 *1 2 *3 4 *5 6	Set 1 TSENG Chun-hsin 0 *1 1 *2 2 *3 3 *4 5 *6 Set 2 SULTANOV Khumoyun *0 1 *2 2 *3 3 *4 5 *5 5 TSENG Chun-hsin 1 *1 1 *2 2 *3 3 *3 4 *5 Set 3 SULTANOV Khumoyun 0 *1 2 *3 4 *5 6	Set 1 TSENG Chun-hsin 0 *1 1 *2 2 *3 3 *4 5 *6 Set 2 SULTANOV Khumoyun *0 1 *2 2 *3 3 *4 5 *5 5 *6 TSENG Chun-hsin 1 *1 1 *2 2 *3 3 *3 4 *5 5

Legend:

W Winner Server

Timing and Results provided by Bornan





TENMSINGLES-----QFNL000200--_73A 1



杭州奥体中心网球中心

WED 27 SEP 2023







Match Statistics

技术统计

	W	HONG Seongchan(8)	KOR	4	6	6
		WONG Chak Lam Coleman(14)	HKG	6	4	3
I		•	Match duration: 2h25min	48min	41min	55min

HOC Tennis Centre C2

	HONG Se	ongchan				WONG Chak I	Lam Coleman	
Set 1	Set 2	Set 3	Total		Set 1	Set 2	Set 3	Total
1	4	5	10	Total Aces	2	6	3	11
0	0	0	0	Double Faults	0	1	3	4
13/23 (57%)	17/26 (65%)	17/22 (77%)	47/71 (66%)	1st Serve	25/38 (66%)	16/30 (53%)	18/39 (46%)	59/107 (55%)
8/13 (62%)	15/17 (88%)	12/17 (71%)	35/47 (75%)	Points Won on 1st Serve	15/25 (60%)	15/16 (94%)	13/18 (72%)	43/59 (73%)
10/10 (100%)	9/9 (100%)	5/5 (100%)	24/24 (100%)	2nd Serve	13/13 (100%)	13/14 (93%)	18/21 (86%)	44/48 (92%)
7/10 (70%)	4/9 (44%)	4/5 (80%)	15/24 (63%)	Points Won on 2nd Serve	7/13 (54%)	2/13 (15%)	9/18 (50%)	18/44 (41%)
15/23 (65%)	19/26 (73%)	16/22 (73%)	50/71 (70%)	Total Serve Points Won	22/38 (58%)	17/30 (57%)	22/39 (56%)	61/107 (57%)
10/25 (40%)	1/16 (6%)	5/18 (28%)	16/59 (27%)	Receiving 1st Points Won	5/13 (39%)	2/17 (12%)	5/17 (29%)	12/47 (26%)
6/13 (46%)	11/13 (85%)	9/18 (50%)	26/44 (59%)	Receiving 2nd Points Won	3/10 (30%)	5/9 (56%)	1/5 (20%)	9/24 (38%)
16/38 (42%)	13/30 (43%)	17/39 (44%)	46/107 (43%)	Receiving Points Won	8/23 (35%)	7/26 (27%)	6/22 (27%)	21/71 (30%)
0/2 (0%)	0/1 (0%)	0/0 (0)	0/3 (0%)	Break Points Saved	1/2 (50%)	4/6 (67%)	2/4 (50%)	7/12 (58%)
1/2 (50%)	2/6 (33%)	2/4 (50%)	5/12 (42%)	Break Points Converted	2/2 (100%)	1/1 (100%)	0/0 (0)	3/3 (100%)
31/61 (51%)	32/56 (57%)	33/61 (54%)	96/178 (54%)	Total Points Won	30/61 (49%)	24/56 (43%)	28/61 (46%)	82/178 (46%)

Set 1	HONG Seongchan	0	*1	2	*3	3	*3	3	*4	4	*4
Set i	WONG Chak Lam Coleman	*1	1	*1	1	*2	3	*4	4	*5	6
Set 2	HONG Seongchan		*0	0	*1	2	*3	4	*5	5	*6
Set 2	WONG Chak Lam Coleman		2	*3	3	*3	3	*3	3	*4	4
Set 3	HONG Seongchan	0	*1	1	*2	3	*4	4	*5	6	
Set 3	WONG Chak Lam Coleman		1	*2	2	*2	2	*3	3	*3	

Legend:

W Winner * Server

Timing and Results provided by Bornan





TENMSINGLES-----QFNL000300--_73A 1



杭州奥体中心网球中心

WED 27 SEP 2023







Match Statistics

技术统计

	YEVSEYEV Denis(9)	KAZ	1	1
W	WATANUKI Yosuke(2)	JPN	6	6
	•	Match duration: 1h7min	34min	32min

HOC Tennis Centre CC

	YEVSEYE	V Denis			WATANUR	(I Yosuke
Set 1	Set 2	Set 3 Total		Set 1	Set 2	Set 3 Total
0	0	0	Total Aces	1	2	3
1	1	2	Double Faults	1	5	6
18/28 (64%)	12/16 (75%)	30/44 (68%)	1st Serve	12/22 (55%)	15/31 (48%)	27/53 (51%)
8/18 (44%)	7/12 (58%)	15/30 (50%)	Points Won on 1st Serve	8/12 (67%)	14/15 (93%)	22/27 (82%)
9/10 (90%)	3/4 (75%)	12/14 (86%)	2nd Serve	9/10 (90%)	11/16 (69%)	20/26 (77%)
3/9 (33%)	0/3 (0%)	3/12 (25%)	Points Won on 2nd Serve	7/9 (78%)	7/11 (64%)	14/20 (70%)
11/28 (39%)	7/16 (44%)	18/44 (41%)	Total Serve Points Won	15/22 (68%)	21/31 (68%)	36/53 (68%)
4/12 (33%)	1/15 (7%)	5/27 (19%)	Receiving 1st Points Won	10/18 (56%)	5/12 (42%)	15/30 (50%)
2/9 (22%)	4/11 (36%)	6/20 (30%)	Receiving 2nd Points Won	6/9 (67%)	3/3 (100%)	9/12 (75%)
7/22 (32%)	10/31 (32%)	17/53 (32%)	Receiving Points Won	17/28 (61%)	9/16 (56%)	26/44 (59%)
1/4 (25%)	2/4 (50%)	3/8 (38%)	Break Points Saved	4/4 (100%)	1/1 (100%)	5/5 (100%)
0/4 (0%)	0/1 (0%)	0/5 (0%)	Break Points Converted	3/4 (75%)	2/4 (50%)	5/8 (63%)
18/50 (36%)	17/47 (36%)	35/97 (36%)	Total Points Won	32/50 (64%)	30/47 (64%)	62/97 (64%)

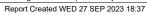
Set 1	YEVSEYEV Denis	*0	0	*1	1	*1	1	*1
Set i	WATANUKI Yosuke	1	*2	2	*3	4	*5	6
	YEVSEYEV Denis	١	*0	0	*0	0	*1	1
Set 2	TEVSETEV Dellis	- 0	0	Ü		Ů	- '	1

Legend	1:
--------	----

W Winner Server

WATANUKI Yosuke

Timing and Results provided by Bornan





TENMSINGLES------QFNL000400--_73A 1







杭州奥体中心网球中心

TUE 26 SEP 2023







Match Statistics

技术统计

W	ZHANG Zhizhen(1)	CHN	6	6
	FITRIADI Muhammad Rifqi(15)	INA	3	3
		Match duration: 1h20min	43min	36min

HOC Tennis Centre CC

	ZHANG 2	Zhizhen			FITRIADI M	uhammad R
Set 1	Set 2	Set 3 Total		Set 1	Set 2	Set 3 Total
3	2	5	Total Aces	1	3	4
0	0	0	Double Faults	1	0	1
15/26 (58%)	15/24 (63%)	30/50 (60%)	1st Serve	20/34 (59%)	12/21 (57%)	32/55 (58%)
8/15 (53%)	13/15 (87%)	21/30 (70%)	Points Won on 1st Serve	11/20 (55%)	10/12 (83%)	21/32 (66%)
11/11 (100%)	9/9 (100%)	20/20 (100%)	2nd Serve	13/14 (93%)	9/9 (100%)	22/23 (96%)
8/11 (73%)	7/9 (78%)	15/20 (75%)	Points Won on 2nd Serve	5/13 (39%)	4/9 (44%)	9/22 (41%)
16/26 (62%)	20/24 (83%)	36/50 (72%)	Total Serve Points Won	16/34 (47%)	14/21 (67%)	30/55 (55%)
9/20 (45%)	2/12 (17%)	11/32 (34%)	Receiving 1st Points Won	7/15 (47%)	2/15 (13%)	9/30 (30%)
8/13 (62%)	5/9 (56%)	13/22 (59%)	Receiving 2nd Points Won	3/11 (27%)	2/9 (22%)	5/20 (25%)
18/34 (53%)	7/21 (33%)	25/55 (46%)	Receiving Points Won	10/26 (39%)	4/24 (17%)	14/50 (28%)
0/1 (0%)	0/0 (0)	0/1 (0%)	Break Points Saved	0/3 (0%)	0/1 (0%)	0/4 (0%)
3/3 (100%)	1/1 (100%)	4/4 (100%)	Break Points Converted	1/1 (100%)	0/0 (0)	1/1 (100%)
34/60 (57%)	27/45 (60%)	61/105 (58%)	Total Points Won	26/60 (43%)	18/45 (40%)	44/105 (42%)

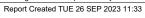
Set 1	ZHANG Zhizhen	0	*1	2	*2	2	*3	4	*5	
Set i	FITRIADI Muhammad R	*1	1	*1	2	*3	3		3	

Set 2	ZHANG Zhizhen	*1	1	*2	2	*3	3		5	*6
Set 2	FITRIADI Muhammad R	0	*1	1	*2	2	*3	3	*3	

Legend:

W Winner * Server

Timing and Results provided by Bornan









杭州奥体中心网球中心

TUE 26 SEP 2023







Match Statistics

技术统计

	ZHUKAYEV Beibit(10)	KAZ	6(9)	4
W	NAGAL Sumit(5)	IND	7	6
		Match duration: 2h7min	1h11min	55min

HOC Tennis Centre CC

	ZHUKAYE	EV Beibit			NAGAL	. Sumit
Set 1	Set 2	Set 3 Total		Set 1	Set 2	Set 3 Total
4	3	7	Total Aces	1	0	1
2	3	5	Double Faults	0	0	0
37/48 (77%)	18/27 (67%)	55/75 (73%)	1st Serve	35/40 (88%)	40/43 (93%)	75/83 (90%)
27/37 (73%)	11/18 (61%)	38/55 (69%)	Points Won on 1st Serve	28/35 (80%)	26/40 (65%)	54/75 (72%)
9/11 (82%)	6/9 (67%)	15/20 (75%)	2nd Serve	5/5 (100%)	3/3 (100%)	8/8 (100%)
6/9 (67%)	4/6 (67%)	10/15 (67%)	Points Won on 2nd Serve	4/5 (80%)	1/3 (33%)	5/8 (63%)
33/48 (69%)	15/27 (56%)	48/75 (64%)	Total Serve Points Won	32/40 (80%)	27/43 (63%)	59/83 (71%)
7/35 (20%)	14/40 (35%)	21/75 (28%)	Receiving 1st Points Won	10/37 (27%)	7/18 (39%)	17/55 (31%)
1/5 (20%)	2/3 (67%)	3/8 (38%)	Receiving 2nd Points Won	3/9 (33%)	2/6 (33%)	5/15 (33%)
8/40 (20%)	16/43 (37%)	24/83 (29%)	Receiving Points Won	15/48 (31%)	12/27 (44%)	27/75 (36%)
1/1 (100%)	2/4 (50%)	3/5 (60%)	Break Points Saved	0/0 (0)	5/6 (83%)	5/6 (83%)
0/0 (0)	1/6 (17%)	1/6 (17%)	Break Points Converted	0/1 (0%)	2/4 (50%)	2/5 (40%)
41/88 (47%)	31/70 (44%)	72/158 (46%)	Total Points Won	47/88 (53%)	39/70 (56%)	86/158 (54%)

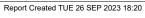
Set 1	ZHUKAYEV Beibit	*1	1	*2	2	*3	3	*4	4	*5	5	*6	6	6(9)
Set i	NAGAL Sumit	0	*1	1	*2	2	*3	3	*4	4	*5	5	*6	7

Set 2	ZHUKAYEV Beibit	0	*1	1	*1	1	*2	3	*4	4	*4
Set 2	NAGAL Sumit	*1	1	*2	3	*4	4	*4	4	*5	6

Legend:

W Winner * Server

Timing and Results provided by Bornan







Page 1/1



杭州奥体中心网球中心

TUE 26 SEP 2023







Match Statistics

技术统计

	SAMREJ Kasidit	THA	4	2
W	SULTANOV Khumoyun(13)	UZB	6	6
		Match duration: 1h47min	54min	53min

HOC Tennis Centre C4

	SAMREJ	Kasidit			SULTANOV	Khumoyun
Set 1	Set 2	Set 3 Total		Set 1	Set 2	Set 3 Total
2	0	2	Total Aces	1	1	2
0	4	4	Double Faults	0	1	1
22/34 (65%)	14/30 (47%)	36/64 (56%)	1st Serve	18/25 (72%)	14/28 (50%)	32/53 (60%)
15/22 (68%)	9/14 (64%)	24/36 (67%)	Points Won on 1st Serve	15/18 (83%)	10/14 (71%)	25/32 (78%)
12/12 (100%)	12/16 (75%)	24/28 (86%)	2nd Serve	7/7 (100%)	13/14 (93%)	20/21 (95%)
6/12 (50%)	3/12 (25%)	9/24 (38%)	Points Won on 2nd Serve	5/7 (71%)	7/13 (54%)	12/20 (60%)
21/34 (62%)	12/30 (40%)	33/64 (52%)	Total Serve Points Won	20/25 (80%)	17/28 (61%)	37/53 (70%)
3/18 (17%)	4/14 (29%)	7/32 (22%)	Receiving 1st Points Won	7/22 (32%)	5/14 (36%)	12/36 (33%)
2/7 (29%)	6/13 (46%)	8/20 (40%)	Receiving 2nd Points Won	6/12 (50%)	9/12 (75%)	15/24 (63%)
5/25 (20%)	11/28 (39%)	16/53 (30%)	Receiving Points Won	13/34 (38%)	18/30 (60%)	31/64 (48%)
1/2 (50%)	4/7 (57%)	5/9 (56%)	Break Points Saved	0/0 (0)	0/1 (0%)	0/1 (0%)
0/0 (0)	1/1 (100%)	1/1 (100%)	Break Points Converted	1/2 (50%)	3/7 (43%)	4/9 (44%)
26/59 (44%)	23/58 (40%)	49/117 (42%)	Total Points Won	33/59 (56%)	35/58 (60%)	68/117 (58%)

Set 1	SAMREJ Kasidit	*1	1	*1	1	*2	2	*3	3	*4	4
Set 1	SULTANOV Khumoyun	0	*1	2	*3		*4	4	*5	5	*6

Set 2	SAMREJ Kasidit	*1	2	*2	2	*2	2	*2	2
Set 2	SULTANOV Khumoyun	0	*0	1	*2		*4	5	*6

Legend:

W Winner * Server

Timing and Results provided by Bornan

Report Created TUE 26 SEP 2023 11:57



TENMSINGLES-----8FNL000300--_73A 1





杭州奥体中心网球中心

TUE 26 SEP 2023







Match Statistics

技术统计

W	TSENG Chun-hsin(11)	TPE	7	6
	MOCHIZUKI Shintaro(7)	JPN	6(4)	2
		Match duration: 1h50min	1h18min	31min

HOC Tennis Centre C2

	TSENG C	nun-hsin			MOCHIZUR	KI Shintaro
Set 1	Set 2	Set 3 Total		Set 1	Set 2	Set 3 Total
0	1	1	Total Aces	2	1	3
0	0	0	Double Faults	2	4	6
31/53 (59%)	16/21 (76%)	47/74 (64%)	1st Serve	21/41 (51%)	18/26 (69%)	39/67 (58%)
23/31 (74%)	14/16 (88%)	37/47 (79%)	Points Won on 1st Serve	15/21 (71%)	10/18 (56%)	25/39 (64%)
22/22 (100%)	5/5 (100%)	27/27 (100%)	2nd Serve	18/20 (90%)	4/8 (50%)	22/28 (79%)
10/22 (46%)	2/5 (40%)	12/27 (44%)	Points Won on 2nd Serve	11/18 (61%)	2/4 (50%)	13/22 (59%)
33/53 (62%)	16/21 (76%)	49/74 (66%)	Total Serve Points Won	26/41 (63%)	12/26 (46%)	38/67 (57%)
6/21 (29%)	8/18 (44%)	14/39 (36%)	Receiving 1st Points Won	8/31 (26%)	2/16 (13%)	10/47 (21%)
7/18 (39%)	2/4 (50%)	9/22 (41%)	Receiving 2nd Points Won	12/22 (55%)	3/5 (60%)	15/27 (56%)
15/41 (37%)	14/26 (54%)	29/67 (43%)	Receiving Points Won	20/53 (38%)	5/21 (24%)	25/74 (34%)
5/6 (83%)	0/0 (0)	5/6 (83%)	Break Points Saved	0/1 (0%)	0/2 (0%)	0/3 (0%)
1/1 (100%)	2/2 (100%)	3/3 (100%)	Break Points Converted	1/6 (17%)	0/0 (0)	1/6 (17%)
48/94 (51%)	30/47 (64%)	78/141 (55%)	Total Points Won	46/94 (49%)	17/47 (36%)	63/141 (45%)

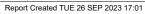
Set 1	TSENG Chun-hsin	*1	1	*2		2	*3	4	*5	5	*6	6	7
Jet 1	MOCHIZUKI Shintaro	0	*1	1	*2	*4	4	*4	4	*5	5	*6	6(4)

Set 2	TSENG Chun-hsin	1	*2	2	*3	3	*4	5	*6
Set 2	MOCHIZUKI Shintaro	*0	0	*1	1	*2	2	*2	

Legend:

W Winner * Server

Timing and Results provided by Bornan





TENMSINGLES-----8FNL000400--_73A 1





杭州奥体中心网球中心

TUE 26 SEP 2023







Match Statistics

技术统计

W	HONG Seongchan(8)	KOR	6	6
	LY Nam Hoang(12)	VIE	1	4
		Match duration: 1h38min	39min	59min

HOC Tennis Centre C5

	HONG Sec	ongchan			LY Nam	Hoang
Set 1	Set 2	Set 3 Total		Set 1	Set 2	Set 3 Total
2	6	8	Total Aces	2	0	2
0	0	0	Double Faults	0	0	0
12/22 (55%)	19/31 (61%)	31/53 (59%)	1st Serve	11/16 (69%)	28/40 (70%)	39/56 (70%)
11/12 (92%)	15/19 (79%)	26/31 (84%)	Points Won on 1st Serve	6/11 (55%)	13/28 (46%)	19/39 (49%)
10/10 (100%)	12/12 (100%)	22/22 (100%)	2nd Serve	5/5 (100%)	12/12 (100%)	17/17 (100%)
5/10 (50%)	5/12 (42%)	10/22 (46%)	Points Won on 2nd Serve	1/5 (20%)	8/12 (67%)	9/17 (53%)
16/22 (73%)	20/31 (65%)	36/53 (68%)	Total Serve Points Won	7/16 (44%)	21/40 (53%)	28/56 (50%)
5/11 (46%)	15/28 (54%)	20/39 (51%)	Receiving 1st Points Won	1/12 (8%)	4/19 (21%)	5/31 (16%)
4/5 (80%)	4/12 (33%)	8/17 (47%)	Receiving 2nd Points Won	5/10 (50%)	7/12 (58%)	12/22 (55%)
9/16 (56%)	19/40 (48%)	28/56 (50%)	Receiving Points Won	6/22 (27%)	11/31 (36%)	17/53 (32%)
0/0 (0)	3/4 (75%)	3/4 (75%)	Break Points Saved	2/4 (50%)	4/6 (67%)	6/10 (60%)
2/4 (50%)	2/6 (33%)	4/10 (40%)	Break Points Converted	0/0 (0)	1/4 (25%)	1/4 (25%)
25/38 (66%)	39/71 (55%)	64/109 (59%)	Total Points Won	13/38 (34%)	32/71 (45%)	45/109 (41%)

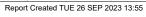
Set 1	HONG Seongchan	*1	2		4	*5	5	*6
Set i	LY Nam Hoang	0	*0	0	*0	0	*1	1

Set 2	HONG Seongchan	0	*0	1	*2	2	*3	3	*4	5	*6
361.2	LY Nam Hoang	*1	2	*2	2	*3		*4	4	*4	4

Legend:

W Winner * Server

Timing and Results provided by Bornan







TENMSINGLES-----8FNL000500--_73A 1

Page 1/1



杭州奥体中心网球中心

Tennis 网球 Men's Singles 男子单打 Round 3 第三轮





TUE 26 SEP 2023

Match Statistics

技术统计

	W	WONG Chak Lam Coleman(14)	HKG	6	3	7
		WU Yibing(3)	CHN	4	6	6(6)
Γ		•	Match duration: 2h48min	50min	44min	1h13min

HOC Tennis Centre CC

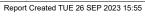
	WONG Chak I	₋am Coleman				WU Y	ibing	
Set 1	Set 2	Set 3	Total		Set 1	Set 2	Set 3	Total
1	5	8	14	Total Aces	1	0	1	2
3	1	1	5	Double Faults	2	1	0	3
11/28 (39%)	16/25 (64%)	23/38 (61%)	50/91 (55%)	1st Serve	20/34 (59%)	18/30 (60%)	40/57 (70%)	78/121 (65%)
8/11 (73%)	11/16 (69%)	18/23 (78%)	37/50 (74%)	Points Won on 1st Serve	14/20 (70%)	15/18 (83%)	27/40 (68%)	56/78 (72%)
14/17 (82%)	8/9 (89%)	14/15 (93%)	36/41 (88%)	2nd Serve	12/14 (86%)	11/12 (92%)	17/17 (100%)	40/43 (93%)
9/14 (64%)	2/8 (25%)	7/14 (50%)	18/36 (50%)	Points Won on 2nd Serve	6/12 (50%)	5/11 (46%)	7/17 (41%)	18/40 (45%)
17/28 (61%)	13/25 (52%)	25/38 (66%)	55/91 (60%)	Total Serve Points Won	20/34 (59%)	20/30 (67%)	34/57 (60%)	74/121 (61%)
6/20 (30%)	3/18 (17%)	13/40 (33%)	22/78 (28%)	Receiving 1st Points Won	3/11 (27%)	5/16 (31%)	5/23 (22%)	13/50 (26%)
6/12 (50%)	6/11 (55%)	10/17 (59%)	22/40 (55%)	Receiving 2nd Points Won	5/14 (36%)	6/8 (75%)	7/14 (50%)	18/36 (50%)
14/34 (41%)	10/30 (33%)	23/57 (40%)	47/121 (39%)	Receiving Points Won	11/28 (39%)	12/25 (48%)	13/38 (34%)	36/91 (40%)
3/4 (75%)	1/3 (33%)	0/1 (0%)	4/8 (50%)	Break Points Saved	1/3 (33%)	3/4 (75%)	5/6 (83%)	9/13 (69%)
2/3 (67%)	1/4 (25%)	1/6 (17%)	4/13 (31%)	Break Points Converted	1/4 (25%)	2/3 (67%)	1/1 (100%)	4/8 (50%)
31/62 (50%)	23/55 (42%)	48/95 (51%)	102/212 (48%)	Total Points Won	31/62 (50%)	32/55 (58%)	47/95 (50%)	110/212 (52%)

Cat 4	WONG Chak Lam Coleman	1	*1	1	*2	2	*3	3	*4	5	*6			
Set 1	WU Yibing	*0	1	*2	2	*3	3	*4	4	*4	4			
		-			-	-	-	-	-					
Set 2	WONG Chak Lam Coleman	0	*1	2	*2	2	*2	2	*3	3				
Set 2	WU Yibing	*1	1	*1	2	*3	4	*5	5	*6				
Set 3	WONG Chak Lam Coleman	*0	0	*1	2	*3	3	*4	4	*5	5	*6	6	7
Set 3	WU Yibing	1	*2	2	*2	2	*3	3	*4	4	*5	5	*6	6(6)

Legend:

W Winner Server

Timing and Results provided by Bornan









TENMSINGLES-----8FNL000600--_73A 1



杭州奥体中心网球中心

TUE 26 SEP 2023







Match Statistics

技术统计

	WU Tung-lin(6)	TPE	6	3	4
W	YEVSEYEV Denis(9)	KAZ	2	6	6
	•	Match duration: 2h16min	38min	44min	53min

HOC Tennis Centre C2

	WU Tu	ng-lin				YEVSEY	EV Denis	
Set 1	Set 2	Set 3	Total		Set 1	Set 2	Set 3	Total
0	1	0	1	Total Aces	1	2	3	6
0	1	1	2	Double Faults	0	1	0	1
22/25 (88%)	21/28 (75%)	14/24 (58%)	57/77 (74%)	1st Serve	14/22 (64%)	19/30 (63%)	14/27 (52%)	47/79 (60%)
14/22 (64%)	8/21 (38%)	9/14 (64%)	31/57 (54%)	Points Won on 1st Serve	9/14 (64%)	12/19 (63%)	11/14 (79%)	32/47 (68%)
3/3 (100%)	6/7 (86%)	9/10 (90%)	18/20 (90%)	2nd Serve	8/8 (100%)	10/11 (91%)	13/13 (100%)	31/32 (97%)
3/3 (100%)	4/6 (67%)	6/9 (67%)	13/18 (72%)	Points Won on 2nd Serve	3/8 (38%)	6/10 (60%)	7/13 (54%)	16/31 (52%)
17/25 (68%)	12/28 (43%)	15/24 (63%)	44/77 (57%)	Total Serve Points Won	12/22 (55%)	18/30 (60%)	18/27 (67%)	48/79 (61%)
5/14 (36%)	7/19 (37%)	3/14 (21%)	15/47 (32%)	Receiving 1st Points Won	8/22 (36%)	13/21 (62%)	5/14 (36%)	26/57 (46%)
5/8 (63%)	4/10 (40%)	6/13 (46%)	15/31 (48%)	Receiving 2nd Points Won	0/3 (0%)	2/6 (33%)	3/9 (33%)	5/18 (28%)
10/22 (46%)	12/30 (40%)	9/27 (33%)	31/79 (39%)	Receiving Points Won	8/25 (32%)	16/28 (57%)	9/24 (38%)	33/77 (43%)
0/0 (0)	1/4 (25%)	0/2 (0%)	1/6 (17%)	Break Points Saved	2/4 (50%)	7/8 (88%)	0/1 (0%)	9/13 (69%)
2/4 (50%)	1/8 (13%)	1/1 (100%)	4/13 (31%)	Break Points Converted	0/0 (0)	3/4 (75%)	2/2 (100%)	5/6 (83%)
27/47 (57%)	24/58 (41%)	24/51 (47%)	75/156 (48%)	Total Points Won	20/47 (43%)	34/58 (59%)	27/51 (53%)	81/156 (52%)

Set 1	WU Tung-lin	*1	1	*2	2	*3	4	*5	6		
Set i	YEVSEYEV Denis	0	*1	1	*2	2	*2	2	*2		
Set 2	WU Tung-lin	*1	2	*2	2	*2	2	*3	3	*3	
Set 2	YEVSEYEV Denis	0	*0	1	*2	3	*4	4	*5	6	
			-								
Set 3	WU Tung-lin	0	*1	2	*3	3	*3	3	*4	4	*4
Set 3	YEVSEYEV Denis	*1	1	*1	1	*2	3	*4	4	*5	6

Legend:

W Winner Server

Timing and Results provided by Bornan Report Created TUE 26 SEP 2023 12:22









杭州奥体中心网球中心

TUE 26 SEP 2023







Match Statistics

技术统计

	RAMANATHAN Ramkumar(16)	IND	5	7	5
W	WATANUKI Yosuke(2)	JPN	7	6(3)	7
	•	Match duration: 2h40min	55min	51min	53min

HOC Tennis Centre C3

	RAMANATHA	N Ramkumar				WATANU	KI Yosuke	
Set 1	Set 2	Set 3	Total		Set 1	Set 2	Set 3	Total
2	6	2	10	Total Aces	6	7	3	16
2	0	2	4	Double Faults	1	3	2	6
30/43 (70%)	29/39 (74%)	26/41 (63%)	85/123 (69%)	1st Serve	12/29 (41%)	22/41 (54%)	22/31 (71%)	56/101 (55%)
18/30 (60%)	21/29 (72%)	17/26 (65%)	56/85 (66%)	Points Won on 1st Serve	11/12 (92%)	16/22 (73%)	17/22 (77%)	44/56 (79%)
11/13 (85%)	10/10 (100%)	13/15 (87%)	34/38 (90%)	2nd Serve	16/17 (94%)	16/19 (84%)	7/9 (78%)	39/45 (87%)
9/11 (82%)	8/10 (80%)	7/13 (54%)	24/34 (71%)	Points Won on 2nd Serve	13/16 (81%)	11/16 (69%)	5/7 (71%)	29/39 (74%)
27/43 (63%)	29/39 (74%)	24/41 (59%)	80/123 (65%)	Total Serve Points Won	24/29 (83%)	27/41 (66%)	22/31 (71%)	73/101 (72%)
1/12 (8%)	6/22 (27%)	5/22 (23%)	12/56 (21%)	Receiving 1st Points Won	12/30 (40%)	8/29 (28%)	9/26 (35%)	29/85 (34%)
3/16 (19%)	5/16 (31%)	2/7 (29%)	10/39 (26%)	Receiving 2nd Points Won	2/11 (18%)	2/10 (20%)	6/13 (46%)	10/34 (29%)
5/29 (17%)	14/41 (34%)	9/31 (29%)	28/101 (28%)	Receiving Points Won	16/43 (37%)	10/39 (26%)	17/41 (42%)	43/123 (35%)
2/3 (67%)	0/0 (0)	2/4 (50%)	4/7 (57%)	Break Points Saved	0/0 (0)	0/0 (0)	1/2 (50%)	1/2 (50%)
0/0 (0)	0/0 (0)	1/2 (50%)	1/2 (50%)	Break Points Converted	1/3 (33%)	0/0 (0)	2/4 (50%)	3/7 (43%)
32/72 (44%)	43/80 (54%)	33/72 (46%)	108/224 (48%)	Total Points Won	40/72 (56%)	37/80 (46%)	39/72 (54%)	116/224 (52%)

Set 1	RAMANATHAN Ramkumar	*1	1	*2	2	*3	3	*4	4	*5	5	*5	5	
Set i	WATANUKI Yosuke	0	*1	1	*2	2	*3	3	*4	4	*5	6	*7	
Set 2	RAMANATHAN Ramkumar	*1	1	*2	2	*3	3	*4	4	*5	5	*6	6	7
Set 2	WATANUKI Yosuke	0	*1	1	*2	2	*3	3	*4	4	*5	5	*6	6(3)
Set 2	RAMANATHAN Ramkumar	0	*0	0	*1	2	*3	3	*4	4	*5	5	*5	
Set 3	WATANUKI Yosuke	*1	2	*3	3	*3	3	*4	4	*5	5	*6	7	

Legend:

W Winner * Server

Timing and Results provided by Bornan







杭州奥体中心网球中心

MON 25 SEP 2023







Match Statistics

技术统计

W	ZHANG Zhizhen(1)	CHN	7	6
	ALHOGBANI Ammar Faleh A	KSA	5	2
	•	Match duration: 1h28min	55min	33min

HOC Tennis Centre CC

	ZHANG 2	Zhizhen			ALHOGBANI	l Ammar F A
Set 1	Set 2	Set 3 Total		Set 1	Set 2	Set 3 Total
0	2	2	Total Aces	1	0	1
0	0	0	Double Faults	3	1	4
18/30 (60%)	11/18 (61%)	29/48 (60%)	1st Serve	15/35 (43%)	11/23 (48%)	26/58 (45%)
14/18 (78%)	10/11 (91%)	24/29 (83%)	Points Won on 1st Serve	12/15 (80%)	4/11 (36%)	16/26 (62%)
12/12 (100%)	7/7 (100%)	19/19 (100%)	2nd Serve	17/20 (85%)	11/12 (92%)	28/32 (88%)
8/12 (67%)	6/7 (86%)	14/19 (74%)	Points Won on 2nd Serve	9/17 (53%)	7/11 (64%)	16/28 (57%)
22/30 (73%)	16/18 (89%)	38/48 (79%)	Total Serve Points Won	21/35 (60%)	11/23 (48%)	32/58 (55%)
3/15 (20%)	7/11 (64%)	10/26 (39%)	Receiving 1st Points Won	4/18 (22%)	1/11 (9%)	5/29 (17%)
8/17 (47%)	4/11 (36%)	12/28 (43%)	Receiving 2nd Points Won	4/12 (33%)	1/7 (14%)	5/19 (26%)
14/35 (40%)	12/23 (52%)	26/58 (45%)	Receiving Points Won	8/30 (27%)	2/18 (11%)	10/48 (21%)
0/1 (0%)	0/0 (0)	0/1 (0%)	Break Points Saved	1/3 (33%)	0/2 (0%)	1/5 (20%)
2/3 (67%)	2/2 (100%)	4/5 (80%)	Break Points Converted	1/1 (100%)	0/0 (0)	1/1 (100%)
36/65 (55%)	28/41 (68%)	64/106 (60%)	Total Points Won	29/65 (45%)	13/41 (32%)	42/106 (40%)

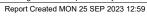
Set 1	ZHANG Zhizhen	0	*0	0	*1	2	*3	*4	4	*5	6	*7
	ALHOGBANI Ammar F A	*1	2	*3	3			4	*5	5	*5	5

Set 2	ZHANG Zhizhen	0	*1	1	*2	3	*4	5	*6
	ALHOGBANI Ammar F A	*1	1	*2	2	*2	2	*2	2

Legend:

W Winner * Server

Timing and Results provided by Bornan





TENMSINGLES-----R32-000100--_73A 1





杭州奥体中心网球中心

SUN 24 SEP 2023

Tennis 网球 Men's Singles 男子单打 Round 2

第二轮





Match Statistics

技术统计

	WONG Hong Kit	HKG	7	4	2
w	FITRIADI Muhammad Rifqi(15)	INA	5	6	6
		Match duration: 3h18min	1h29min	1h12min	36min

HOC Tennis Centre CC

	WONG H	long Kit				FITRIADI M	uhammad R	
Set 1	Set 2	Set 3	Total		Set 1	Set 2	Set 3	Total
1	0	0	1	Total Aces	0	1	0	1
0	0	0	0	Double Faults	2	4	0	6
41/52 (79%)	22/29 (76%)	16/24 (67%)	79/105 (75%)	1st Serve	30/52 (58%)	23/41 (56%)	22/26 (85%)	75/119 (63%)
23/41 (56%)	8/22 (36%)	8/16 (50%)	39/79 (49%)	Points Won on 1st Serve	17/30 (57%)	12/23 (52%)	17/22 (77%)	46/75 (61%)
11/11 (100%)	7/7 (100%)	8/8 (100%)	26/26 (100%)	2nd Serve	20/22 (91%)	14/18 (78%)	4/4 (100%)	38/44 (86%)
6/11 (55%)	1/7 (14%)	5/8 (63%)	12/26 (46%)	Points Won on 2nd Serve	9/20 (45%)	7/14 (50%)	1/4 (25%)	17/38 (45%)
29/52 (56%)	9/29 (31%)	13/24 (54%)	51/105 (49%)	Total Serve Points Won	26/52 (50%)	19/41 (46%)	18/26 (69%)	63/119 (53%)
13/30 (43%)	11/23 (48%)	5/22 (23%)	29/75 (39%)	Receiving 1st Points Won	18/41 (44%)	14/22 (64%)	8/16 (50%)	40/79 (51%)
11/20 (55%)	7/14 (50%)	3/4 (75%)	21/38 (55%)	Receiving 2nd Points Won	5/11 (46%)	6/7 (86%)	3/8 (38%)	14/26 (54%)
26/52 (50%)	22/41 (54%)	8/26 (31%)	56/119 (47%)	Receiving Points Won	23/52 (44%)	20/29 (69%)	11/24 (46%)	54/105 (51%)
3/5 (60%)	0/4 (0%)	4/6 (67%)	7/15 (47%)	Break Points Saved	3/6 (50%)	5/8 (63%)	1/1 (100%)	9/15 (60%)
3/6 (50%)	3/8 (38%)	0/1 (0%)	6/15 (40%)	Break Points Converted	2/5 (40%)	4/4 (100%)	2/6 (33%)	8/15 (53%)
55/104 (53%)	31/70 (44%)	21/50 (42%)	107/224 (48%)	Total Points Won	49/104 (47%)	39/70 (56%)	29/50 (58%)	117/224 (52%)

Set 1	WONG Hong Kit	1	*2	2	*3	3	*3	4	*5	5	*5	6	*7
Set i	FITRIADI Muhammad R	*0	0	*1	1	*2	3	*3	3	*4	5	*5	5
0-4.0	WONG Hong Kit	1	*1	1	*1	1	*2	3	*3	4	*4		
Set 2	FITRIADI Muhammad R		1	*2	3	*4	4	*4	5	*5	6		
	•												
0-40	WONG Hong Kit	0	*0	0	*1	1	*2	2	*2				
Set 3	FITRIADI Muhammad R		2	*3	3	*/1	1	*5	6				

Legend:

W Winner Server

Timing and Results provided by Bornan







TENMSINGLES-----R32-000200--_73A 1



杭州奥体中心网球中心

SUN 24 SEP 2023







Match Statistics

技术统计

W	ZHUKAYEV Beibit(10)	KAZ	3
	MUKHIDINOV Firuz	TJK	0
	•	Match duration: 10min	10min


RET

HOC Tennis Centre C8

	ZHUKAYEV I	Beibit				MUKHIDINO\	/ Firuz	
Set 1	Set 2	Set 3	Total		Set 1	Set 2	Set 3	Total
0	,	,	0	Total Aces	0	,	,	0
0			0	Double Faults	0			o
3/5 (60%)			3/5 (60%)	1st Serve	5/12 (42%)			5/12 (42%)
2/3 (67%)			2/3 (67%)	Points Won on 1st Serve	1/5 (20%)			1/5 (20%)
2/2 (100%)			2/2 (100%)	2nd Serve	7/7 (100%)			7/7 (100%)
2/2 (100%)			2/2 (100%)	Points Won on 2nd Serve	2/7 (29%)			2/7 (29%)
4/5 (80%)			4/5 (80%)	Total Serve Points Won	3/12 (25%)			3/12 (25%)
4/5 (80%)			4/5 (80%)	Receiving 1st Points Won	1/3 (33%)			1/3 (33%)
5/7 (71%)			5/7 (71%)	Receiving 2nd Points Won	0/2 (0%)			0/2 (0%)
9/12 (75%)			9/12 (75%)	Receiving Points Won	1/5 (20%)			1/5 (20%)
0/0 (0)			0/0 (0)	Break Points Saved	0/2 (0%)			0/2 (0%)
2/2 (100%)			2/2 (100%)	Break Points Converted	0/0 (0)			0/0 (0)
13/17 (77%)		1	I3/17 (77%)	Total Points Won	4/17 (24%)			4/17 (24%)

Sot 1	ZHUKAYEV Beibit	1	*2	3
Set i	MUKHIDINOV Firuz	*0	0	*0

Lene	ad:				
Lege	iu.				
RET	Retired	w	Winner	*	Server
	rtotirou	•••	***************************************		501761









杭州奥体中心网球中心

SUN 24 SEP 2023







Match Statistics

技术统计

	LEUNG Ho Tin Marco	MAC	0	0
w	NAGAL Sumit(5)	IND	6	6
	•	Match duration: 45min	23min	22min

HOC Tennis Centre C7

	LEUNG Ho 1	Fin Marco			NAGAL	Sumit
Set 1	Set 2	Set 3 Total		Set 1	Set 2	Set 3 Total
0	0	0	Total Aces	0	0	0
0	0	0	Double Faults	0	0	0
10/13 (77%)	8/12 (67%)	18/25 (72%)	1st Serve	16/17 (94%)	17/21 (81%)	33/38 (87%)
1/10 (10%)	0/8 (0%)	1/18 (6%)	Points Won on 1st Serve	11/16 (69%)	11/17 (65%)	22/33 (67%)
3/3 (100%)	4/4 (100%)	7/7 (100%)	2nd Serve	1/1 (100%)	4/4 (100%)	5/5 (100%)
0/3 (0%)	0/4 (0%)	0/7 (0%)	Points Won on 2nd Serve	1/1 (100%)	3/4 (75%)	4/5 (80%)
1/13 (8%)	0/12 (0%)	1/25 (4%)	Total Serve Points Won	12/17 (71%)	14/21 (67%)	26/38 (68%)
5/16 (31%)	6/17 (35%)	11/33 (33%)	Receiving 1st Points Won	9/10 (90%)	8/8 (100%)	17/18 (94%)
0/1 (0%)	1/4 (25%)	1/5 (20%)	Receiving 2nd Points Won	3/3 (100%)	4/4 (100%)	7/7 (100%)
5/17 (29%)	7/21 (33%)	12/38 (32%)	Receiving Points Won	12/13 (92%)	12/12 (100%)	24/25 (96%)
0/3 (0%)	0/3 (0%)	0/6 (0%)	Break Points Saved	0/0 (0)	2/2 (100%)	2/2 (100%)
0/0 (0)	0/2 (0%)	0/2 (0%)	Break Points Converted	3/3 (100%)	3/3 (100%)	6/6 (100%)
6/30 (20%)	7/33 (21%)	13/63 (21%)	Total Points Won	24/30 (80%)	26/33 (79%)	50/63 (79%)


Set 1	LEUNG Ho Tin Marco	0	*0	0	*0	0	*0
Set 1	NAGAL Sumit	*1	2		4	*5	6

Set 2	LEUNG Ho Tin Marco	0	*0	0	*0	0	*0
	NAGAL Sumit	*1	2	*3	4	*5	6

Legend:

W Winner * Server

Timing and Results provided by Bornan







TENMSINGLES-----R32-000400--_73A 1





杭州奥体中心网球中心

MON 25 SEP 2023







Match Statistics

技术统计

	KWON Soonwoo(4)	KOR	3	7	4
w	SAMREJ Kasidit	THA	6	5	6
	•	Match duration: 2h42min	50min	1h0min	51min

HOC Tennis Centre C2

	KWON S	oonwoo				SAMRE	J Kasidit	
Set 1	Set 2	Set 3	Total		Set 1	Set 2	Set 3	Total
3	4	4	11	Total Aces	6	7	2	15
0	2	3	5	Double Faults	2	4	2	8
13/20 (65%)	19/33 (58%)	17/30 (57%)	49/83 (59%)	1st Serve	25/40 (63%)	22/34 (65%)	19/29 (66%)	66/103 (64%)
9/13 (69%)	15/19 (79%)	10/17 (59%)	34/49 (69%)	Points Won on 1st Serve	19/25 (76%)	18/22 (82%)	13/19 (68%)	50/66 (76%)
7/7 (100%)	12/14 (86%)	10/13 (77%)	29/34 (85%)	2nd Serve	13/15 (87%)	8/12 (67%)	8/10 (80%)	29/37 (78%)
4/7 (57%)	8/12 (67%)	5/10 (50%)	17/29 (59%)	Points Won on 2nd Serve	8/13 (62%)	4/8 (50%)	3/8 (38%)	15/29 (52%)
13/20 (65%)	23/33 (70%)	15/30 (50%)	51/83 (61%)	Total Serve Points Won	27/40 (68%)	22/34 (65%)	16/29 (55%)	65/103 (63%)
6/25 (24%)	4/22 (18%)	6/19 (32%)	16/66 (24%)	Receiving 1st Points Won	4/13 (31%)	4/19 (21%)	7/17 (41%)	15/49 (31%)
5/13 (39%)	4/8 (50%)	5/8 (63%)	14/29 (48%)	Receiving 2nd Points Won	3/7 (43%)	4/12 (33%)	5/10 (50%)	12/29 (41%)
13/40 (33%)	12/34 (35%)	13/29 (45%)	38/103 (37%)	Receiving Points Won	7/20 (35%)	10/33 (30%)	15/30 (50%)	32/83 (39%)
0/1 (0%)	0/1 (0%)	3/6 (50%)	3/8 (38%)	Break Points Saved	1/1 (100%)	2/4 (50%)	1/3 (33%)	4/8 (50%)
0/1 (0%)	2/4 (50%)	2/3 (67%)	4/8 (50%)	Break Points Converted	1/1 (100%)	1/1 (100%)	3/6 (50%)	5/8 (63%)
26/60 (43%)	35/67 (52%)	28/59 (48%)	89/186 (48%)	Total Points Won	34/60 (57%)	32/67 (48%)	31/59 (53%)	97/186 (52%)

Set 1	KWON Soonwoo	0	*1	1	*2	2	*3	3	*3	3			
Set i	SAMREJ Kasidit	*1	1	*2	2	*3	3	*4	5	*6			
Set 2	KWON Soonwoo	*0	0	*1	1	*2	2	*3	4	*5	5	*6	7
Set 2	SAMREJ Kasidit	1	*2	2	*3	3	*4	4	*4	4	*5	5	*5
			-		-	-	-			-			
S-4-2	KWON Soonwoo	*0	0	*0	0	*0	1	*2	3	*4	4		
Set 3	SAMREJ Kasidit	1	*2	3	*4	5	*5	5	*5	5	*6		

Legend:

W Winner Server

Timing and Results provided by Bornan









杭州奥体中心网球中心

SUN 24 SEP 2023







Match Statistics

技术统计

	KHAN Aqeel	PAK	0	1
W	SULTANOV Khumoyun(13)	UZB	6	6
		Match duration: 59min	23min	35min

HOC Tennis Centre C1

	KHAN	Aqeel			SULTANOV	Khumoyun
Set 1	Set 2	Set 3 Total		Set 1	Set 2	Set 3 Total
0	0	0	Total Aces	2	4	6
0	0	0	Double Faults	0	0	0
11/17 (65%)	10/18 (56%)	21/35 (60%)	1st Serve	10/15 (67%)	16/28 (57%)	26/43 (61%)
2/11 (18%)	1/10 (10%)	3/21 (14%)	Points Won on 1st Serve	10/10 (100%)	13/16 (81%)	23/26 (89%)
6/6 (100%)	8/8 (100%)	14/14 (100%)	2nd Serve	5/5 (100%)	12/12 (100%)	17/17 (100%)
3/6 (50%)	4/8 (50%)	7/14 (50%)	Points Won on 2nd Serve	2/5 (40%)	4/12 (33%)	6/17 (35%)
5/17 (29%)	5/18 (28%)	10/35 (29%)	Total Serve Points Won	12/15 (80%)	17/28 (61%)	29/43 (67%)
0/10 (0%)	3/16 (19%)	3/26 (12%)	Receiving 1st Points Won	9/11 (82%)	9/10 (90%)	18/21 (86%)
3/5 (60%)	8/12 (67%)	11/17 (65%)	Receiving 2nd Points Won	3/6 (50%)	4/8 (50%)	7/14 (50%)
3/15 (20%)	11/28 (39%)	14/43 (33%)	Receiving Points Won	12/17 (71%)	13/18 (72%)	25/35 (71%)
1/4 (25%)	0/3 (0%)	1/7 (14%)	Break Points Saved	0/0 (0)	4/5 (80%)	4/5 (80%)
0/0 (0)	1/5 (20%)	1/5 (20%)	Break Points Converted	3/4 (75%)	3/3 (100%)	6/7 (86%)
8/32 (25%)	16/46 (35%)	24/78 (31%)	Total Points Won	24/32 (75%)	30/46 (65%)	54/78 (69%)

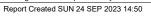
Set 1	KHAN Aqeel	0	*0	0	*0	0	*0	
1	SULTANOV Khumoyun	*1	2	*3	4	*5	6	l

Set 2	KHAN Aqeel	0	*0	0	*0	1	*1	1
Set 2	SULTANOV Khumoyun	*1	2	*3	4	*4	5	*6

Legend:

W Winner * Server

Timing and Results provided by Bornan





TENMSINGLES------R32-000600--_73A 1





杭州奥体中心网球中心

Tennis 网球 Men's Singles 男子单打 Round 2

第二轮





SUN 24 SEP 2023

Match Statistics

技术统计

W	TSENG Chun-hsin(11)	TPE	6	6
	BAATAR Oyunbat	MGL	0	0
		Match duration: 38min	19min	19min

HOC Tennis Centre C9

	TSENG C	hun-hsin			BAATAR	Oyunbat
Set 1	Set 2	Set 3 Total		Set 1	Set 2	Set 3 Total
1	0	1	Total Aces	1	0	1
0	0	0	Double Faults	3	2	5
7/12 (58%)	9/13 (69%)	16/25 (64%)	1st Serve	7/15 (47%)	10/18 (56%)	17/33 (52%)
7/7 (100%)	8/9 (89%)	15/16 (94%)	Points Won on 1st Serve	2/7 (29%)	3/10 (30%)	5/17 (29%)
5/5 (100%)	4/4 (100%)	9/9 (100%)	2nd Serve	5/8 (63%)	6/8 (75%)	11/16 (69%)
5/5 (100%)	4/4 (100%)	9/9 (100%)	Points Won on 2nd Serve	1/5 (20%)	2/6 (33%)	3/11 (27%)
12/12 (100%)	12/13 (92%)	24/25 (96%)	Total Serve Points Won	3/15 (20%)	5/18 (28%)	8/33 (24%)
5/7 (71%)	7/10 (70%)	12/17 (71%)	Receiving 1st Points Won	0/7 (0%)	1/9 (11%)	1/16 (6%)
4/5 (80%)	4/6 (67%)	8/11 (73%)	Receiving 2nd Points Won	0/5 (0%)	0/4 (0%)	0/9 (0%)
12/15 (80%)	13/18 (72%)	25/33 (76%)	Receiving Points Won	0/12 (0%)	1/13 (8%)	1/25 (4%)
0/0 (0)	0/0 (0)	0/0 (0)	Break Points Saved	0/3 (0%)	1/4 (25%)	1/7 (14%)
3/3 (100%)	3/4 (75%)	6/7 (86%)	Break Points Converted	0/0 (0)	0/0 (0)	0/0 (0)
24/27 (89%)	25/31 (81%)	49/58 (85%)	Total Points Won	3/27 (11%)	6/31 (19%)	9/58 (16%)

Set 1	TSENG Chun-hsin	1	*2	3	*4	5	*6
000	BAATAR Oyunbat	*0	0	*0	0	*0	0

Set 2	TSENG Chun-hsin	1	*2		*4	5	*6
	BAATAR Oyunbat	*0	0	*0	0	*0	0

Legend:

W Winner * Server

Timing and Results provided by Bornan Report Created SUN 24 SEP 2023 13:10







TENMSINGLES-----R32-000700--_73A 1

Page 1/1





加州关本中心网络中心

MON 25 SEP 2023







Match Statistics

技术统计

	KHADKA Pradip	NEP	5	1
W	MOCHIZUKI Shintaro(7)	JPN	7	6
		Match duration: 1h13min	54min	19min

HOC Tennis Centre C9

	KHADKA	Pradip			MOCHIZU	KI Shintaro
Set 1	Set 2	Set 3 Total		Set 1	Set 2	Set 3 Total
0	0	0	Total Aces	5	5	10
3	1	4	Double Faults	4	1	5
14/33 (42%)	8/15 (53%)	22/48 (46%)	1st Serve	23/49 (47%)	16/21 (76%)	39/70 (56%)
9/14 (64%)	5/8 (63%)	14/22 (64%)	Points Won on 1st Serve	17/23 (74%)	15/16 (94%)	32/39 (82%)
16/19 (84%)	6/7 (86%)	22/26 (85%)	2nd Serve	22/26 (85%)	4/5 (80%)	26/31 (84%)
8/16 (50%)	0/6 (0%)	8/22 (36%)	Points Won on 2nd Serve	9/22 (41%)	2/4 (50%)	11/26 (42%)
17/33 (52%)	5/15 (33%)	22/48 (46%)	Total Serve Points Won	26/49 (53%)	17/21 (81%)	43/70 (61%)
6/23 (26%)	1/16 (6%)	7/39 (18%)	Receiving 1st Points Won	5/14 (36%)	3/8 (38%)	8/22 (36%)
13/22 (59%)	2/4 (50%)	15/26 (58%)	Receiving 2nd Points Won	8/16 (50%)	6/6 (100%)	14/22 (64%)
23/49 (47%)	4/21 (19%)	27/70 (39%)	Receiving Points Won	16/33 (49%)	10/15 (67%)	26/48 (54%)
2/5 (40%)	0/2 (0%)	2/7 (29%)	Break Points Saved	4/6 (67%)	2/2 (100%)	6/8 (75%)
2/6 (33%)	0/2 (0%)	2/8 (25%)	Break Points Converted	3/5 (60%)	2/2 (100%)	5/7 (71%)
40/82 (49%)	9/36 (25%)	49/118 (42%)	Total Points Won	42/82 (51%)	27/36 (75%)	69/118 (59%)

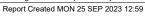
Set 1	KHADKA Pradip	0	*1	2	*3			4	*5	5	*5	5	*5
Set i	MOCHIZUKI Shintaro	*1	1	*1	1	*2	3				5	*6	7

Set 2	KHADKA Pradip	0	*0	0	*1	1	*1	1
Set 2	MOCHIZUKI Shintaro	*1	2		3	*4	5	*6


Legend:

W Winner * Server

Timing and Results provided by Bornan









杭州奥体中心网球中心

Men's Singles MON 25 SEP 2023



第二轮



Match Statistics

技术统计

W	HONG Seongchan(8)	KOR	6	4
	FOMIN Sergey	UZB	1	1
		Match duration: 1h1min	30min	30min

RET

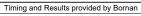
HOC Tennis Centre C2

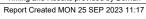
	HONG Sec	ongchan			FOMIN	Sergey
Set 1	Set 2	Set 3 Total		Set 1	Set 2	Set 3 Total
4	0	4	Total Aces	0	0	0
0	0	0	Double Faults	1	2	3
11/19 (58%)	8/14 (57%)	19/33 (58%)	1st Serve	8/20 (40%)	8/18 (44%)	16/38 (42%)
11/11 (100%)	6/8 (75%)	17/19 (90%)	Points Won on 1st Serve	6/8 (75%)	3/8 (38%)	9/16 (56%)
8/8 (100%)	6/6 (100%)	14/14 (100%)	2nd Serve	11/12 (92%)	8/10 (80%)	19/22 (86%)
5/8 (63%)	2/6 (33%)	7/14 (50%)	Points Won on 2nd Serve	3/11 (27%)	3/8 (38%)	6/19 (32%)
16/19 (84%)	8/14 (57%)	24/33 (73%)	Total Serve Points Won	9/20 (45%)	6/18 (33%)	15/38 (40%)
2/8 (25%)	5/8 (63%)	7/16 (44%)	Receiving 1st Points Won	0/11 (0%)	2/8 (25%)	2/19 (11%)
8/11 (73%)	5/8 (63%)	13/19 (68%)	Receiving 2nd Points Won	3/8 (38%)	4/6 (67%)	7/14 (50%)
11/20 (55%)	12/18 (67%)	23/38 (61%)	Receiving Points Won	3/19 (16%)	6/14 (43%)	9/33 (27%)
0/0 (0)	2/3 (67%)	2/3 (67%)	Break Points Saved	2/4 (50%)	0/3 (0%)	2/7 (29%)
2/4 (50%)	3/3 (100%)	5/7 (71%)	Break Points Converted	0/0 (0)	1/3 (33%)	1/3 (33%)
27/39 (69%)	20/32 (63%)	47/71 (66%)	Total Points Won	12/39 (31%)	12/32 (38%)	24/71 (34%)

Set 1	HONG Seongchan	*1	2	*3	4	*5	5	*6
Set 1	FOMIN Sergey	0	*0	0	*0	0	*1	1

Set 2	HONG Seongchan	1	*1	2	*3	4	
Set 2	FOMIN Sergey	*0	1	*1	1	*1	

Lene	nd:				
Lege	iu.				
PFT	Retired	w	Winner	*	Server
KEI	retired	**	VVIIIICI		Octives







TENMSINGLES-----R32-000900--_73A 1





杭州奥体中心网球中心

MON 25 SEP 2023



第二轮





Match Statistics

技术统计

	MUNKHBAATAR Badrakh	MGL	1	2
W	LY Nam Hoang(12)	VIE	6	6
		Match duration: 56min	30min	26min

HOC Tennis Centre C5

	MUNKHBAATA	AR Badrakh			LY Nam	Hoang
Set 1	Set 2	Set 3 Total		Set 1	Set 2	Set 3 Total
2	1	3	Total Aces	1	0	1
2	3	5	Double Faults	0	1	1
18/30 (60%)	7/22 (32%)	25/52 (48%)	1st Serve	11/18 (61%)	14/21 (67%)	25/39 (64%)
11/18 (61%)	3/7 (43%)	14/25 (56%)	Points Won on 1st Serve	11/11 (100%)	12/14 (86%)	23/25 (92%)
10/12 (83%)	12/15 (80%)	22/27 (82%)	2nd Serve	7/7 (100%)	6/7 (86%)	13/14 (93%)
3/10 (30%)	6/12 (50%)	9/22 (41%)	Points Won on 2nd Serve	5/7 (71%)	5/6 (83%)	10/13 (77%)
14/30 (47%)	9/22 (41%)	23/52 (44%)	Total Serve Points Won	16/18 (89%)	17/21 (81%)	33/39 (85%)
0/11 (0%)	2/14 (14%)	2/25 (8%)	Receiving 1st Points Won	7/18 (39%)	4/7 (57%)	11/25 (44%)
2/7 (29%)	1/6 (17%)	3/13 (23%)	Receiving 2nd Points Won	7/10 (70%)	6/12 (50%)	13/22 (59%)
2/18 (11%)	4/21 (19%)	6/39 (15%)	Receiving Points Won	16/30 (53%)	13/22 (59%)	29/52 (56%)
2/4 (50%)	0/2 (0%)	2/6 (33%)	Break Points Saved	0/0 (0)	1/1 (100%)	1/1 (100%)
0/0 (0)	0/1 (0%)	0/1 (0%)	Break Points Converted	2/4 (50%)	2/2 (100%)	4/6 (67%)
16/48 (33%)	13/43 (30%)	29/91 (32%)	Total Points Won	32/48 (67%)	30/43 (70%)	62/91 (68%)

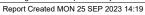
Set 1	MUNKHBAATAR Badrakh	0	*0	0	*0	0	*1	1
Set i	LY Nam Hoang	*1	2	*3	4	*5	5	*6

Set 2	MUNKHBAATAR Badrakh	*0	0	*1	1	*1	1	*2	2
	LY Nam Hoang	1	*2	2	*3	4	*5	5	*6

Legend:

W Winner * Server

Timing and Results provided by Bornan





TENMSINGLES-----R32-001000--_73A 1





杭州奥体中心网球中心







MON 25 SEP 2023

Match Statistics

技术统计

W	WONG Chak Lam Coleman(14)	HKG	6	6
	BASTOLA Abhishek	NEP	2	0
		Match duration: 1h13min	46min	27min

HOC Tennis Centre C7

	WONG Chak L	am Coleman			BASTOLA	Abhishek
Set 1	Set 2	Set 3 Total		Set 1	Set 2	Set 3 Total
4	4	8	Total Aces	1	0	1
0	1	1	Double Faults	1	1	2
13/20 (65%)	12/22 (55%)	25/42 (60%)	1st Serve	13/24 (54%)	10/18 (56%)	23/42 (55%)
12/13 (92%)	11/12 (92%)	23/25 (92%)	Points Won on 1st Serve	8/13 (62%)	3/10 (30%)	11/23 (48%)
7/7 (100%)	9/10 (90%)	16/17 (94%)	2nd Serve	10/11 (91%)	7/8 (88%)	17/19 (90%)
4/7 (57%)	4/9 (44%)	8/16 (50%)	Points Won on 2nd Serve	4/10 (40%)	2/7 (29%)	6/17 (35%)
16/20 (80%)	15/22 (68%)	31/42 (74%)	Total Serve Points Won	12/24 (50%)	5/18 (28%)	17/42 (41%)
5/13 (39%)	7/10 (70%)	12/23 (52%)	Receiving 1st Points Won	1/13 (8%)	1/12 (8%)	2/25 (8%)
6/10 (60%)	5/7 (71%)	11/17 (65%)	Receiving 2nd Points Won	3/7 (43%)	5/9 (56%)	8/16 (50%)
12/24 (50%)	13/18 (72%)	25/42 (60%)	Receiving Points Won	4/20 (20%)	7/22 (32%)	11/42 (26%)
0/0 (0)	1/1 (100%)	1/1 (100%)	Break Points Saved	3/5 (60%)	2/5 (40%)	5/10 (50%)
2/5 (40%)	3/5 (60%)	5/10 (50%)	Break Points Converted	0/0 (0)	0/1 (0%)	0/1 (0%)
28/44 (64%)	28/40 (70%)	56/84 (67%)	Total Points Won	16/44 (36%)	12/40 (30%)	28/84 (33%)

	Set 1 WONG Chak Lam Coleman		1	*2	2	*3	4	*5	6
Set i	BASTOLA Abhishek	0	*1	1	*2	2	*2	2	*2

Set 2	WONG Chak Lam Coleman	*1	2	*3	4	*5	6	
Set 2	BASTOLA Abhishek	0	*0	0	*0	0	*0	

Legend:

W Winner * Server

Timing and Results provided by Bornan









杭州奥体中心网球中心

Tennis 网球 Men's Singles 男子单打 Round 2 第二轮





MON 25 SEP 2023

Match Statistics

技术统计

	BARKI Justin	INA	5	1
W	WU Yibing(3)	CHN	7	6
	•	Match duration: 1h29min	53min	35min

HOC Tennis Centre C1

	BARKI	Justin			WU Y	ibing
Set 1	Set 2	Set 3 Total		Set 1	Set 2	Set 3 Total
3	0	3	Total Aces	2	1	3
2	1	3	Double Faults	0	0	0
18/30 (60%)	11/21 (52%)	29/51 (57%)	1st Serve	27/42 (64%)	17/22 (77%)	44/64 (69%)
12/18 (67%)	4/11 (36%)	16/29 (55%)	Points Won on 1st Serve	17/27 (63%)	13/17 (77%)	30/44 (68%)
10/12 (83%)	9/10 (90%)	19/22 (86%)	2nd Serve	15/15 (100%)	5/5 (100%)	20/20 (100%)
7/10 (70%)	4/9 (44%)	11/19 (58%)	Points Won on 2nd Serve	10/15 (67%)	4/5 (80%)	14/20 (70%)
19/30 (63%)	8/21 (38%)	27/51 (53%)	Total Serve Points Won	27/42 (64%)	17/22 (77%)	44/64 (69%)
10/27 (37%)	4/17 (24%)	14/44 (32%)	Receiving 1st Points Won	6/18 (33%)	7/11 (64%)	13/29 (45%)
5/15 (33%)	1/5 (20%)	6/20 (30%)	Receiving 2nd Points Won	3/10 (30%)	5/9 (56%)	8/19 (42%)
15/42 (36%)	5/22 (23%)	20/64 (31%)	Receiving Points Won	11/30 (37%)	13/21 (62%)	24/51 (47%)
1/3 (33%)	3/5 (60%)	4/8 (50%)	Break Points Saved	2/3 (67%)	1/1 (100%)	3/4 (75%)
1/3 (33%)	0/1 (0%)	1/4 (25%)	Break Points Converted	2/3 (67%)	2/5 (40%)	4/8 (50%)
34/72 (47%)	13/43 (30%)	47/115 (41%)	Total Points Won	38/72 (53%)	30/43 (70%)	68/115 (59%)

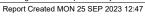
Set 1	BARKI Justin	0	*1	1	*2	2	*2	2	*3	4	*5	5	*5
Set i	WU Yibing	*1	1	*2	2	*3		*5	5	*5	5	*6	7

Set 2	BARKI Justin	0	*0	0	*0	0	*1	1
Set 2	WU Yibing	*1	2	*3	4	*5	5	*6

Legend:

W Winner * Server

Timing and Results provided by Bornan









TENMSINGLES-----R32-001200--_73A 1



杭州奥体中心网球中心

MON 25 SEP 2023







Match Statistics

技术统计

W	WU Tung-lin(6)	TPE	6	6
	MOGHIMI Sina	IRI	2	1
		Match duration: 1h3min	34min	29min

HOC Tennis Centre C5

	WU Tur	ng-lin			MOGHII	MI Sina
Set 1	Set 2	Set 3 Total		Set 1	Set 2	Set 3 Total
0	1	1	Total Aces	0	0	0
1	0	1	Double Faults	1	6	7
18/22 (82%)	12/16 (75%)	30/38 (79%)	1st Serve	12/22 (55%)	10/24 (42%)	22/46 (48%)
15/18 (83%)	10/12 (83%)	25/30 (83%)	Points Won on 1st Serve	6/12 (50%)	5/10 (50%)	11/22 (50%)
3/4 (75%)	4/4 (100%)	7/8 (88%)	2nd Serve	9/10 (90%)	8/14 (57%)	17/24 (71%)
1/3 (33%)	2/4 (50%)	3/7 (43%)	Points Won on 2nd Serve	5/9 (56%)	3/8 (38%)	8/17 (47%)
16/22 (73%)	12/16 (75%)	28/38 (74%)	Total Serve Points Won	11/22 (50%)	8/24 (33%)	19/46 (41%)
6/12 (50%)	5/10 (50%)	11/22 (50%)	Receiving 1st Points Won	3/18 (17%)	2/12 (17%)	5/30 (17%)
4/9 (44%)	5/8 (63%)	9/17 (53%)	Receiving 2nd Points Won	2/3 (67%)	2/4 (50%)	4/7 (57%)
11/22 (50%)	16/24 (67%)	27/46 (59%)	Receiving Points Won	6/22 (27%)	4/16 (25%)	10/38 (26%)
0/0 (0)	0/0 (0)	0/0 (0)	Break Points Saved	2/4 (50%)	0/3 (0%)	2/7 (29%)
2/4 (50%)	3/3 (100%)	5/7 (71%)	Break Points Converted	0/0 (0)	0/0 (0)	0/0 (0)
27/44 (61%)	28/40 (70%)	55/84 (66%)	Total Points Won	17/44 (39%)	12/40 (30%)	29/84 (35%)

Set 1	WU Tung-lin	0	*1	2	*3	3		5	*6	
Set 1	MOGHIMI Sina	*1	1	*1	1	*2	2	*2	2	

Set 2	WU Tung-lin	0	*1	2	*3	4	*5	6
3et 2	MOGHIMI Sina	*1	1	*1	1	*1	1	*1

Legend:

W Winner Server

Timing and Results provided by Bornan









杭州奥体中心网球中心

MON 25 SEP 2023







Match Statistics

技术统计

	FERREIRA Guterres Agapito	TLS	0	0
w	YEVSEYEV Denis(9)	KAZ	6	6
	•	Match duration: 22min	12min	9min

HOC Tennis Centre C8

	FERREIRA G	uterres A			YEVSEY	EV Denis
Set 1	Set 2	Set 3 Total		Set 1	Set 2	Set 3 Total
0	0	0	Total Aces	1	2	3
2	3	5	Double Faults	0	0	0
5/14 (36%)	9/14 (64%)	14/28 (50%)	1st Serve	11/14 (79%)	10/12 (83%)	21/26 (81%)
1/5 (20%)	1/9 (11%)	2/14 (14%)	Points Won on 1st Serve	11/11 (100%)	10/10 (100%)	21/21 (100%)
7/9 (78%)	2/5 (40%)	9/14 (64%)	2nd Serve	3/3 (100%)	2/2 (100%)	5/5 (100%)
1/7 (14%)	1/2 (50%)	2/9 (22%)	Points Won on 2nd Serve	1/3 (33%)	2/2 (100%)	3/5 (60%)
2/14 (14%)	2/14 (14%)	4/28 (14%)	Total Serve Points Won	12/14 (86%)	12/12 (100%)	24/26 (92%)
0/11 (0%)	0/10 (0%)	0/21 (0%)	Receiving 1st Points Won	4/5 (80%)	8/9 (89%)	12/14 (86%)
2/3 (67%)	0/2 (0%)	2/5 (40%)	Receiving 2nd Points Won	6/7 (86%)	1/2 (50%)	7/9 (78%)
2/14 (14%)	0/12 (0%)	2/26 (8%)	Receiving Points Won	12/14 (86%)	12/14 (86%)	24/28 (86%)
1/4 (25%)	1/4 (25%)	2/8 (25%)	Break Points Saved	0/0 (0)	0/0 (0)	0/0 (0)
0/0 (0)	0/0 (0)	0/0 (0)	Break Points Converted	3/4 (75%)	3/4 (75%)	6/8 (75%)
4/28 (14%)	2/26 (8%)	6/54 (11%)	Total Points Won	24/28 (86%)	24/26 (92%)	48/54 (89%)

Sot 1	FERREIRA Guterres A	0	*0	0	*0	0	*0
Set 1	YEVSEYEV Denis	*1	2		4	*5	6

Sot 2	FERREIRA Guterres A	0	*0	0	*0	0	*0	1
Set 2	YEVSEYEV Denis	*1	2	*3	4	*5	6]

Legend:

W Winner * Server

Timing and Results provided by Bornan Report Created MON 25 SEP 2023 10:41

_ _







杭州奥体中心网球中心

MON 25 SEP 2023







Match Statistics

技术统计

W	RAMANATHAN Ramkumar(16)	IND	0
	ISROILOV Sunatullo	TJK	0
		Match duration: Omin	

wo

HOC Tennis Centre C7

	RAMANATHAN R	Ramkumar				ISROILOV Su	natullo	
Set 1	Set 2	Set 3	Total		Set 1	Set 2	Set 3	Total
0		,	0	Total Aces	0		•	0
0			0	Double Faults	0			o
0/0 (0)			0/0 (0)	1st Serve	0/0 (0)			0/0 (0)
0/0 (0)			0/0 (0)	Points Won on 1st Serve	0/0 (0)			0/0 (0)
0/0 (0)			0/0 (0)	2nd Serve	0/0 (0)			0/0 (0)
0/0 (0)			0/0 (0)	Points Won on 2nd Serve	0/0 (0)			0/0 (0)
0/0 (0)			0/0 (0)	Total Serve Points Won	0/0 (0)			0/0 (0)
0/0 (0)			0/0 (0)	Receiving 1st Points Won	0/0 (0)			0/0 (0)
0/0 (0)			0/0 (0)	Receiving 2nd Points Won	0/0 (0)			0/0 (0)
0/0 (0)			0/0 (0)	Receiving Points Won	0/0 (0)			0/0 (0)
0/0 (0)			0/0 (0)	Break Points Saved	0/0 (0)			0/0 (0)
0/0 (0)			0/0 (0)	Break Points Converted	0/0 (0)			0/0 (0)
0/0 (0)			0/0 (0)	Total Points Won	0/0 (0)			0/0 (0)

Set 1	RAMANA I HAN Ramkumar
	ISROILOV Sunatullo

ه ۱	Legend:								
	jena.								
l w) Walkover	W	Winner	*		Server			



TENMSINGLES-----R32-001500--_73A 1





杭州奥体中心网球中心

MON 25 SEP 2023







Match Statistics

技术统计

	ALHARRASI Mubarak	QAT	2	3
w	WATANUKI Yosuke(2)	JPN	6	6
		Match duration: 1h18min	39min	38min

HOC Tennis Centre C4

	ALHARRAS	SI Mubarak			3 2 2 0 12/20 (60%) 11/18 (61%) 2/12 (100%) 10/11 (91%) 6/8 (75%) 7/7 (100%) 4/6 (67%) 6/7 (86%) 16/20 (80%) 16/18 (89%) 13/26 (50%) 5/15 (33%) 5/11 (46%) 9/16 (56%)		
Set 1	Set 2	Set 3 Total		Set 1	Set 2	Set 3 Total	
0	1	1	Total Aces	3	2	5	
3	1	4	Double Faults	2	0	2	
26/40 (65%)	15/32 (47%)	41/72 (57%)	1st Serve	12/20 (60%)	11/18 (61%)	23/38 (61%)	
13/26 (50%)	10/15 (67%)	23/41 (56%)	Points Won on 1st Serve	12/12 (100%)	10/11 (91%)	22/23 (96%)	
11/14 (79%)	16/17 (94%)	27/31 (87%)	2nd Serve	6/8 (75%)	7/7 (100%)	13/15 (87%)	
6/11 (55%)	7/16 (44%)	13/27 (48%)	Points Won on 2nd Serve	4/6 (67%)	6/7 (86%)	10/13 (77%)	
19/40 (48%)	17/32 (53%)	36/72 (50%)	Total Serve Points Won	16/20 (80%)	16/18 (89%)	32/38 (84%)	
0/12 (0%)	1/11 (9%)	1/23 (4%)	Receiving 1st Points Won	13/26 (50%)	5/15 (33%)	18/41 (44%)	
2/6 (33%)	1/7 (14%)	3/13 (23%)	Receiving 2nd Points Won	5/11 (46%)	9/16 (56%)	14/27 (52%)	
4/20 (20%)	2/18 (11%)	6/38 (16%)	Receiving Points Won	21/40 (53%)	15/32 (47%)	36/72 (50%)	
5/7 (71%)	0/2 (0%)	5/9 (56%)	Break Points Saved	0/0 (0)	0/0 (0)	0/0 (0)	
0/0 (0)	0/0 (0)	0/0 (0)	Break Points Converted	2/7 (29%)	2/2 (100%)	4/9 (44%)	
23/60 (38%)	19/50 (38%)	42/110 (38%)	Total Points Won	37/60 (62%)	31/50 (62%)	68/110 (62%)	

Set 1	ALHARRASI Mubarak	*0	0	*1	1	*1	1	*2	2
	WATANUKI Yosuke	1	*2	2	*3	4	*5	5	*6

Set 2	ALHARRASI Mubarak	*1	1	*2	2	*3	3		3	*3
3et 2	WATANUKI Yosuke	0	*1	1	*2	2	*3	4	*5	6

Legend:

W Winner * Server

Timing and Results provided by Bornan Report Created MON 25 SEP 2023 13:56

3 13.30







杭州奥体中心网球中心

SUN 24 SEP 2023







Match Statistics

技术统计

	NAIF Rashed	QAT	0	0
W	ALHOGBANI Ammar Faleh A	KSA	6	6
	•	Match duration: 49min	31min	18min

HOC Tennis Centre C3

	NAIF R	ashed			ALHOGBANI	Ammar F A
Set 1	Set 2	Set 3 Total		Set 1	Set 2	Set 3 Total
0	1	1	Total Aces	1	2	3
1	0	1	Double Faults	0	0	0
16/22 (73%)	15/16 (94%)	31/38 (82%)	1st Serve	14/27 (52%)	12/15 (80%)	26/42 (62%)
5/16 (31%)	4/15 (27%)	9/31 (29%)	Points Won on 1st Serve	10/14 (71%)	9/12 (75%)	19/26 (73%)
5/6 (83%)	1/1 (100%)	6/7 (86%)	2nd Serve	13/13 (100%)	3/3 (100%)	16/16 (100%)
3/5 (60%)	0/1 (0%)	3/6 (50%)	Points Won on 2nd Serve	7/13 (54%)	3/3 (100%)	10/16 (63%)
8/22 (36%)	4/16 (25%)	12/38 (32%)	Total Serve Points Won	17/27 (63%)	12/15 (80%)	29/42 (69%)
4/14 (29%)	3/12 (25%)	7/26 (27%)	Receiving 1st Points Won	11/16 (69%)	11/15 (73%)	22/31 (71%)
6/13 (46%)	0/3 (0%)	6/16 (38%)	Receiving 2nd Points Won	2/5 (40%)	1/1 (100%)	3/6 (50%)
10/27 (37%)	3/15 (20%)	13/42 (31%)	Receiving Points Won	14/22 (64%)	12/16 (75%)	26/38 (68%)
1/4 (25%)	0/3 (0%)	1/7 (14%)	Break Points Saved	0/0 (0)	0/0 (0)	0/0 (0)
0/0 (0)	0/0 (0)	0/0 (0)	Break Points Converted	3/4 (75%)	3/3 (100%)	6/7 (86%)
18/49 (37%)	7/31 (23%)	25/80 (31%)	Total Points Won	31/49 (63%)	24/31 (77%)	55/80 (69%)


Set 1	NAIF Rashed	0	*0	0	*0	0	*0
	ALHOGBANI Ammar F A	*1	2	*3	4	*5	6

Set 2	NAIF Rashed	0	*0	0	*0	0	*0
	ALHOGBANI Ammar F A	*1	2	*3	4	*5	6

Legend:

W Winner * Server

Timing and Results provided by Bornan





TENMSINGLES-----R64-000200--_73A 1





杭州奥体中心网球中心

SUN 24 SEP 2023







Match Statistics

技术统计

	QABAZARD Essa	KUW	1	4
w	SAMREJ Kasidit	THA	6	6
	-	Match duration: 1h17min	32min	44min

HOC Tennis Centre C1

	QABAZAR	RD Essa			SAMRE	J Kasidit
Set 1	Set 2	Set 3 Total		Set 1	Set 2	Set 3 Total
4	0	4	Total Aces	1	5	6
5	3	8	Double Faults	1	3	4
21/34 (62%)	14/31 (45%)	35/65 (54%)	1st Serve	6/15 (40%)	21/32 (66%)	27/47 (57%)
13/21 (62%)	8/14 (57%)	21/35 (60%)	Points Won on 1st Serve	5/6 (83%)	18/21 (86%)	23/27 (85%)
8/13 (62%)	14/17 (82%)	22/30 (73%)	2nd Serve	8/9 (89%)	8/11 (73%)	16/20 (80%)
2/8 (25%)	8/14 (57%)	10/22 (46%)	Points Won on 2nd Serve	7/8 (88%)	2/8 (25%)	9/16 (56%)
15/34 (44%)	16/31 (52%)	31/65 (48%)	Total Serve Points Won	12/15 (80%)	20/32 (63%)	32/47 (68%)
1/6 (17%)	3/21 (14%)	4/27 (15%)	Receiving 1st Points Won	8/21 (38%)	6/14 (43%)	14/35 (40%)
1/8 (13%)	6/8 (75%)	7/16 (44%)	Receiving 2nd Points Won	6/8 (75%)	6/14 (43%)	12/22 (55%)
3/15 (20%)	12/32 (38%)	15/47 (32%)	Receiving Points Won	19/34 (56%)	15/31 (48%)	34/65 (52%)
1/4 (25%)	1/3 (33%)	2/7 (29%)	Break Points Saved	0/0 (0)	2/3 (67%)	2/3 (67%)
0/0 (0)	1/3 (33%)	1/3 (33%)	Break Points Converted	3/4 (75%)	2/3 (67%)	5/7 (71%)
18/49 (37%)	28/63 (44%)	46/112 (41%)	Total Points Won	31/49 (63%)	35/63 (56%)	66/112 (59%)

0-44	QABAZARD Essa	*1	1	*1	1	*1	1	*1	1
Set 1	SAMREJ Kasidit	0	*1	2	*3	4	*5	6	ĺ

Set 2	QABAZARD Essa	0	*0	0	*1	1	*2	3	*4	4	*4	
	Set 2	SAMREJ Kasidit	*1	2		3	*4	4	*4	4	*5	6

Legend:

W Winner * Server

Timing and Results provided by Bornan Report Created SUN 24 SEP 2023 13:37









杭州奥体中心网球中心

SUN 24 SEP 2023







Match Statistics

技术统计

W	KHADKA Pradip	NEP	6	6
	MENDES Antonio	TLS	0	0
		Match duration: 46min	29min	17min

HOC Tennis Centre C4

	KHADKA	Pradip			MENDES	Antonio
Set 1	Set 2	Set 3 Total		Set 1	Set 2	Set 3 Total
3	3	6	Total Aces	0	0	0
0	1	1	Double Faults	1	3	4
14/19 (74%)	10/15 (67%)	24/34 (71%)	1st Serve	12/21 (57%)	8/17 (47%)	20/38 (53%)
11/14 (79%)	9/10 (90%)	20/24 (83%)	Points Won on 1st Serve	3/12 (25%)	2/8 (25%)	5/20 (25%)
5/5 (100%)	4/5 (80%)	9/10 (90%)	2nd Serve	8/9 (89%)	6/9 (67%)	14/18 (78%)
3/5 (60%)	3/4 (75%)	6/9 (67%)	Points Won on 2nd Serve	4/8 (50%)	3/6 (50%)	7/14 (50%)
14/19 (74%)	12/15 (80%)	26/34 (77%)	Total Serve Points Won	7/21 (33%)	5/17 (29%)	12/38 (32%)
9/12 (75%)	6/8 (75%)	15/20 (75%)	Receiving 1st Points Won	3/14 (21%)	1/10 (10%)	4/24 (17%)
4/8 (50%)	3/6 (50%)	7/14 (50%)	Receiving 2nd Points Won	2/5 (40%)	1/4 (25%)	3/9 (33%)
14/21 (67%)	12/17 (71%)	26/38 (68%)	Receiving Points Won	5/19 (26%)	3/15 (20%)	8/34 (24%)
0/0 (0)	0/0 (0)	0/0 (0)	Break Points Saved	2/5 (40%)	1/4 (25%)	3/9 (33%)
3/5 (60%)	3/4 (75%)	6/9 (67%)	Break Points Converted	0/0 (0)	0/0 (0)	0/0 (0)
28/40 (70%)	24/32 (75%)	52/72 (72%)	Total Points Won	12/40 (30%)	8/32 (25%)	20/72 (28%)

Set 1	KHADKA Pradip	1	*2	3	*4	5	*6
Set i	MENDES Antonio	*0	0	*0	0	*0	0

Set 2	KHADKA Pradip	1	*2	3	*4	5	*6
	MENDES Antonio	*0	0	*0	0	*0	0

Legend:

W Winner * Server

Timing and Results provided by Bornan

Report Created SUN 24 SEP 2023 13:11



TENMSINGLES-----R64-001500--_73A 1





杭州奥体中心网球中心

SUN 24 SEP 2023







Match Statistics

技术统计

	ALQAHTANI Bader	KUW	0	4
W	FOMIN Sergey	UZB	6	6
	•	Match duration: 1h16min	30min	45min

HOC Tennis Centre C5

	ALQAHTAI	NI Bader			FOMIN	Sergey
Set 1	Set 2	Set 3 Total		Set 1	Set 2	Set 3 Total
0	2	2	Total Aces	2	2	4
0	1	1	Double Faults	0	5	5
19/25 (76%)	19/31 (61%)	38/56 (68%)	1st Serve	10/14 (71%)	20/30 (67%)	30/44 (68%)
7/19 (37%)	14/19 (74%)	21/38 (55%)	Points Won on 1st Serve	8/10 (80%)	16/20 (80%)	24/30 (80%)
6/6 (100%)	11/12 (92%)	17/18 (94%)	2nd Serve	4/4 (100%)	5/10 (50%)	9/14 (64%)
2/6 (33%)	4/11 (36%)	6/17 (35%)	Points Won on 2nd Serve	4/4 (100%)	3/5 (60%)	7/9 (78%)
9/25 (36%)	18/31 (58%)	27/56 (48%)	Total Serve Points Won	12/14 (86%)	19/30 (63%)	31/44 (71%)
2/10 (20%)	4/20 (20%)	6/30 (20%)	Receiving 1st Points Won	12/19 (63%)	5/19 (26%)	17/38 (45%)
0/4 (0%)	2/5 (40%)	2/9 (22%)	Receiving 2nd Points Won	4/6 (67%)	7/11 (64%)	11/17 (65%)
2/14 (14%)	11/30 (37%)	13/44 (30%)	Receiving Points Won	16/25 (64%)	13/31 (42%)	29/56 (52%)
3/6 (50%)	2/4 (50%)	5/10 (50%)	Break Points Saved	0/0 (0)	3/4 (75%)	3/4 (75%)
0/0 (0)	1/4 (25%)	1/4 (25%)	Break Points Converted	3/6 (50%)	2/4 (50%)	5/10 (50%)
11/39 (28%)	29/61 (48%)	40/100 (40%)	Total Points Won	28/39 (72%)	32/61 (53%)	60/100 (60%)

Set 1	ALQAHTANI Bader	0	*0	0	*0	0	*0
Set i	FOMIN Sergey	*1	2		4	*5	6

Set 2	ALQAHTANI Bader	0	*1	1	*2		*3	3		4	*4
Set 2	FOMIN Sergey	*1	1	*2	2	*3	3	*4	5	*5	6

Legend:

W Winner * Server

Timing and Results provided by Bornan

Report Created SUN 24 SEP 2023 13:25



TENMSINGLES-----R64-001800--_73A 1





杭州奥体中心网球中心

SUN 24 SEP 2023







Match Statistics

技术统计

W	BARKI Justin	INA	6	6
	TANG Kyle Lok Yin	MAC	3	2
	•	Match duration: 1h16min	33min	42min

HOC Tennis Centre C9

	BARKI	Justin			TANG Kyl	e Lok Yin
Set 1	Set 2	Set 3 Total		Set 1	Set 2	Set 3 Total
3	2	5	Total Aces	0	0	0
0	0	0	Double Faults	0	1	1
14/22 (64%)	16/32 (50%)	30/54 (56%)	1st Serve	17/29 (59%)	11/27 (41%)	28/56 (50%)
10/14 (71%)	9/16 (56%)	19/30 (63%)	Points Won on 1st Serve	5/17 (29%)	6/11 (55%)	11/28 (39%)
8/8 (100%)	16/16 (100%)	24/24 (100%)	2nd Serve	12/12 (100%)	15/16 (94%)	27/28 (96%)
5/8 (63%)	11/16 (69%)	16/24 (67%)	Points Won on 2nd Serve	9/12 (75%)	8/15 (53%)	17/27 (63%)
15/22 (68%)	20/32 (63%)	35/54 (65%)	Total Serve Points Won	14/29 (48%)	14/27 (52%)	28/56 (50%)
12/17 (71%)	5/11 (46%)	17/28 (61%)	Receiving 1st Points Won	4/14 (29%)	7/16 (44%)	11/30 (37%)
3/12 (25%)	7/15 (47%)	10/27 (37%)	Receiving 2nd Points Won	3/8 (38%)	5/16 (31%)	8/24 (33%)
15/29 (52%)	13/27 (48%)	28/56 (50%)	Receiving Points Won	7/22 (32%)	12/32 (38%)	19/54 (35%)
1/2 (50%)	2/2 (100%)	3/4 (75%)	Break Points Saved	1/4 (25%)	2/4 (50%)	3/8 (38%)
3/4 (75%)	2/4 (50%)	5/8 (63%)	Break Points Converted	1/2 (50%)	0/2 (0%)	1/4 (25%)
30/51 (59%)	33/59 (56%)	63/110 (57%)	Total Points Won	21/51 (41%)	26/59 (44%)	47/110 (43%)

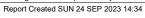
Set 1	BARKI Justin	1	*2	3	*4	4	*4	4	*5	6
Set 1	TANG Kyle Lok Yin	*0	0	*0	0	*1	2	*3		

Set 2	BARKI Justin	*1	1	*2	2	*3	4	*5	6
Set 2	TANG Kyle Lok Yin	0	*1	1	*2	2	*2	2	*2

Legend:

W Winner Server

Timing and Results provided by Bornan









杭州奥体中心网球中心







SUN 24 SEP 2023

Match Statistics

技术统计

W	ALHARRASI Mubarak	QAT	7	0
	KOVAPITUKTED Palaphoom	THA	5	0
		Match duration: 43min	38min	5min

RET


HOC Tennis Centre C3

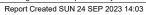
	ALHARRASI I	Mubarak		K	OVAPITUKTED	Palaphoom
Set 1	Set 2	Set 3 Total		Set 1	Set 2	Set 3 Total
5	0	5	Total Aces	0	0	0
3	0	3	Double Faults	1	0	1
18/28 (64%)	0/0 (0)	18/28 (64%)	1st Serve	23/38 (61%)	0/0 (0)	23/38 (61%)
13/18 (72%)	0/0 (0)	13/18 (72%)	Points Won on 1st Serve	15/23 (65%)	0/0 (0)	15/23 (65%)
7/10 (70%)	0/0 (0)	7/10 (70%)	2nd Serve	14/15 (93%)	0/0 (0)	14/15 (93%)
4/7 (57%)	0/0 (0)	4/7 (57%)	Points Won on 2nd Serve	4/14 (29%)	0/0 (0)	4/14 (29%)
17/28 (61%)	0/0 (0)	17/28 (61%)	Total Serve Points Won	19/38 (50%)	0/0 (0)	19/38 (50%)
8/23 (35%)	0/0 (0)	8/23 (35%)	Receiving 1st Points Won	5/18 (28%)	0/0 (0)	5/18 (28%)
10/14 (71%)	0/0 (0)	10/14 (71%)	Receiving 2nd Points Won	3/7 (43%)	0/0 (0)	3/7 (43%)
19/38 (50%)	0/0 (0)	19/38 (50%)	Receiving Points Won	11/28 (39%)	0/0 (0)	11/28 (39%)
1/3 (33%)	0/0 (0)	1/3 (33%)	Break Points Saved	0/3 (0%)	0/0 (0)	0/3 (0%)
3/3 (100%)	0/0 (0)	3/3 (100%)	Break Points Converted	2/3 (67%)	0/0 (0)	2/3 (67%)
36/66 (55%)	0/0 (0)	36/66 (55%)	Total Points Won	30/66 (46%)	0/0 (0)	30/66 (46%)

Set 1	ALHARRASI Mubarak	1	*2	3	*4	4	*4	4	*5	5	*5	6	*7
Jet 1	KOVAPITUKTED Palaphoom	*0	0	*0	0	*1	2	*3	3	*4	5	*5	5

Set 2	ALHARRASI Mubarak
Set 2	KOVAPITUKTED Palaphoom

I ana	I edend:									
Lege	iu.									
RET	Retired	W	Winner	*	Server					











杭州奥体中心网球中心

FRI 29 SEP 2023







Medallists

奖牌得主

Medal	NOC	Name
GOLD	CHN - People's Republic of China	ZHENG Qinwen
SILVER	CHN - People's Republic of China	ZHU Lin
BRONZE	PHI - Philippines	EALA Alexandra
BRONZE	JPN - Japan	KAJI Haruka













Entry List by Event 参赛名单(按项目排序)

As of SAT 23 SEP 2023

Event Order	Ranking 18 SEP 2023	Name	NOC Code	Seed
1		ZHENG Qinwen	CHN	1
2		ZHU Lin	CHN	2
3		RAINA Ankita Ravinderkrishan	IND	3
4		EALA Alex	PHI	4
5		HAN Na Lae	KOR	5
6		KAJI Haruka	JPN	6
7		CHONG Eudice Wong	HKG	7
8		TARARUDEE Lanlana	THA	8
9	252	SAWANGKAEW Mananchaya	THA	9
10	289	PARK Sohyun	KOR	10
11	323	OKAMURA Kyoka	JPN	11
12	326	GARLAND Joanna Jessie	TPE	12
13	335	BHOSALE Rutuja Sampatrao	IND	13
14	355	KARUNARATNE Adithya Patali	HKG	14
15	379	LEE Ya-hsuan	TPE	15
16	600	AINITDINOVA Gozal	KAZ	16
17	822	SAGANDYKOVA Aruzhan	KAZ	
18	827	LY-NGUYEN Savanna	VIE	
19	933	YULDASHEVA Sevil	UZB	
20	1040	TJEN Janice	INA	
21	*	SUHAIL Ushna	PAK	
22	*	SAFI Meshkatolzahra	IRI	
23	*	ALNAIMI Mubaraka	QAT	
24	*	ALHOGBANI Yara Faleh A	KSA	
25	*	IU Si Nong	MAC	
26		TUKHTAEVA Sumaya	TJK	
27		LAU Jamie	MAC	
28		HUYNH Sophia Tran Ngoc Nhi	VIE	
29		CHOGSOMJAV Maralgoo	MGL	
30		CHOGSOMJAV Martaa	MGL	
31		ALMUDAHKA Hind	QAT	
32		RANA Mahika	NEP	
33	*	GUMULYA Beatrice	INA	

Legend:

* Without Ranking

Timing and Results provided by Bornan Report Created SAT 23 SEP 2023 15:57





HOC Tennis Centre 杭州奥体中心网球中心









Entry List by Event 参赛名单(按项目排序)

As of SAT 23 SEP 2023

Event Order	Ranking 18 SEP 2023 Name	NOC Code	Seed
34	* BISTA Abhilasha	NEP	
35	* OLIMJONOVA Sabrina	UZB	
36	* KHAN Sarah Ibrahim	PAK	

Legend:

* Without Ranking

Timing and Results provided by Bornan Report Created SAT 23 SEP 2023 15:57







Page 2/2





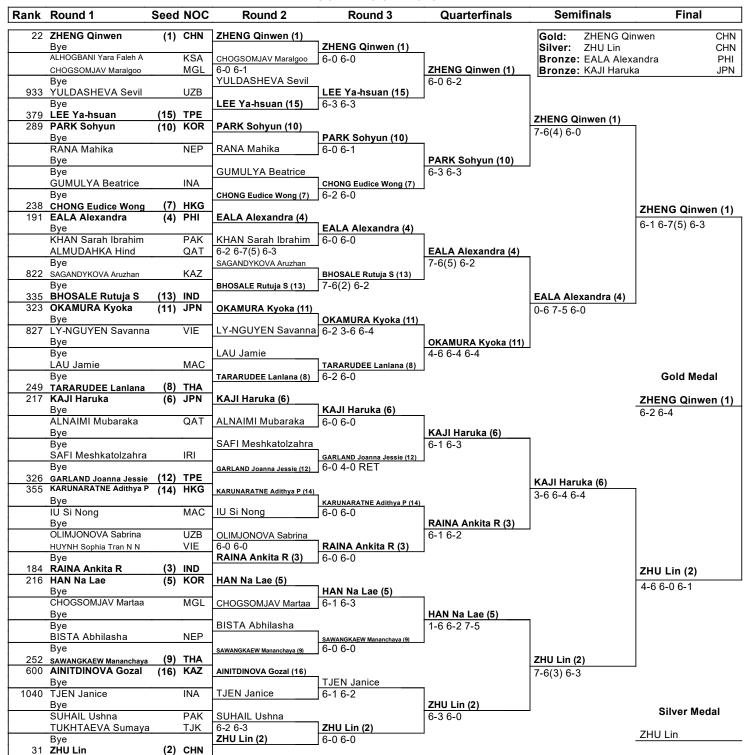




Draw

对阵表

As of FRI 29 SEP 2023



Note:

Ranking as of 18 SEP 2023

Legend RET

TENWSINGLES-

Retired

Timing and Results provided by Bornan

Report Created FRI 29 SEP 2023 13:32









杭州奥体中心网球中心

FRI 29 SEP 2023







Match Statistics

技术统计

W	ZHENG Qinwen(1)	CHN	6	6
	ZHU Lin(2)	CHN	2	4
		Match duration: 1h44min	43min	1h0min

HOC Tennis Centre CC

	ZHENG C	linwen			ZHU	Lin
Set 1	Set 2	Set 3 Total		Set 1	Set 2	Set 3 Total
3	3	6	Total Aces	0	0	0
2	3	5	Double Faults	0	0	0
15/28 (54%)	24/37 (65%)	39/65 (60%)	1st Serve	16/21 (76%)	27/38 (71%)	43/59 (73%)
13/15 (87%)	16/24 (67%)	29/39 (74%)	Points Won on 1st Serve	7/16 (44%)	13/27 (48%)	20/43 (47%)
11/13 (85%)	10/13 (77%)	21/26 (81%)	2nd Serve	5/5 (100%)	11/11 (100%)	16/16 (100%)
6/11 (55%)	6/10 (60%)	12/21 (57%)	Points Won on 2nd Serve	3/5 (60%)	7/11 (64%)	10/16 (63%)
19/28 (68%)	22/37 (60%)	41/65 (63%)	Total Serve Points Won	10/21 (48%)	20/38 (53%)	30/59 (51%)
9/16 (56%)	14/27 (52%)	23/43 (54%)	Receiving 1st Points Won	2/15 (13%)	8/24 (33%)	10/39 (26%)
2/5 (40%)	4/11 (36%)	6/16 (38%)	Receiving 2nd Points Won	5/11 (46%)	4/10 (40%)	9/21 (43%)
11/21 (52%)	18/38 (47%)	29/59 (49%)	Receiving Points Won	9/28 (32%)	15/37 (41%)	24/65 (37%)
1/1 (100%)	6/7 (86%)	7/8 (88%)	Break Points Saved	0/2 (0%)	3/5 (60%)	3/7 (43%)
2/2 (100%)	2/5 (40%)	4/7 (57%)	Break Points Converted	0/1 (0%)	1/7 (14%)	1/8 (13%)
30/49 (61%)	40/75 (53%)	70/124 (57%)	Total Points Won	19/49 (39%)	35/75 (47%)	54/124 (44%)

Set 1	ZHENG Qinwen	1	*2	3		4	*5	5	*6
Set i	ZHU Lin	*0	0	*0	0	*1	1	*2	2

Set 2	ZHENG Qinwen	0	*1	2	*3	3			*4	5	*6
Set 2	ZHU Lin	*1	1	*1	1	*2	3	*4	4	*4	4

Legend:

W Winner * Server

Timing and Results provided by Bornan







TENWSINGLES-----FNL-000100--_73A 1



杭州奥体中心网球中心

THU 28 SEP 2023







Match Statistics

技术统计

W	ZHENG Qinwen(1)	CHN	6	6(5)	6
	EALA Alex(4)	PHI	1	7	3
	•	Match duration: 3h11min	38min	1h47min	44min

HOC Tennis Centre CC

	ZHENG	Qinwen				EALA	Alex	
Set 1	Set 2	Set 3	Total		Set 1	Set 2	Set 3	Total
2	3	1	6	Total Aces	0	0	0	0
0	1	2	3	Double Faults	3	2	2	7
13/20 (65%)	29/58 (50%)	7/21 (33%)	49/99 (50%)	1st Serve	19/29 (66%)	30/56 (54%)	22/32 (69%)	71/117 (61%)
8/13 (62%)	22/29 (76%)	5/7 (71%)	35/49 (71%)	Points Won on 1st Serve	10/19 (53%)	17/30 (57%)	10/22 (46%)	37/71 (52%)
7/7 (100%)	28/29 (97%)	12/14 (86%)	47/50 (94%)	2nd Serve	7/10 (70%)	24/26 (92%)	8/10 (80%)	39/46 (85%)
6/7 (86%)	10/28 (36%)	9/12 (75%)	25/47 (53%)	Points Won on 2nd Serve	2/7 (29%)	14/24 (58%)	3/8 (38%)	19/39 (49%)
14/20 (70%)	32/58 (55%)	14/21 (67%)	60/99 (61%)	Total Serve Points Won	12/29 (41%)	31/56 (55%)	13/32 (41%)	56/117 (48%)
9/19 (47%)	13/30 (43%)	12/22 (55%)	34/71 (48%)	Receiving 1st Points Won	5/13 (39%)	7/29 (24%)	2/7 (29%)	14/49 (29%)
5/7 (71%)	10/24 (42%)	5/8 (63%)	20/39 (51%)	Receiving 2nd Points Won	1/7 (14%)	18/28 (64%)	3/12 (25%)	22/47 (47%)
17/29 (59%)	25/56 (45%)	19/32 (59%)	61/117 (52%)	Receiving Points Won	6/20 (30%)	26/58 (45%)	7/21 (33%)	39/99 (39%)
1/1 (100%)	7/10 (70%)	1/2 (50%)	9/13 (69%)	Break Points Saved	1/4 (25%)	5/8 (63%)	2/5 (40%)	8/17 (47%)
3/4 (75%)	3/8 (38%)	3/5 (60%)	9/17 (53%)	Break Points Converted	0/1 (0%)	3/10 (30%)	1/2 (50%)	4/13 (31%)
31/49 (63%)	57/114 (50%)	33/53 (62%)	121/216 (56%)	Total Points Won	18/49 (37%)	57/114 (50%)	20/53 (38%)	95/216 (44%)

Set 1	ZHENG Qinwen	0	*1	2	*3	4	*5	6						
Set i	EALA Alex	*1	1	*1	1	*1	1	*1						
8-4-2	ZHENG Qinwen	*0	1	*1	2	*3	4	*5	5	*5	5	*6	6	6(5)
Set 2	EALA Alex	1	*1	2	*2	2	*2	2	*3	4	*5	5	*6	7
			-		-		-	-					-	
0-40	ZHENG Qinwen	0	*1	1	*1	2	*3	4	*5	6				
Set 3	EALA Alex	*1	1	*2	3	*3	3	*3	3	*3				

Legend:

W Winner * Server

Timing and Results provided by Bornan





TENWSINGLES-----SFNL000100--_73A 1

HOC Tennis Centre 杭州奥体中心网球中心



THU 28 SEP 2023







Match Statistics

技术统计

	KAJI Haruka(6)	JPN	6	0	1
W	ZHU Lin(2)	CHN	4	6	6
		Match duration: 2h15min	1h1min	38min	36min

HOC Tennis Centre C1

	KAJI H	laruka			ZHU Lin			
Set 1	Set 2	Set 3	Total		Set 1	Set 2	Set 3	Total
0	0	0	0	Total Aces	0	0	1	1
0	0	0	0	Double Faults	0	0	0	0
32/45 (71%)	23/31 (74%)	15/18 (83%)	70/94 (75%)	1st Serve	15/31 (48%)	7/12 (58%)	18/20 (90%)	40/63 (64%)
20/32 (63%)	11/23 (48%)	5/15 (33%)	36/70 (51%)	Points Won on 1st Serve	10/15 (67%)	7/7 (100%)	14/18 (78%)	31/40 (78%)
13/13 (100%)	8/8 (100%)	3/3 (100%)	24/24 (100%)	2nd Serve	16/16 (100%)	5/5 (100%)	2/2 (100%)	23/23 (100%)
6/13 (46%)	1/8 (13%)	2/3 (67%)	9/24 (38%)	Points Won on 2nd Serve	8/16 (50%)	5/5 (100%)	2/2 (100%)	15/23 (65%)
26/45 (58%)	12/31 (39%)	7/18 (39%)	45/94 (48%)	Total Serve Points Won	18/31 (58%)	12/12 (100%)	16/20 (80%)	46/63 (73%)
5/15 (33%)	0/7 (0%)	4/18 (22%)	9/40 (23%)	Receiving 1st Points Won	12/32 (38%)	12/23 (52%)	10/15 (67%)	34/70 (49%)
8/16 (50%)	0/5 (0%)	0/2 (0%)	8/23 (35%)	Receiving 2nd Points Won	7/13 (54%)	7/8 (88%)	1/3 (33%)	15/24 (63%)
13/31 (42%)	0/12 (0%)	4/20 (20%)	17/63 (27%)	Receiving Points Won	19/45 (42%)	19/31 (61%)	11/18 (61%)	49/94 (52%)
4/5 (80%)	5/8 (63%)	0/2 (0%)	9/15 (60%)	Break Points Saved	1/3 (33%)	0/0 (0)	0/0 (0)	1/3 (33%)
2/3 (67%)	0/0 (0)	0/0 (0)	2/3 (67%)	Break Points Converted	1/5 (20%)	3/8 (38%)	2/2 (100%)	6/15 (40%)
39/76 (51%)	12/43 (28%)	11/38 (29%)	62/157 (40%)	Total Points Won	37/76 (49%)	31/43 (72%)	27/38 (71%)	95/157 (61%)

	Set 1	KAJI Haruka	0	*0	0	*1	1	*2	3	*4	5	*6	
	Set i	ZHU Lin	*1	2	*3	3	*4	4	*4	4	*4	4	
•													

Sot 2	KAJI Haruka	0	*0	0	*0	0	*0
Set 2	ZHU Lin	*1	2		4	*5	6

Set 3	KAJI Haruka	0	*0	0	*0	0	*1	1
Set 3	ZHU Lin	*1	2	*3	4	*5	5	*6

Legend:

W Winner * Server

Timing and Results provided by Bornan

Report Created THU 28 SEP 2023 16:58



TENWSINGLES-----SFNL000200--_73A 1





杭州奥体中心网球中心

WED 27 SEP 2023







Match Statistics

技术统计

W	ZHENG Qinwen(1)	CHN	7	6
	PARK Sohyun(10)	KOR	6(4)	0
		Match duration: 1h41min	1h12min	28min

HOC Tennis Centre CC

	ZHENG (Qinwen			PARK S	Sohyun
Set 1	Set 2	Set 3 Total		Set 1 Set 2		Set 3 Total
6	1	7	Total Aces	0	0	0
6	1	7	Double Faults	2	0	2
18/37 (49%)	5/14 (36%)	23/51 (45%)	1st Serve	33/52 (64%)	10/17 (59%)	43/69 (62%)
17/18 (94%)	4/5 (80%)	21/23 (91%)	Points Won on 1st Serve	19/33 (58%)	4/10 (40%)	23/43 (54%)
13/19 (68%)	8/9 (89%)	21/28 (75%)	2nd Serve	17/19 (90%)	7/7 (100%)	24/26 (92%)
7/13 (54%)	8/8 (100%)	15/21 (71%)	Points Won on 2nd Serve	8/17 (47%)	1/7 (14%)	9/24 (38%)
24/37 (65%)	12/14 (86%)	36/51 (71%)	Total Serve Points Won	27/52 (52%)	5/17 (29%)	32/69 (46%)
14/33 (42%)	6/10 (60%)	20/43 (47%)	Receiving 1st Points Won	1/18 (6%)	1/5 (20%)	2/23 (9%)
9/17 (53%)	6/7 (86%)	15/24 (63%)	Receiving 2nd Points Won	6/13 (46%)	0/8 (0%)	6/21 (29%)
25/52 (48%)	12/17 (71%)	37/69 (54%)	Receiving Points Won	13/37 (35%)	2/14 (14%)	15/51 (29%)
1/3 (33%)	0/0 (0)	1/3 (33%)	Break Points Saved	4/6 (67%)	1/4 (25%)	5/10 (50%)
2/6 (33%)	3/4 (75%)	5/10 (50%)	Break Points Converted	2/3 (67%)	0/0 (0)	2/3 (67%)
49/89 (55%)	24/31 (77%)	73/120 (61%)	Total Points Won	40/89 (45%)	7/31 (23%)	47/120 (39%)

Set 1	ZHENG Qinwen	0	*0	1	*2	3	*4	4	*5	5	*5	5		7
Set i	PARK Sohyun	*1	2	*2	2		2	*3			5	*6	6	6(4)

Set 2	ZHENG Qinwen	*1	2	*3	4	*5	6	
Set 2	PARK Sohyun	0	*0	0	*0	0	*0	

Legend:

W Winner Server

Timing and Results provided by Bornan









杭州奥体中心网球中心

WED 27 SEP 2023







Match Statistics

技术统计

W	EALA Alex(4)	PHI	0	7	6
	OKAMURA Kyoka(11)	JPN	6	5	0
		Match duration: 2h27min	38min	1h18min	31min

HOC Tennis Centre CC

		A.I.				OKAMUD	A 1/	
	EALA	Alex				OKAMUR	А Куока	
Set 1	Set 2	Set 3	Total		Set 1	Set 2	Set 3	Total
1	2	0	3	Total Aces	1	0	0	1
0	1	0	1	Double Faults	0	3	3	6
12/18 (67%)	29/43 (67%)	6/16 (38%)	47/77 (61%)	1st Serve	16/25 (64%)	17/31 (55%)	4/16 (25%)	37/72 (51%)
4/12 (33%)	16/29 (55%)	5/6 (83%)	25/47 (53%)	Points Won on 1st Serve	9/16 (56%)	8/17 (47%)	1/4 (25%)	18/37 (49%)
6/6 (100%)	13/14 (93%)	10/10 (100%)	29/30 (97%)	2nd Serve	9/9 (100%)	11/14 (79%)	9/12 (75%)	29/35 (83%)
1/6 (17%)	8/13 (62%)	8/10 (80%)	17/29 (59%)	Points Won on 2nd Serve	7/9 (78%)	8/11 (73%)	2/9 (22%)	17/29 (59%)
5/18 (28%)	24/43 (56%)	13/16 (81%)	42/77 (55%)	Total Serve Points Won	16/25 (64%)	16/31 (52%)	3/16 (19%)	35/72 (49%)
7/16 (44%)	9/17 (53%)	3/4 (75%)	19/37 (51%)	Receiving 1st Points Won	8/12 (67%)	13/29 (45%)	1/6 (17%)	22/47 (47%)
2/9 (22%)	3/11 (27%)	7/9 (78%)	12/29 (41%)	Receiving 2nd Points Won	5/6 (83%)	5/13 (39%)	2/10 (20%)	12/29 (41%)
9/25 (36%)	15/31 (48%)	13/16 (81%)	37/72 (51%)	Receiving Points Won	13/18 (72%)	19/43 (44%)	3/16 (19%)	35/77 (46%)
0/3 (0%)	4/6 (67%)	3/3 (100%)	7/12 (58%)	Break Points Saved	0/0 (0)	0/3 (0%)	2/5 (40%)	2/8 (25%)
0/0 (0)	3/3 (100%)	3/5 (60%)	6/8 (75%)	Break Points Converted	3/3 (100%)	2/6 (33%)	0/3 (0%)	5/12 (42%)
14/43 (33%)	39/74 (53%)	26/32 (81%)	79/149 (53%)	Total Points Won	29/43 (67%)	35/74 (47%)	6/32 (19%)	70/149 (47%)

Set 1	EALA Alex	*0	0	*0	0	*0	0
Set i	OKAMURA Kyoka	1	*2	3	*4	5	*6

Set 2	EALA Alex	*0	0	*1	2	*2	3	*4	4	*5	5	*6	7
Set 2	OKAMURA Kyoka	1	*2	2	*2	3	*3		*4	4	*5	5	*5

Set 3	EALA Alex	*1	2	*3	4	*5	6
Sets	OKAMURA Kyoka	0	*0	0	*0	0	*0

Legend:

W Winner * Server

Timing and Results provided by Bornan

Report Created WED 27 SEP 2023 12:36



TENWSINGLES-----QFNL000200--_73A 1





杭州奥体中心网球中心

Women's Singles WED 27 SEP 2023



1/4决赛



Match Statistics

技术统计

	W	KAJI Haruka(6)	JPN	3	6	6
		RAINA Ankita Ravinderkrishan(3)	IND	6	4	4
Γ		•	Match duration: 2h53min	39min	58min	1h15min

HOC Tennis Centre C1

	KAJI H	laruka				RAINA A	Ankita R	
Set 1	Set 2	Set 3	Total		Set 1	Set 2	Set 3	Total
0	1	2	3	Total Aces	0	0	0	0
1	0	3	4	Double Faults	0	0	0	0
15/22 (68%)	17/27 (63%)	25/45 (56%)	57/94 (61%)	1st Serve	21/26 (81%)	23/30 (77%)	21/27 (78%)	65/83 (78%)
10/15 (67%)	11/17 (65%)	15/25 (60%)	36/57 (63%)	Points Won on 1st Serve	14/21 (67%)	10/23 (44%)	9/21 (43%)	33/65 (51%)
6/7 (86%)	10/10 (100%)	17/20 (85%)	33/37 (89%)	2nd Serve	5/5 (100%)	7/7 (100%)	6/6 (100%)	18/18 (100%)
2/6 (33%)	4/10 (40%)	9/17 (53%)	15/33 (46%)	Points Won on 2nd Serve	3/5 (60%)	3/7 (43%)	3/6 (50%)	9/18 (50%)
12/22 (55%)	15/27 (56%)	24/45 (53%)	51/94 (54%)	Total Serve Points Won	17/26 (65%)	13/30 (43%)	12/27 (44%)	42/83 (51%)
7/21 (33%)	13/23 (57%)	12/21 (57%)	32/65 (49%)	Receiving 1st Points Won	5/15 (33%)	6/17 (35%)	10/25 (40%)	21/57 (37%)
2/5 (40%)	4/7 (57%)	3/6 (50%)	9/18 (50%)	Receiving 2nd Points Won	4/6 (67%)	6/10 (60%)	8/17 (47%)	18/33 (55%)
9/26 (35%)	17/30 (57%)	15/27 (56%)	41/83 (49%)	Receiving Points Won	10/22 (46%)	12/27 (44%)	21/45 (47%)	43/94 (46%)
1/3 (33%)	0/2 (0%)	6/8 (75%)	7/13 (54%)	Break Points Saved	0/1 (0%)	1/4 (25%)	1/4 (25%)	2/9 (22%)
1/1 (100%)	3/4 (75%)	3/4 (75%)	7/9 (78%)	Break Points Converted	2/3 (67%)	2/2 (100%)	2/8 (25%)	6/13 (46%)
21/48 (44%)	32/57 (56%)	39/72 (54%)	92/177 (52%)	Total Points Won	27/48 (56%)	25/57 (44%)	33/72 (46%)	85/177 (48%)

Set 1	KAJI Haruka	0	*0	0	*0	0	*1	2	*3	3	
Set i	RAINA Ankita R	*1	2	*3	4	*5	5	*5	5	*6	
Set 2	KAJI Haruka	*1	2	*2	2	*3	4	*4	4	*5	6
Set 2	RAINA Ankita R	0	*0	1	*2	2	*2	3	*4	4	*4
Set 3	KAJI Haruka	*0	0	*1	2	*3	4	*5	5	*5	6
Set 3	RAINA Ankita R	1	*2	2	*2	2	*2	2	*3	4	*4

Legend:

W Winner Server









杭州奥体中心网球中心

WED 27 SEP 2023







Match Statistics

技术统计

	HAN Na Lae(5)	KOR	6(3)	3
w	ZHU Lin(2)	CHN	7	6
	•	Match duration: 1h44min	54min	49min

HOC Tennis Centre C1

	HAN Na	Lae			ZHU	Lin
Set 1	Set 2	Set 3 Total		Set 1	Set 2	Set 3 Total
0	0	0	Total Aces	2	0	2
1	2	3	Double Faults	0	0	0
25/40 (63%)	21/32 (66%)	46/72 (64%)	1st Serve	30/37 (81%)	28/41 (68%)	58/78 (74%)
18/25 (72%)	11/21 (52%)	29/46 (63%)	Points Won on 1st Serve	23/30 (77%)	16/28 (57%)	39/58 (67%)
14/15 (93%)	9/11 (82%)	23/26 (89%)	2nd Serve	7/7 (100%)	13/13 (100%)	20/20 (100%)
8/14 (57%)	4/9 (44%)	12/23 (52%)	Points Won on 2nd Serve	4/7 (57%)	6/13 (46%)	10/20 (50%)
26/40 (65%)	15/32 (47%)	41/72 (57%)	Total Serve Points Won	27/37 (73%)	22/41 (54%)	49/78 (63%)
7/30 (23%)	12/28 (43%)	19/58 (33%)	Receiving 1st Points Won	7/25 (28%)	10/21 (48%)	17/46 (37%)
3/7 (43%)	7/13 (54%)	10/20 (50%)	Receiving 2nd Points Won	6/14 (43%)	5/9 (56%)	11/23 (48%)
10/37 (27%)	19/41 (46%)	29/78 (37%)	Receiving Points Won	14/40 (35%)	17/32 (53%)	31/72 (43%)
1/2 (50%)	6/9 (67%)	7/11 (64%)	Break Points Saved	0/1 (0%)	5/7 (71%)	5/8 (63%)
1/1 (100%)	2/7 (29%)	3/8 (38%)	Break Points Converted	1/2 (50%)	3/9 (33%)	4/11 (36%)
36/77 (47%)	34/73 (47%)	70/150 (47%)	Total Points Won	41/77 (53%)	39/73 (53%)	80/150 (53%)

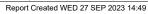
Set 1	HAN Na Lae	*1	1	*2	3	*3	3	*4	4	*5	5	*6	6	6(3)
Set i	ZHU Lin	0	*1	1	*1	2	*3	3	*4	4	*5	5	*6	7

Set 2	HAN Na Lae	1	*1	1	*1	1	*1	2	*3	3
Set 2	ZHU Lin	*0	1	*2	3	*4	5	*5	5	*6

Legend:

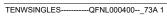
W Winner * Server

Timing and Results provided by Bornan





Page 1/1





杭州奥体中心网球中心

TUE 26 SEP 2023







Match Statistics

技术统计

W	ZHENG Qinwen(1)	CHN	6	6
	LEE Ya-hsuan(15)	TPE	0	2
		Match duration: 1h0min	29min	30min

HOC Tennis Centre C1

	ZHENG (Qinwen			LEE Ya	-hsuan
Set 1	Set 2	Set 3 Total		Set 1	Set 2	Set 3 Total
2	2	4	Total Aces	0	1	1
1	1	2	Double Faults	1	1	2
14/22 (64%)	12/21 (57%)	26/43 (61%)	1st Serve	14/22 (64%)	15/22 (68%)	29/44 (66%)
11/14 (79%)	9/12 (75%)	20/26 (77%)	Points Won on 1st Serve	6/14 (43%)	9/15 (60%)	15/29 (52%)
7/8 (88%)	8/9 (89%)	15/17 (88%)	2nd Serve	7/8 (88%)	6/7 (86%)	13/15 (87%)
4/7 (57%)	7/8 (88%)	11/15 (73%)	Points Won on 2nd Serve	2/7 (29%)	2/6 (33%)	4/13 (31%)
15/22 (68%)	16/21 (76%)	31/43 (72%)	Total Serve Points Won	8/22 (36%)	11/22 (50%)	19/44 (43%)
8/14 (57%)	6/15 (40%)	14/29 (48%)	Receiving 1st Points Won	3/14 (21%)	3/12 (25%)	6/26 (23%)
5/7 (71%)	4/6 (67%)	9/13 (69%)	Receiving 2nd Points Won	3/7 (43%)	1/8 (13%)	4/15 (27%)
14/22 (64%)	11/22 (50%)	25/44 (57%)	Receiving Points Won	7/22 (32%)	5/21 (24%)	12/43 (28%)
1/1 (100%)	0/0 (0)	1/1 (100%)	Break Points Saved	0/3 (0%)	2/4 (50%)	2/7 (29%)
3/3 (100%)	2/4 (50%)	5/7 (71%)	Break Points Converted	0/1 (0%)	0/0 (0)	0/1 (0%)
29/44 (66%)	27/43 (63%)	56/87 (64%)	Total Points Won	15/44 (34%)	16/43 (37%)	31/87 (36%)

Set 1	ZHENG Qinwen	1	*2		*4	5	*6
Set i	LEE Ya-hsuan	*0	0	*0	0	*0	0

Set 2	ZHENG Qinwen	0	*1	1	*2		*4	5	*6
Set 2	LEE Ya-hsuan	*1	1	*2	2	*2	2	*2	

Legend:

W Winner * Server







杭州奥体中心网球中心

Tennis M球 Women's Singles ϕ 子单打 Round 3

第三轮





MON 25 SEP 2023

Match Statistics

技术统计

W	PARK Sohyun(10)	KOR	6	6
	CHONG Eudice Wong(7)	HKG	3	3
		Match duration: 1h21min	40min	40min

HOC Tennis Centre C1


	PARK Sol	hyun			CHONG Eu	dice Wong
Set 1	Set 2	Set 3 Total		Set 1	Set 2	Set 3 Total
2	2	4	Total Aces	1	0	1
3	1	4	Double Faults	0	2	2
20/35 (57%)	16/21 (76%)	36/56 (64%)	1st Serve	16/22 (73%)	17/31 (55%)	33/53 (62%)
14/20 (70%)	11/16 (69%)	25/36 (69%)	Points Won on 1st Serve	9/16 (56%)	8/17 (47%)	17/33 (52%)
12/15 (80%)	4/5 (80%)	16/20 (80%)	2nd Serve	6/6 (100%)	12/14 (86%)	18/20 (90%)
6/12 (50%)	1/4 (25%)	7/16 (44%)	Points Won on 2nd Serve	3/6 (50%)	4/12 (33%)	7/18 (39%)
20/35 (57%)	12/21 (57%)	32/56 (57%)	Total Serve Points Won	12/22 (55%)	12/31 (39%)	24/53 (45%)
7/16 (44%)	9/17 (53%)	16/33 (49%)	Receiving 1st Points Won	6/20 (30%)	5/16 (31%)	11/36 (31%)
3/6 (50%)	8/12 (67%)	11/18 (61%)	Receiving 2nd Points Won	6/12 (50%)	3/4 (75%)	9/16 (56%)
10/22 (46%)	19/31 (61%)	29/53 (55%)	Receiving Points Won	15/35 (43%)	9/21 (43%)	24/56 (43%)
3/4 (75%)	2/4 (50%)	5/8 (63%)	Break Points Saved	1/3 (33%)	1/5 (20%)	2/8 (25%)
2/3 (67%)	4/5 (80%)	6/8 (75%)	Break Points Converted	1/4 (25%)	2/4 (50%)	3/8 (38%)
30/57 (53%)	31/52 (60%)	61/109 (56%)	Total Points Won	27/57 (47%)	21/52 (40%)	48/109 (44%)

Sot 1	PARK Sohyun	*1	2	*3	3	*3	4	*5	5	*6
Set 1	CHONG Eudice Wong	0	*0	0	*1	2	*2	2	*3	

Set 2	PARK Sohyun	1	*2	3	*3	3	*4	5	*5	6
Set 2	CHONG Eudice Wong	*0	0	*0	1	*2	2	*2	3	*3

Legend:

W Winner * Server









杭州奥体中心网球中心

TUE 26 SEP 2023







Match Statistics

技术统计

W	EALA Alex(4)	PHI	7	6
	BHOSALE Rutuja Sampatrao(13)	IND	6(5)	2
		Match duration: 1h51min	1h20min	31min

HOC Tennis Centre C4

	EALA .	Alex			BHOSALE	Rutuja S
Set 1	Set 2	Set 3 Total		Set 1	Set 2	Set 3 Total
3	0	3	Total Aces	2	0	2
5	2	7	Double Faults	4	1	5
28/45 (62%)	9/17 (53%)	37/62 (60%)	1st Serve	30/45 (67%)	18/27 (67%)	48/72 (67%)
20/28 (71%)	6/9 (67%)	26/37 (70%)	Points Won on 1st Serve	21/30 (70%)	10/18 (56%)	31/48 (65%)
12/17 (71%)	6/8 (75%)	18/25 (72%)	2nd Serve	11/15 (73%)	8/9 (89%)	19/24 (79%)
8/12 (67%)	6/6 (100%)	14/18 (78%)	Points Won on 2nd Serve	7/11 (64%)	1/8 (13%)	8/19 (42%)
28/45 (62%)	12/17 (71%)	40/62 (65%)	Total Serve Points Won	28/45 (62%)	11/27 (41%)	39/72 (54%)
9/30 (30%)	8/18 (44%)	17/48 (35%)	Receiving 1st Points Won	8/28 (29%)	3/9 (33%)	11/37 (30%)
4/11 (36%)	7/8 (88%)	11/19 (58%)	Receiving 2nd Points Won	4/12 (33%)	0/6 (0%)	4/18 (22%)
17/45 (38%)	16/27 (59%)	33/72 (46%)	Receiving Points Won	17/45 (38%)	5/17 (29%)	22/62 (36%)
0/1 (0%)	0/1 (0%)	0/2 (0%)	Break Points Saved	4/5 (80%)	3/6 (50%)	7/11 (64%)
1/5 (20%)	3/6 (50%)	4/11 (36%)	Break Points Converted	1/1 (100%)	1/1 (100%)	2/2 (100%)
45/90 (50%)	28/44 (64%)	73/134 (55%)	Total Points Won	45/90 (50%)	16/44 (36%)	61/134 (46%)

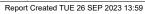
Set 4	EALA Alex	*1	1	*2	2 2	2 *	3	3	*3	4	*5	5	*6	6	7	
Set 1	BHOSALE Rutuja S	0	*1	,	**	2	2	*3	4	*4	4	*5	5	*6	6(5)	

Set 2	EALA Alex	0	*1	2	*2	*4	5	*6
Set 2	BHOSALE Rutuja S	*1	1	*1	2	 2	*2	

Legend:

W Winner * Server

Timing and Results provided by Bornan





TENWSINGLES-----8FNL000300--_73A 1





杭州奥体中心网球中心

TUE 26 SEP 2023

Tennis M球 Women's Singles ϕ 子单打 Round 3

第三轮





Match Statistics

技术统计

	W	OKAMURA Kyoka(11)	JPN	4	6	6
		TARARUDEE Lanlana(8)	THA	6	4	4
Ī		•	Match duration: 2h37min	52min	57min	48min

HOC Tennis Centre C1

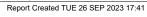
	OKAMUR	A Kyoka				TARARUDE	EE Lanlana	
Set 1	Set 2	Set 3	Total		Set 1	Set 2	Set 3	Total
1	0	0	1	Total Aces	2	3	0	5
3	0	1	4	Double Faults	1	1	1	3
35/46 (76%)	20/29 (69%)	16/29 (55%)	71/104 (68%)	1st Serve	14/27 (52%)	23/30 (77%)	19/30 (63%)	56/87 (64%)
22/35 (63%)	15/20 (75%)	14/16 (88%)	51/71 (72%)	Points Won on 1st Serve	9/14 (64%)	17/23 (74%)	13/19 (68%)	39/56 (70%)
8/11 (73%)	9/9 (100%)	12/13 (92%)	29/33 (88%)	2nd Serve	12/13 (92%)	6/7 (86%)	10/11 (91%)	28/31 (90%)
2/8 (25%)	6/9 (67%)	8/12 (67%)	16/29 (55%)	Points Won on 2nd Serve	8/12 (67%)	2/6 (33%)	6/10 (60%)	16/28 (57%)
24/46 (52%)	21/29 (72%)	22/29 (76%)	67/104 (64%)	Total Serve Points Won	17/27 (63%)	19/30 (63%)	19/30 (63%)	55/87 (63%)
5/14 (36%)	6/23 (26%)	6/19 (32%)	17/56 (30%)	Receiving 1st Points Won	13/35 (37%)	5/20 (25%)	2/16 (13%)	20/71 (28%)
4/12 (33%)	4/6 (67%)	4/10 (40%)	12/28 (43%)	Receiving 2nd Points Won	6/8 (75%)	3/9 (33%)	4/12 (33%)	13/29 (45%)
10/27 (37%)	11/30 (37%)	11/30 (37%)	32/87 (37%)	Receiving Points Won	22/46 (48%)	8/29 (28%)	7/29 (24%)	37/104 (36%)
6/8 (75%)	1/1 (100%)	1/1 (100%)	8/10 (80%)	Break Points Saved	1/2 (50%)	2/3 (67%)	2/3 (67%)	5/8 (63%)
1/2 (50%)	1/3 (33%)	1/3 (33%)	3/8 (38%)	Break Points Converted	2/8 (25%)	0/1 (0%)	0/1 (0%)	2/10 (20%)
34/73 (47%)	32/59 (54%)	33/59 (56%)	99/191 (52%)	Total Points Won	39/73 (53%)	27/59 (46%)	26/59 (44%)	92/191 (48%)

Set 1	OKAMURA Kyoka	0	*1	1	*2	2	*3	4	*4	4	*4
Set i	TARARUDEE Lanlana	*1	1	*2	2	*3	3	*3	4	*5	6
							-			-	
S-4.2	OKAMURA Kyoka	0	*1	1	*2	3	*4	4	*5	5	*6
Set 2	TARARUDEE Lanlana	*1	1	*2	2	*2	2	*3	3	*4	4
	•			-	-	-	-	-		-	
Set 3	OKAMURA Kyoka	1	*2	2	*3	3	*4	4	*5	5	*6
Set 3	TARARUDEE Lanlana	*0	0	*1	1	*2	2	*3	3	*4	4

Legend:

W Winner * Server

Timing and Results provided by Bornan





TENWSINGLES-----8FNL000400--_73A 1



Page 1/1



杭州奥体中心网球中心

TUE 26 SEP 2023



第三轮





Match Statistics

技术统计

W	KAJI Haruka(6)	JPN	6	6
	GARLAND Joanna Jessie(12)	TPE	1	3
	•	Match duration: 1h40min	46min	54min

HOC Tennis Centre C1

	KAJI Ha	aruka			GARLAND Jo	panna Jessie
Set 1	Set 2	Set 3 Total		Set 1	Set 2	Set 3 Total
0	2	2	Total Aces	0	0	0
0	0	0	Double Faults	2	1	3
14/20 (70%)	17/27 (63%)	31/47 (66%)	1st Serve	15/26 (58%)	31/44 (71%)	46/70 (66%)
8/14 (57%)	13/17 (77%)	21/31 (68%)	Points Won on 1st Serve	7/15 (47%)	15/31 (48%)	22/46 (48%)
6/6 (100%)	10/10 (100%)	16/16 (100%)	2nd Serve	9/11 (82%)	12/13 (92%)	21/24 (88%)
5/6 (83%)	5/10 (50%)	10/16 (63%)	Points Won on 2nd Serve	3/9 (33%)	7/12 (58%)	10/21 (48%)
13/20 (65%)	18/27 (67%)	31/47 (66%)	Total Serve Points Won	10/26 (39%)	22/44 (50%)	32/70 (46%)
8/15 (53%)	16/31 (52%)	24/46 (52%)	Receiving 1st Points Won	6/14 (43%)	4/17 (24%)	10/31 (32%)
6/9 (67%)	5/12 (42%)	11/21 (52%)	Receiving 2nd Points Won	1/6 (17%)	5/10 (50%)	6/16 (38%)
16/26 (62%)	22/44 (50%)	38/70 (54%)	Receiving Points Won	7/20 (35%)	9/27 (33%)	16/47 (34%)
2/2 (100%)	1/2 (50%)	3/4 (75%)	Break Points Saved	4/7 (57%)	6/8 (75%)	10/15 (67%)
3/7 (43%)	2/8 (25%)	5/15 (33%)	Break Points Converted	0/2 (0%)	1/2 (50%)	1/4 (25%)
29/46 (63%)	40/71 (56%)	69/117 (59%)	Total Points Won	17/46 (37%)	31/71 (44%)	48/117 (41%)

Set 1	KAJI Haruka	1	*2	3	*4	4	*5	6	
Set 1	GARLAND Joanna Jessie	*0	0	*0	0	*1	1	*1	

Set 2	KAJI Haruka	*0	1	*2	3	*4	4	*5	5	*6
Jet 2	GARLAND Joanna Jessie	1	*1	1	*1	1	*2	2	*3	

Legend:

W Winner * Server

Timing and Results provided by Bornan

Report Created TUE 26 SEP 2023 11:57



TENWSINGLES-----8FNL000500--_73A 1





杭州奥体中心网球中心

TUE 26 SEP 2023







Match Statistics

技术统计

	KARUNARATNE Adithya Patali(14) HK0	G	1	2
w	RAINA Ankita Ravinderkrishan(3) IND)	6	6
	Match duration: 1h34	lmin	53min	41min

HOC Tennis Centre C3

	KARUNARATI	NE Adithya P			RAINA A	Ankita R
Set 1	Set 2	Set 3 Total		Set 1	Set 2	Set 3 Total
0	0	0	Total Aces	0	3	3
0	0	0	Double Faults	0	1	1
15/29 (52%)	11/19 (58%)	26/48 (54%)	1st Serve	16/21 (76%)	21/28 (75%)	37/49 (76%)
9/15 (60%)	5/11 (46%)	14/26 (54%)	Points Won on 1st Serve	12/16 (75%)	14/21 (67%)	26/37 (70%)
14/14 (100%)	8/8 (100%)	22/22 (100%)	2nd Serve	5/5 (100%)	6/7 (86%)	11/12 (92%)
4/14 (29%)	1/8 (13%)	5/22 (23%)	Points Won on 2nd Serve	4/5 (80%)	2/6 (33%)	6/11 (55%)
13/29 (45%)	6/19 (32%)	19/48 (40%)	Total Serve Points Won	16/21 (76%)	16/28 (57%)	32/49 (65%)
4/16 (25%)	7/21 (33%)	11/37 (30%)	Receiving 1st Points Won	6/15 (40%)	6/11 (55%)	12/26 (46%)
1/5 (20%)	4/6 (67%)	5/11 (46%)	Receiving 2nd Points Won	10/14 (71%)	7/8 (88%)	17/22 (77%)
5/21 (24%)	12/28 (43%)	17/49 (35%)	Receiving Points Won	16/29 (55%)	13/19 (68%)	29/48 (60%)
2/4 (50%)	0/3 (0%)	2/7 (29%)	Break Points Saved	0/0 (0)	4/5 (80%)	4/5 (80%)
0/0 (0)	1/5 (20%)	1/5 (20%)	Break Points Converted	2/4 (50%)	3/3 (100%)	5/7 (71%)
18/50 (36%)	18/47 (38%)	36/97 (37%)	Total Points Won	32/50 (64%)	29/47 (62%)	61/97 (63%)

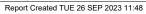
Set 1	KARUNARATNE Adithya P	0	*1	1	*1	1	*1	1
Set i	RAINA Ankita R	*1	1	*2	3		5	*6

Sot 2	KARUNARATNE Adithya P	*0	1	*1	1	*2	2	*2	2
3612	RAINA Ankita R	1	*1	2	*3	3	*4	5	*6

Legend:

W Winner * Server

Timing and Results provided by Bornan





TENWSINGLES-----8FNL000600--_73A 1





杭州奥体中心网球中心

TUE 26 SEP 2023



第三轮





Match Statistics

技术统计

W	HAN Na Lae(5)	KOR	1	6	7
	SAWANGKAEW Mananchaya(9)	THA	6	2	5
		Match duration: 2h12min	29min	49min	53min

HOC Tennis Centre C2

	HAN N	la Lae			:	SAWANGKAEV	V Mananchaya	
Set 1	Set 2	Set 3	Total		Set 1	Set 2	Set 3	Total
0	1	0	1	Total Aces	1	0	1	2
1	2	1	4	Double Faults	1	2	2	5
17/24 (71%)	19/36 (53%)	26/36 (72%)	62/96 (65%)	1st Serve	8/20 (40%)	13/24 (54%)	20/37 (54%)	41/81 (51%)
7/17 (41%)	10/19 (53%)	18/26 (69%)	35/62 (57%)	Points Won on 1st Serve	7/8 (88%)	4/13 (31%)	15/20 (75%)	26/41 (63%)
6/7 (86%)	15/17 (88%)	9/10 (90%)	30/34 (88%)	2nd Serve	11/12 (92%)	9/11 (82%)	15/17 (88%)	35/40 (88%)
3/6 (50%)	10/15 (67%)	8/9 (89%)	21/30 (70%)	Points Won on 2nd Serve	7/11 (64%)	5/9 (56%)	9/15 (60%)	21/35 (60%)
10/24 (42%)	20/36 (56%)	26/36 (72%)	56/96 (58%)	Total Serve Points Won	14/20 (70%)	9/24 (38%)	24/37 (65%)	47/81 (58%)
1/8 (13%)	9/13 (69%)	5/20 (25%)	15/41 (37%)	Receiving 1st Points Won	10/17 (59%)	9/19 (47%)	8/26 (31%)	27/62 (44%)
4/11 (36%)	4/9 (44%)	6/15 (40%)	14/35 (40%)	Receiving 2nd Points Won	3/6 (50%)	5/15 (33%)	1/9 (11%)	9/30 (30%)
6/20 (30%)	15/24 (63%)	13/37 (35%)	34/81 (42%)	Receiving Points Won	14/24 (58%)	16/36 (44%)	10/36 (28%)	40/96 (42%)
0/3 (0%)	7/8 (88%)	0/0 (0)	7/11 (64%)	Break Points Saved	2/2 (100%)	1/4 (25%)	2/3 (67%)	5/9 (56%)
0/2 (0%)	3/4 (75%)	1/3 (33%)	4/9 (44%)	Break Points Converted	3/3 (100%)	1/8 (13%)	0/0 (0)	4/11 (36%)
16/44 (36%)	35/60 (58%)	39/73 (53%)	90/177 (51%)	Total Points Won	28/44 (64%)	25/60 (42%)	34/73 (47%)	87/177 (49%)

Set 1	HAN Na Lae	*0	0	*1	1	*1	1	*1
Set 1	SAWANGKAEW Mananchaya	1	*2	2	*3		*5	6

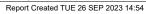
Set 2	HAN Na Lae	1	*1	2	*3	3	*4	5	*6
Set 2	SAWANGKAEW Mananchaya	*0	1	*1	1	*2	2	*2	2

Set 3	HAN Na Lae	0	*1	1	*2	2	*3	*4	4	*5	6	*7
Set 3	SAWANGKAEW Mananchaya	*1	1	*2	2	*3		4	*5	5	*5	5

Legend:

W Winner * Server

Timing and Results provided by Bornan





TENWSINGLES-----8FNL000700--_73A 1





杭州奥体中心网球中心

Tennis 网球 Women's Singles 女子单打 Round 3 第三轮





TUE 26 SEP 2023

Match Statistics

技术统计

	TJEN Janice	INA	3	0
W	ZHU Lin(2)	CHN	6	6
	•	Match duration: 59min	36min	23min

HOC Tennis Centre CC

	TJEN J	anice			ZHU	Lin
Set 1	Set 2	Set 3 Total		Set 1	Set 2	Set 3 Total
1	0	1	Total Aces	0	2	2
1	1	2	Double Faults	0	0	0
20/32 (63%)	13/19 (68%)	33/51 (65%)	1st Serve	12/19 (63%)	12/15 (80%)	24/34 (71%)
12/20 (60%)	5/13 (39%)	17/33 (52%)	Points Won on 1st Serve	7/12 (58%)	9/12 (75%)	16/24 (67%)
11/12 (92%)	5/6 (83%)	16/18 (89%)	2nd Serve	7/7 (100%)	3/3 (100%)	10/10 (100%)
3/11 (27%)	1/5 (20%)	4/16 (25%)	Points Won on 2nd Serve	5/7 (71%)	3/3 (100%)	8/10 (80%)
15/32 (47%)	6/19 (32%)	21/51 (41%)	Total Serve Points Won	12/19 (63%)	12/15 (80%)	24/34 (71%)
5/12 (42%)	3/12 (25%)	8/24 (33%)	Receiving 1st Points Won	8/20 (40%)	8/13 (62%)	16/33 (49%)
2/7 (29%)	0/3 (0%)	2/10 (20%)	Receiving 2nd Points Won	8/11 (73%)	4/5 (80%)	12/16 (75%)
7/19 (37%)	3/15 (20%)	10/34 (29%)	Receiving Points Won	17/32 (53%)	13/19 (68%)	30/51 (59%)
2/5 (40%)	1/4 (25%)	3/9 (33%)	Break Points Saved	0/1 (0%)	0/0 (0)	0/1 (0%)
1/1 (100%)	0/0 (0)	1/1 (100%)	Break Points Converted	3/5 (60%)	3/4 (75%)	6/9 (67%)
22/51 (43%)	9/34 (27%)	31/85 (37%)	Total Points Won	29/51 (57%)	25/34 (74%)	54/85 (64%)

Set 1	TJEN Janice	*1	1	*1	1	*2	3	*3		
Jet 1	ZHU Lin	0	*1	2	*3	3	*3	4	*5	6

Set 2	TJEN Janice	0	*0	0	*0	0	*0
Set 2	ZHU Lin	*1	2	*3	4	*5	6

Legend:

W Winner * Server

Timing and Results provided by Bornan





TENWSINGLES-----8FNL000800--_73A 1





杭州奥体中心网球中心

Tennis $_{
m M球}$ Women's Singles $_{
m \Delta7917}$ Round 2

第二轮





MON 25 SEP 2023

Match Statistics

技术统计

W	ZHENG Qinwen(1)	CHN	6	6
	CHOGSOMJAV Maralgoo	MGL	0	0
		Match duration: 59min	28min	30min

HOC Tennis Centre CC

	ZHENG (Qinwen			CHOGSOMJA	AV Maralgoo
Set 1	Set 2	Set 3 Total		Set 1	Set 2	Set 3 Total
3	4	7	Total Aces	0	0	0
0	1	1	Double Faults	0	1	1
11/15 (73%)	12/16 (75%)	23/31 (74%)	1st Serve	11/17 (65%)	12/22 (55%)	23/39 (59%)
9/11 (82%)	10/12 (83%)	19/23 (83%)	Points Won on 1st Serve	5/11 (46%)	5/12 (42%)	10/23 (44%)
4/4 (100%)	3/4 (75%)	7/8 (88%)	2nd Serve	6/6 (100%)	9/10 (90%)	15/16 (94%)
3/4 (75%)	3/3 (100%)	6/7 (86%)	Points Won on 2nd Serve	0/6 (0%)	2/9 (22%)	2/15 (13%)
12/15 (80%)	13/16 (81%)	25/31 (81%)	Total Serve Points Won	5/17 (29%)	7/22 (32%)	12/39 (31%)
6/11 (55%)	7/12 (58%)	13/23 (57%)	Receiving 1st Points Won	2/11 (18%)	2/12 (17%)	4/23 (17%)
6/6 (100%)	7/9 (78%)	13/15 (87%)	Receiving 2nd Points Won	1/4 (25%)	0/3 (0%)	1/7 (14%)
12/17 (71%)	15/22 (68%)	27/39 (69%)	Receiving Points Won	3/15 (20%)	3/16 (19%)	6/31 (19%)
0/0 (0)	1/1 (100%)	1/1 (100%)	Break Points Saved	0/3 (0%)	2/5 (40%)	2/8 (25%)
3/3 (100%)	3/5 (60%)	6/8 (75%)	Break Points Converted	0/0 (0)	0/1 (0%)	0/1 (0%)
24/32 (75%)	28/38 (74%)	52/70 (74%)	Total Points Won	8/32 (25%)	10/38 (26%)	18/70 (26%)

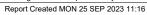
Set 1	ZHENG Qinwen	1	*2	3	*4	5	*6
Set i	CHOGSOMJAV Maralgoo	*0	0	*0	0	*0	0

Sot 2	ZHENG Qinwen	1	*2	3	*4	5	*6
Set 2	CHOGSOMJAV Maralgoo	*0	0	*0	0	*0	0

Legend:

W Winner * Server

Timing and Results provided by Bornan







TENWSINGLES------R32-000100--_73A 1





杭州奥体中心网球中心

MON 25 SEP 2023







Match Statistics

技术统计

	YULDASHEVA Sevil	UZB	3	3
W	LEE Ya-hsuan(15)	TPE	6	6
		Match duration: 1h20min	45min	34min

HOC Tennis Centre C6

	YULDASHE	VA Sevil			LEE Ya	-hsuan
Set 1	Set 2	Set 3 Total		Set 1	Set 2	Set 3 Total
3	1	4	Total Aces	0	0	0
0	2	2	Double Faults	2	1	3
18/40 (45%)	11/25 (44%)	29/65 (45%)	1st Serve	11/20 (55%)	22/31 (71%)	33/51 (65%)
9/18 (50%)	8/11 (73%)	17/29 (59%)	Points Won on 1st Serve	8/11 (73%)	17/22 (77%)	25/33 (76%)
22/22 (100%)	12/14 (86%)	34/36 (94%)	2nd Serve	7/9 (78%)	8/9 (89%)	15/18 (83%)
9/22 (41%)	6/12 (50%)	15/34 (44%)	Points Won on 2nd Serve	4/7 (57%)	5/8 (63%)	9/15 (60%)
18/40 (45%)	14/25 (56%)	32/65 (49%)	Total Serve Points Won	12/20 (60%)	22/31 (71%)	34/51 (67%)
3/11 (27%)	5/22 (23%)	8/33 (24%)	Receiving 1st Points Won	9/18 (50%)	3/11 (27%)	12/29 (41%)
3/7 (43%)	3/8 (38%)	6/15 (40%)	Receiving 2nd Points Won	13/22 (59%)	6/12 (50%)	19/34 (56%)
8/20 (40%)	9/31 (29%)	17/51 (33%)	Receiving Points Won	22/40 (55%)	11/25 (44%)	33/65 (51%)
6/9 (67%)	0/1 (0%)	6/10 (60%)	Break Points Saved	0/1 (0%)	0/0 (0)	0/1 (0%)
1/1 (100%)	0/0 (0)	1/1 (100%)	Break Points Converted	3/9 (33%)	1/1 (100%)	4/10 (40%)
26/60 (43%)	23/56 (41%)	49/116 (42%)	Total Points Won	34/60 (57%)	33/56 (59%)	67/116 (58%)

Set 1	YULDASHEVA Sevil	*0	0	*0	1	*2	2	*3	3	
Set i	LEE Ya-hsuan	1	*2	3	*3	3	*4	4	*5	

Set 2	YULDASHEVA Sevil	0	*1	1	*2	2	*2	2	*3	3
Set 2	LEE Ya-hsuan	*1	1	*2	2	*3	4	*5	5	*6

Legend:

W Winner * Server

Timing and Results provided by Bornan

Report Created MON 25 SEP 2023 11:37





TENWSINGLES-----R32-000200--_73A 1



杭州奥体中心网球中心

SUN 24 SEP 2023



第二轮





Match Statistics

技术统计

W	PARK Sohyun(10)	KOR	6	6
	RANA Mahika	NEP	0	1
		Match duration: 50min	27min	22min

HOC Tennis Centre C3

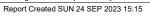
	PARK S	Sohyun			RANA I	Mahika
Set 1	Set 2	Set 3 Total		Set 1	Set 2	Set 3 Total
1	1	2	Total Aces	0	0	0
0	2	2	Double Faults	3	1	4
9/17 (53%)	11/21 (52%)	20/38 (53%)	1st Serve	14/24 (58%)	9/13 (69%)	23/37 (62%)
7/9 (78%)	10/11 (91%)	17/20 (85%)	Points Won on 1st Serve	7/14 (50%)	3/9 (33%)	10/23 (44%)
8/8 (100%)	8/10 (80%)	16/18 (89%)	2nd Serve	7/10 (70%)	3/4 (75%)	10/14 (71%)
5/8 (63%)	6/8 (75%)	11/16 (69%)	Points Won on 2nd Serve	1/7 (14%)	2/3 (67%)	3/10 (30%)
12/17 (71%)	16/21 (76%)	28/38 (74%)	Total Serve Points Won	8/24 (33%)	5/13 (39%)	13/37 (35%)
7/14 (50%)	6/9 (67%)	13/23 (57%)	Receiving 1st Points Won	2/9 (22%)	1/11 (9%)	3/20 (15%)
6/7 (86%)	1/3 (33%)	7/10 (70%)	Receiving 2nd Points Won	3/8 (38%)	2/8 (25%)	5/16 (31%)
16/24 (67%)	8/13 (62%)	24/37 (65%)	Receiving Points Won	5/17 (29%)	5/21 (24%)	10/38 (26%)
0/0 (0)	0/0 (0)	0/0 (0)	Break Points Saved	1/4 (25%)	1/3 (33%)	2/7 (29%)
3/4 (75%)	2/3 (67%)	5/7 (71%)	Break Points Converted	0/0 (0)	0/0 (0)	0/0 (0)
28/41 (68%)	24/34 (71%)	52/75 (69%)	Total Points Won	13/41 (32%)	10/34 (29%)	23/75 (31%)

Sot 1	PARK Sohyun	*1	2	*3	4	*5	6
Jeli	RANA Mahika	0	*0	0	*0	0	*0

Set 2	PARK Sohyun	*1	2	*3	4	*5	5	*6
3et 2	RANA Mahika	0	*0	0	*0	0	*1	1

Legend:

W Winner * Server









杭州奥体中心网球中心

SUN 24 SEP 2023







Match Statistics

技术统计

	GUMULYA Beatrice	INA	2	0
W	CHONG Eudice Wong(7)	HKG	6	6
		Match duration: 1h15min	33min	41min

HOC Tennis Centre C9

	GUMULYA	Beatrice			CHONG Eu	dice Wong
Set 1	Set 2	Set 3 Total		Set 1	Set 2	Set 3 Total
2	0	2	Total Aces	0	1	1
4	1	5	Double Faults	1	2	3
10/24 (42%)	9/28 (32%)	19/52 (37%)	1st Serve	11/19 (58%)	16/26 (62%)	27/45 (60%)
7/10 (70%)	5/9 (56%)	12/19 (63%)	Points Won on 1st Serve	10/11 (91%)	9/16 (56%)	19/27 (70%)
10/14 (71%)	18/19 (95%)	28/33 (85%)	2nd Serve	7/8 (88%)	8/10 (80%)	15/18 (83%)
5/10 (50%)	6/18 (33%)	11/28 (39%)	Points Won on 2nd Serve	6/7 (86%)	7/8 (88%)	13/15 (87%)
12/24 (50%)	11/28 (39%)	23/52 (44%)	Total Serve Points Won	16/19 (84%)	16/26 (62%)	32/45 (71%)
1/11 (9%)	7/16 (44%)	8/27 (30%)	Receiving 1st Points Won	3/10 (30%)	4/9 (44%)	7/19 (37%)
1/7 (14%)	1/8 (13%)	2/15 (13%)	Receiving 2nd Points Won	5/10 (50%)	12/18 (67%)	17/28 (61%)
3/19 (16%)	10/26 (39%)	13/45 (29%)	Receiving Points Won	12/24 (50%)	17/28 (61%)	29/52 (56%)
0/2 (0%)	3/6 (50%)	3/8 (38%)	Break Points Saved	0/0 (0)	1/1 (100%)	1/1 (100%)
0/0 (0)	0/1 (0%)	0/1 (0%)	Break Points Converted	2/2 (100%)	3/6 (50%)	5/8 (63%)
15/43 (35%)	21/54 (39%)	36/97 (37%)	Total Points Won	28/43 (65%)	33/54 (61%)	61/97 (63%)

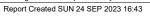
Set 1	GUMULYA Beatrice	*0	0	*1	1	*1	1	*2	2
Set 1	CHONG Eudice Wong	1	*2		*3	4	*5	5	*6

Set 2	GUMULYA Beatrice	*0	0	*0	0	*0	0	
Set 2	CHONG Eudice Wong	1	*2	3	*4	5	*6	

Legend:

W Winner Server

Timing and Results provided by Bornan





TENWSINGLES------R32-000400--_73A 1







杭州奥体中心网球中心

MON 25 SEP 2023







Match Statistics

技术统计

W	EALA Alex(4)	PHI	6	6
	KHAN Sarah Ibrahim	PAK	0	0
		Match duration: 39min	20min	19min

HOC Tennis Centre C5

	EALA	Alex			KHAN Sara	ah Ibrahim
Set 1	Set 2	Set 3 Total		Set 1	Set 2	Set 3 Total
3	2	5	Total Aces	0	0	0
2	0	2	Double Faults	3	0	3
5/14 (36%)	6/12 (50%)	11/26 (42%)	1st Serve	7/13 (54%)	7/15 (47%)	14/28 (50%)
5/5 (100%)	6/6 (100%)	11/11 (100%)	Points Won on 1st Serve	1/7 (14%)	1/7 (14%)	2/14 (14%)
7/9 (78%)	6/6 (100%)	13/15 (87%)	2nd Serve	3/6 (50%)	8/8 (100%)	11/14 (79%)
7/7 (100%)	6/6 (100%)	13/13 (100%)	Points Won on 2nd Serve	0/3 (0%)	2/8 (25%)	2/11 (18%)
12/14 (86%)	12/12 (100%)	24/26 (92%)	Total Serve Points Won	1/13 (8%)	3/15 (20%)	4/28 (14%)
6/7 (86%)	6/7 (86%)	12/14 (86%)	Receiving 1st Points Won	0/5 (0%)	0/6 (0%)	0/11 (0%)
3/3 (100%)	6/8 (75%)	9/11 (82%)	Receiving 2nd Points Won	0/7 (0%)	0/6 (0%)	0/13 (0%)
12/13 (92%)	12/15 (80%)	24/28 (86%)	Receiving Points Won	2/14 (14%)	0/12 (0%)	2/26 (8%)
0/0 (0)	0/0 (0)	0/0 (0)	Break Points Saved	0/3 (0%)	2/5 (40%)	2/8 (25%)
3/3 (100%)	3/5 (60%)	6/8 (75%)	Break Points Converted	0/0 (0)	0/0 (0)	0/0 (0)
24/27 (89%)	24/27 (89%)	48/54 (89%)	Total Points Won	3/27 (11%)	3/27 (11%)	6/54 (11%)

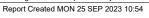
Set 1	EALA Alex	1	*2	3	*4	5	*6
Set i	KHAN Sarah Ibrahim	*0	0	*0	0	*0	0

Set 2	EALA Alex	1	*2	3	*4	5	*6
	KHAN Sarah Ibrahim	*0	0	*0	0	*0	0

Legend:

W Winner * Server

Timing and Results provided by Bornan







Page 1/1



杭州奥体中心网球中心

Tennis $_{\rm MJ}$ Women's Singles $_{\rm 4741}$ Round 2

第二轮





MON 25 SEP 2023

Match Statistics

技术统计

	SAGANDYKOVA Aruzhan		KAZ	6(2)	2
w	BHOSALE Rutuja Sampatrao(13)		IND	7	6
	•	Match duration:	2h1min	1h16min	45min

HOC Tennis Centre C4

	SAGANDYKO	VA Aruzhan			BHOSALE	Rutuja S
Set 1	Set 2	Set 3 Total		Set 1	Set 2	Set 3 Total
0	0	0	Total Aces	0	0	0
0	1	1	Double Faults	1	3	4
24/36 (67%)	19/25 (76%)	43/61 (71%)	1st Serve	35/52 (67%)	22/38 (58%)	57/90 (63%)
14/24 (58%)	11/19 (58%)	25/43 (58%)	Points Won on 1st Serve	27/35 (77%)	14/22 (64%)	41/57 (72%)
12/12 (100%)	5/6 (83%)	17/18 (94%)	2nd Serve	16/17 (94%)	13/16 (81%)	29/33 (88%)
8/12 (67%)	0/5 (0%)	8/17 (47%)	Points Won on 2nd Serve	6/16 (38%)	8/13 (62%)	14/29 (48%)
22/36 (61%)	11/25 (44%)	33/61 (54%)	Total Serve Points Won	33/52 (64%)	22/38 (58%)	55/90 (61%)
8/35 (23%)	8/22 (36%)	16/57 (28%)	Receiving 1st Points Won	10/24 (42%)	8/19 (42%)	18/43 (42%)
10/16 (63%)	5/13 (39%)	15/29 (52%)	Receiving 2nd Points Won	4/12 (33%)	5/5 (100%)	9/17 (53%)
19/52 (37%)	16/38 (42%)	35/90 (39%)	Receiving Points Won	14/36 (39%)	14/25 (56%)	28/61 (46%)
1/2 (50%)	3/6 (50%)	4/8 (50%)	Break Points Saved	2/3 (67%)	2/3 (67%)	4/6 (67%)
1/3 (33%)	1/3 (33%)	2/6 (33%)	Break Points Converted	1/2 (50%)	3/6 (50%)	4/8 (50%)
41/88 (47%)	27/63 (43%)	68/151 (45%)	Total Points Won	47/88 (53%)	36/63 (57%)	83/151 (55%)

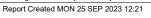
Set 1	SAGANDYKOVA Aruzhan	1	*2	2	*2	2	*3	3	*4	4	*5	5	*6	6(2)
Set i	BHOSALE Rutuja S	*0	0	*1	2	*3	3		4	*5	5	*6	6	7

Set 2	SAGANDYKOVA Aruzhan	*0	1	*1	1	*2	2	*2	
Set 2	BHOSALE Rutuja S	1	*1	2	*3		*4	5	*6

Legend:

W Winner * Server

Timing and Results provided by Bornan





Page 1/1



TENWSINGLES------R32-000600--_73A 1



杭州奥体中心网球中心

SUN 24 SEP 2023







Match Statistics

技术统计

W	OKAMURA Kyoka(11)	JPN	6	3	6
	LY-NGUYEN Savanna	VIE	2	6	4
		Match duration: 2h35min	43min	55min	55min

HOC Tennis Centre CC

	OKAMUR	RA Kyoka				LY-NGUYE	N Savanna	
Set 1	Set 2	Set 3	Total		Set 1	Set 2	Set 3	Total
1	0	0	1	Total Aces	1	0	0	1
2	3	0	5	Double Faults	2	2	4	8
18/24 (75%)	14/26 (54%)	21/28 (75%)	53/78 (68%)	1st Serve	14/27 (52%)	20/33 (61%)	26/40 (65%)	60/100 (60%)
14/18 (78%)	8/14 (57%)	11/21 (52%)	33/53 (62%)	Points Won on 1st Serve	9/14 (64%)	17/20 (85%)	15/26 (58%)	41/60 (68%)
4/6 (67%)	9/12 (75%)	7/7 (100%)	20/25 (80%)	2nd Serve	11/13 (85%)	11/13 (85%)	10/14 (71%)	32/40 (80%)
3/4 (75%)	5/9 (56%)	3/7 (43%)	11/20 (55%)	Points Won on 2nd Serve	5/11 (46%)	2/11 (18%)	4/10 (40%)	11/32 (34%)
17/24 (71%)	13/26 (50%)	14/28 (50%)	44/78 (56%)	Total Serve Points Won	14/27 (52%)	19/33 (58%)	19/40 (48%)	52/100 (52%)
5/14 (36%)	3/20 (15%)	11/26 (42%)	19/60 (32%)	Receiving 1st Points Won	4/18 (22%)	6/14 (43%)	10/21 (48%)	20/53 (38%)
6/11 (55%)	9/11 (82%)	6/10 (60%)	21/32 (66%)	Receiving 2nd Points Won	1/4 (25%)	4/9 (44%)	4/7 (57%)	9/20 (45%)
13/27 (48%)	14/33 (42%)	21/40 (53%)	48/100 (48%)	Receiving Points Won	7/24 (29%)	13/26 (50%)	14/28 (50%)	34/78 (44%)
0/0 (0)	1/3 (33%)	2/4 (50%)	3/7 (43%)	Break Points Saved	4/6 (67%)	4/5 (80%)	5/8 (63%)	13/19 (68%)
2/6 (33%)	1/5 (20%)	3/8 (38%)	6/19 (32%)	Break Points Converted	0/0 (0)	2/3 (67%)	2/4 (50%)	4/7 (57%)
30/51 (59%)	27/59 (46%)	35/68 (52%)	92/178 (52%)	Total Points Won	21/51 (41%)	32/59 (54%)	33/68 (49%)	86/178 (48%)

Set 1	OKAMURA Kyoka	0	*1	2	*3	4	*5	5	*6		
Jet 1	LY-NGUYEN Savanna	*1	1	*1	1	*1	1	*2	2		
Set 2	OKAMURA Kyoka	0	*1	2	*2	2	*2	2	*3	3	
Set 2	LY-NGUYEN Savanna	*1	1	*1	2	*3	4	*5	5	*6	
Set 3	OKAMURA Kyoka	*1	1	*1	1	*1	2	*3	4	*5	6
Set 3	LY-NGUYEN Savanna	0	*1	2	*3	4	*4	4	*4	4	*4

Legend:

W Winner Server

Timing and Results provided by Bornan Report Created SUN 24 SEP 2023 14:49







TENWSINGLES------R32-000700--_73A 1



杭州奥体中心网球中心







SUN 24 SEP 2023

Match Statistics

技术统计

	LAU Jamie	MAC	2	0
W	TARARUDEE Lanlana(8)	THA	6	6
		Match duration: 1h3min	43min	20min

HOC Tennis Centre C5

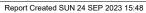
	LAU Jar	mie			EE Lanlana	
Set 1	Set 2	Set 3 Total		Set 1	Set 2	Set 3 Total
0	0	0	Total Aces	1	4	5
3	4	7	Double Faults	1	1	2
14/26 (54%)	11/19 (58%)	25/45 (56%)	1st Serve	15/27 (56%)	7/13 (54%)	22/40 (55%)
8/14 (57%)	5/11 (46%)	13/25 (52%)	Points Won on 1st Serve	11/15 (73%)	7/7 (100%)	18/22 (82%)
9/12 (75%)	4/8 (50%)	13/20 (65%)	2nd Serve	11/12 (92%)	5/6 (83%)	16/18 (89%)
5/9 (56%)	0/4 (0%)	5/13 (39%)	Points Won on 2nd Serve	7/11 (64%)	5/5 (100%)	12/16 (75%)
13/26 (50%)	5/19 (26%)	18/45 (40%)	Total Serve Points Won	18/27 (67%)	12/13 (92%)	30/40 (75%)
4/15 (27%)	0/7 (0%)	4/22 (18%)	Receiving 1st Points Won	6/14 (43%)	6/11 (55%)	12/25 (48%)
4/11 (36%)	0/5 (0%)	4/16 (25%)	Receiving 2nd Points Won	4/9 (44%)	4/4 (100%)	8/13 (62%)
9/27 (33%)	1/13 (8%)	10/40 (25%)	Receiving Points Won	13/26 (50%)	14/19 (74%)	27/45 (60%)
1/3 (33%)	1/4 (25%)	2/7 (29%)	Break Points Saved	0/0 (0)	0/0 (0)	0/0 (0)
0/0 (0)	0/0 (0)	0/0 (0)	Break Points Converted	2/3 (67%)	3/4 (75%)	5/7 (71%)
22/53 (42%)	6/32 (19%)	28/85 (33%)	Total Points Won	31/53 (59%)	26/32 (81%)	57/85 (67%)

Set 1	LAU Jamie	*0	0	*1	1	*2	2	*2	
Set i	TARARUDEE Lanlana	1	*2	2	*3	3	*4	5	*6

Set 2	LAU Jamie		0	*0	0	*0	0
Set 2	TARARUDEE Lanlana	1	*2	3	*4	5	*6

Legend:

W Winner * Server









杭州奥体中心网球中心

SUN 24 SEP 2023



第二轮





Match Statistics

技术统计

W	KAJI Haruka(6)	JPN	6	6
	ALNAIMI Mubaraka	QAT	0	0
		Match duration: 51min	25min	26min

HOC Tennis Centre C7

	KAJI H	aruka			ALNAIMI Mubaraka				
Set 1	Set 2	Set 3 Total		Set 1	Set 2	Set 3 Total			
0	0	0	Total Aces	0	0	0			
0	0	0	Double Faults	3	1	4			
11/16 (69%)	10/14 (71%)	21/30 (70%)	1st Serve	5/13 (39%)	9/16 (56%)	14/29 (48%)			
10/11 (91%)	9/10 (90%)	19/21 (91%)	Points Won on 1st Serve	1/5 (20%)	2/9 (22%)	3/14 (21%)			
5/5 (100%)	4/4 (100%)	9/9 (100%)	2nd Serve	5/8 (63%)	6/7 (86%)	11/15 (73%)			
2/5 (40%)	3/4 (75%)	5/9 (56%)	Points Won on 2nd Serve	0/5 (0%)	2/6 (33%)	2/11 (18%)			
12/16 (75%)	12/14 (86%)	24/30 (80%)	Total Serve Points Won	1/13 (8%)	4/16 (25%)	5/29 (17%)			
4/5 (80%)	7/9 (78%)	11/14 (79%)	Receiving 1st Points Won	1/11 (9%)	1/10 (10%)	2/21 (10%)			
5/5 (100%)	4/6 (67%)	9/11 (82%)	Receiving 2nd Points Won	3/5 (60%)	1/4 (25%)	4/9 (44%)			
12/13 (92%)	12/16 (75%)	24/29 (83%)	Receiving Points Won	4/16 (25%)	2/14 (14%)	6/30 (20%)			
0/0 (0)	0/0 (0)	0/0 (0)	Break Points Saved	0/3 (0%)	2/5 (40%)	2/8 (25%)			
3/3 (100%)	3/5 (60%)	6/8 (75%)	Break Points Converted	0/0 (0)	0/0 (0)	0/0 (0)			
24/29 (83%)	24/30 (80%)	48/59 (81%)	Total Points Won	5/29 (17%)	6/30 (20%)	11/59 (19%)			


Set 1	KAJI Haruka	1	*2	3	*4	5	*6
Set i	ALNAIMI Mubaraka	*0	0	*0	0	*0	0

Set 2	KAJI Haruka		*2	3		5	*6
0012	ALNAIMI Mubaraka	*0	0	*0	0	*0	0

Legend:

W Winner * Server

Timing and Results provided by Bornan







TENWSINGLES-----R32-000900--_73A 1



杭州奥体中心网球中心

Tennis 网球 Women's Singles 女子单打 Round 2

第二轮





SUN 24 SEP 2023

Match Statistics

技术统计

	SAFI Meshkatolzahra	IRI	0	0
W	GARLAND Joanna Jessie(12)	TPE	6	4
	•	Match duration: 1h2min	40min	22min

RET


HOC Tennis Centre C2


	SAFI Meshk	atolzahra			GARLAND Jo	panna Jessie
Set 1	Set 2	Set 3 Total		Set 1	Set 2	Set 3 Total
1	0	1	Total Aces	1	0	1
3	2	5	Double Faults	1	0	1
9/21 (43%)	5/11 (46%)	14/32 (44%)	1st Serve	13/16 (81%)	7/9 (78%)	20/25 (80%)
5/9 (56%)	2/5 (40%)	7/14 (50%)	Points Won on 1st Serve	11/13 (85%)	7/7 (100%)	18/20 (90%)
9/12 (75%)	4/6 (67%)	13/18 (72%)	2nd Serve	2/3 (67%)	2/2 (100%)	4/5 (80%)
2/9 (22%)	1/4 (25%)	3/13 (23%)	Points Won on 2nd Serve	1/2 (50%)	1/2 (50%)	2/4 (50%)
7/21 (33%)	3/11 (27%)	10/32 (31%)	Total Serve Points Won	12/16 (75%)	8/9 (89%)	20/25 (80%)
2/13 (15%)	0/7 (0%)	2/20 (10%)	Receiving 1st Points Won	4/9 (44%)	3/5 (60%)	7/14 (50%)
1/2 (50%)	1/2 (50%)	2/4 (50%)	Receiving 2nd Points Won	7/9 (78%)	3/4 (75%)	10/13 (77%)
4/16 (25%)	1/9 (11%)	5/25 (20%)	Receiving Points Won	14/21 (67%)	8/11 (73%)	22/32 (69%)
1/4 (25%)	0/2 (0%)	1/6 (17%)	Break Points Saved	0/0 (0)	0/0 (0)	0/0 (0)
0/0 (0)	0/0 (0)	0/0 (0)	Break Points Converted	3/4 (75%)	2/2 (100%)	5/6 (83%)
11/37 (30%)	4/20 (20%)	15/57 (26%)	Total Points Won	26/37 (70%)	16/20 (80%)	42/57 (74%)

Sat 4	SAFI Meshkatolzahra	*0	0	*0	0	*0	0
Set i	GARLAND Joanna Jessie	1	*2		*4	5	*6

Sot 2	SAFI Meshkatolzahra		0	*0	0	
	GARLAND Joanna Jessie	1	*2	3	*4	

Lene	nd:				
Lege	iu.				
PFT	Retired	w	Winner	*	Server
KEI	retired	**	VVIIIICI		Octives









TENWSINGLES-----R32-001000--_73A 1





杭州奥体中心网球中心

MON 25 SEP 2023



第二轮





Match Statistics

技术统计

W	KARUNARATNE Adithya Patali(14	HKG	6	6
	IU Si Nong	MAC	0	0
	Match duration: 52min		25min	27min

HOC Tennis Centre C6

	KARUNARATI	NE Adithya P			IU Si I	Nong
Set 1	Set 2	Set 3 Total		Set 1	Set 2	Set 3 Total
2	0	2	Total Aces	0	0	0
1	0	1	Double Faults	2	3	5
9/18 (50%)	7/16 (44%)	16/34 (47%)	1st Serve	7/13 (54%)	13/22 (59%)	20/35 (57%)
8/9 (89%)	6/7 (86%)	14/16 (88%)	Points Won on 1st Serve	1/7 (14%)	3/13 (23%)	4/20 (20%)
8/9 (89%)	9/9 (100%)	17/18 (94%)	2nd Serve	4/6 (67%)	6/9 (67%)	10/15 (67%)
5/8 (63%)	6/9 (67%)	11/17 (65%)	Points Won on 2nd Serve	0/4 (0%)	5/6 (83%)	5/10 (50%)
13/18 (72%)	12/16 (75%)	25/34 (74%)	Total Serve Points Won	1/13 (8%)	8/22 (36%)	9/35 (26%)
6/7 (86%)	10/13 (77%)	16/20 (80%)	Receiving 1st Points Won	1/9 (11%)	1/7 (14%)	2/16 (13%)
4/4 (100%)	1/6 (17%)	5/10 (50%)	Receiving 2nd Points Won	3/8 (38%)	3/9 (33%)	6/17 (35%)
12/13 (92%)	14/22 (64%)	26/35 (74%)	Receiving Points Won	5/18 (28%)	4/16 (25%)	9/34 (27%)
1/1 (100%)	0/0 (0)	1/1 (100%)	Break Points Saved	0/3 (0%)	2/5 (40%)	2/8 (25%)
3/3 (100%)	3/5 (60%)	6/8 (75%)	Break Points Converted	0/1 (0%)	0/0 (0)	0/1 (0%)
25/31 (81%)	26/38 (68%)	51/69 (74%)	Total Points Won	6/31 (19%)	12/38 (32%)	18/69 (26%)

Set 1	KARUNARATNE Adithya P	1	*2	3	*4	5	*6
Set i	IU Si Nong	*0	0	*0	0	*0	0

Set 2	KARUNARATNE Adithya P	1	*2	3	*4	5	*6
	IU Si Nong	*0	0	*0	0	*0	0

Legend:

W Winner Server

Timing and Results provided by Bornan Report Created MON 25 SEP 2023 12:44





TENWSINGLES------R32-001100--_73A 1





杭州奥体中心网球中心

MON 25 SEP 2023







Match Statistics

技术统计

	OLIMJONOVA Sabrina	UZB	0	0
w	RAINA Ankita Ravinderkrishan(3)	IND	6	6
	Match duration: 51min		27min	24min

HOC Tennis Centre C3

	OLIMJONOVA	A Sabrina		RAINA Ankita R				
Set 1	Set 2	Set 3 Total		Set 1	Set 2	Set 3 Total		
0	0	0	Total Aces	1	1	2		
3	3	6	Double Faults	0	0	0		
11/16 (69%)	7/16 (44%)	18/32 (56%)	1st Serve	13/15 (87%)	10/15 (67%)	23/30 (77%)		
4/11 (36%)	3/7 (43%)	7/18 (39%)	Points Won on 1st Serve	11/13 (85%)	9/10 (90%)	20/23 (87%)		
2/5 (40%)	6/9 (67%)	8/14 (57%)	2nd Serve	2/2 (100%)	5/5 (100%)	7/7 (100%)		
0/2 (0%)	1/6 (17%)	1/8 (13%)	Points Won on 2nd Serve	1/2 (50%)	3/5 (60%)	4/7 (57%)		
4/16 (25%)	4/16 (25%)	8/32 (25%)	Total Serve Points Won	12/15 (80%)	12/15 (80%)	24/30 (80%)		
2/13 (15%)	1/10 (10%)	3/23 (13%)	Receiving 1st Points Won	7/11 (64%)	4/7 (57%)	11/18 (61%)		
1/2 (50%)	2/5 (40%)	3/7 (43%)	Receiving 2nd Points Won	2/2 (100%)	5/6 (83%)	7/8 (88%)		
3/15 (20%)	3/15 (20%)	6/30 (20%)	Receiving Points Won	12/16 (75%)	12/16 (75%)	24/32 (75%)		
3/6 (50%)	0/3 (0%)	3/9 (33%)	Break Points Saved	0/0 (0)	0/0 (0)	0/0 (0)		
0/0 (0)	0/0 (0)	0/0 (0)	Break Points Converted	3/6 (50%)	3/3 (100%)	6/9 (67%)		
7/31 (23%)	7/31 (23%)	14/62 (23%)	Total Points Won	24/31 (77%)	24/31 (77%)	48/62 (77%)		

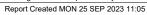
Set 1	OLIMJONOVA Sabrina	*0	0	*0	0	*0	0
Set i	RAINA Ankita R	1	*2	3	*4	5	*6

Set 2	OLIMJONOVA Sabrina	*0	0	*0	0	*0	0
0012	RAINA Ankita R	1	*2	3	*4	5	*6

Legend:

W Winner * Server

Timing and Results provided by Bornan







TENWSINGLES-----R32-001200--_73A 1



HOC Tennis Centre 杭州奥体中心网球中心



SUN 24 SEP 2023







Match Statistics

技术统计

W	HAN Na Lae(5)	KOR	6	6
	CHOGSOMJAV Martaa	MGL	1	3
	•	Match duration: 1h15min	33min	42min

HOC Tennis Centre C8

	HAN Na	a Lae			CHOGSOM	JAV Martaa
Set 1	Set 2	Set 3 Total		Set 1	Set 2	Set 3 Total
0	1	1	Total Aces	0	2	2
1	0	1	Double Faults	5	2	7
17/21 (81%)	17/29 (59%)	34/50 (68%)	1st Serve	15/28 (54%)	17/29 (59%)	32/57 (56%)
11/17 (65%)	12/17 (71%)	23/34 (68%)	Points Won on 1st Serve	7/15 (47%)	9/17 (53%)	16/32 (50%)
3/4 (75%)	12/12 (100%)	15/16 (94%)	2nd Serve	8/13 (62%)	10/12 (83%)	18/25 (72%)
3/3 (100%)	9/12 (75%)	12/15 (80%)	Points Won on 2nd Serve	4/8 (50%)	8/10 (80%)	12/18 (67%)
14/21 (67%)	21/29 (72%)	35/50 (70%)	Total Serve Points Won	11/28 (39%)	17/29 (59%)	28/57 (49%)
8/15 (53%)	8/17 (47%)	16/32 (50%)	Receiving 1st Points Won	6/17 (35%)	5/17 (29%)	11/34 (32%)
4/8 (50%)	2/10 (20%)	6/18 (33%)	Receiving 2nd Points Won	0/3 (0%)	3/12 (25%)	3/15 (20%)
17/28 (61%)	12/29 (41%)	29/57 (51%)	Receiving Points Won	7/21 (33%)	8/29 (28%)	15/50 (30%)
0/0 (0)	1/1 (100%)	1/1 (100%)	Break Points Saved	4/7 (57%)	1/2 (50%)	5/9 (56%)
3/7 (43%)	1/2 (50%)	4/9 (44%)	Break Points Converted	0/0 (0)	0/1 (0%)	0/1 (0%)
31/49 (63%)	33/58 (57%)	64/107 (60%)	Total Points Won	18/49 (37%)	25/58 (43%)	43/107 (40%)

Set 1	HAN Na Lae	0	*1	2	*3		*5	6
Set i	CHOGSOMJAV Martaa	*1	1	*1	1	*1	1	*1

Set 2	HAN Na Lae	*1	2	*3	3	*4	4	*5	5	*6	
	CHOGSOMJAV Martaa	0	*0	0	*1	1	*2	2	*3		

Legend:

W Winner * Server









杭州奥体中心网球中心

Tennis 网球 Women's Singles 女子单打 Round 2

第二轮





SUN 24 SEP 2023

Match Statistics

技术统计

	BISTA Abhilasha	NEP	0	0
W	SAWANGKAEW Mananchaya(9)	THA	6	6
	•	Match duration: 34min	18min	16min

HOC Tennis Centre C4

	BISTA AL	bhilasha			SAWANGKAEV	V Mananchaya
Set 1	Set 2	Set 3 Total		Set 1	Set 2	Set 3 Total
0	0	0	Total Aces	4	0	4
0	1	1	Double Faults	1	1	2
8/16 (50%)	10/15 (67%)	18/31 (58%)	1st Serve	11/18 (61%)	6/15 (40%)	17/33 (52%)
2/8 (25%)	3/10 (30%)	5/18 (28%)	Points Won on 1st Serve	9/11 (82%)	5/6 (83%)	14/17 (82%)
8/8 (100%)	4/5 (80%)	12/13 (92%)	2nd Serve	6/7 (86%)	8/9 (89%)	14/16 (88%)
2/8 (25%)	0/4 (0%)	2/12 (17%)	Points Won on 2nd Serve	4/6 (67%)	7/8 (88%)	11/14 (79%)
4/16 (25%)	3/15 (20%)	7/31 (23%)	Total Serve Points Won	13/18 (72%)	12/15 (80%)	25/33 (76%)
2/11 (18%)	1/6 (17%)	3/17 (18%)	Receiving 1st Points Won	6/8 (75%)	7/10 (70%)	13/18 (72%)
2/6 (33%)	1/8 (13%)	3/14 (21%)	Receiving 2nd Points Won	6/8 (75%)	4/4 (100%)	10/12 (83%)
5/18 (28%)	3/15 (20%)	8/33 (24%)	Receiving Points Won	12/16 (75%)	12/15 (80%)	24/31 (77%)
0/3 (0%)	1/4 (25%)	1/7 (14%)	Break Points Saved	0/0 (0)	0/0 (0)	0/0 (0)
0/0 (0)	0/0 (0)	0/0 (0)	Break Points Converted	3/3 (100%)	3/4 (75%)	6/7 (86%)
9/34 (27%)	6/30 (20%)	15/64 (23%)	Total Points Won	25/34 (74%)	24/30 (80%)	49/64 (77%)

Set 1	BISTA Abhilasha	0	*0	0	*0	0	*0
	SAWANGKAEW Mananchaya	*1	2	*3	4	*5	6

Set 2	BISTA Abhilasha	0	*0	0	*0	0	*0
0012	SAWANGKAEW Mananchaya	*1	2	*3	4	*5	6

Legend:

W Winner Server

Timing and Results provided by Bornan Report Created SUN 24 SEP 2023 15:07







TENWSINGLES------R32-001400--_73A 1





杭州奥体中心网球中心

MON 25 SEP 2023







Match Statistics

技术统计

	AINITDINOVA Gozal(16)	KAZ	1	2
W	TJEN Janice	INA	6	6
		Match duration: 1h13min	35min	37min

HOC Tennis Centre C9

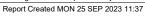
	AINITDINO\	VA Gozal			TJEN .	Janice
Set 1	Set 2	Set 3 Total		Set 1	Set 2	Set 3 Total
0	1	1	Total Aces	4	4	8
1	2	3	Double Faults	2	2	4
12/20 (60%)	16/31 (52%)	28/51 (55%)	1st Serve	19/31 (61%)	13/25 (52%)	32/56 (57%)
6/12 (50%)	10/16 (63%)	16/28 (57%)	Points Won on 1st Serve	14/19 (74%)	10/13 (77%)	24/32 (75%)
7/8 (88%)	13/15 (87%)	20/23 (87%)	2nd Serve	10/12 (83%)	10/12 (83%)	20/24 (83%)
3/7 (43%)	6/13 (46%)	9/20 (45%)	Points Won on 2nd Serve	7/10 (70%)	8/10 (80%)	15/20 (75%)
9/20 (45%)	16/31 (52%)	25/51 (49%)	Total Serve Points Won	21/31 (68%)	18/25 (72%)	39/56 (70%)
5/19 (26%)	3/13 (23%)	8/32 (25%)	Receiving 1st Points Won	6/12 (50%)	6/16 (38%)	12/28 (43%)
3/10 (30%)	2/10 (20%)	5/20 (25%)	Receiving 2nd Points Won	4/7 (57%)	7/13 (54%)	11/20 (55%)
10/31 (32%)	7/25 (28%)	17/56 (30%)	Receiving Points Won	11/20 (55%)	15/31 (48%)	26/51 (51%)
0/2 (0%)	3/5 (60%)	3/7 (43%)	Break Points Saved	4/4 (100%)	0/0 (0)	4/4 (100%)
0/4 (0%)	0/0 (0)	0/4 (0%)	Break Points Converted	2/2 (100%)	2/5 (40%)	4/7 (57%)
19/51 (37%)	23/56 (41%)	42/107 (39%)	Total Points Won	32/51 (63%)	33/56 (59%)	65/107 (61%)

Set 1	AINITDINOVA Gozal	0	*0	0	*0	0	*1	1
Set i	TJEN Janice	*1	2	*3	4	*5	5	*6

Sot 2	AINITDINOVA Gozal	*0	0	*1	1	*1	1	*2	2
Set 2	TJEN Janice	1	*2		*3	4	*5	5	*6

Legend:

W Winner * Server









杭州奥体中心网球中心

Tennis $_{
m M球}$ Women's Singles $_{
m \Delta741}$ Round 2

第二轮





MON 25 SEP 2023

Match Statistics

技术统计

	SUHAIL Ushna	PAK	0	0
W	ZHU Lin(2)	CHN	6	6
	•	Match duration: 44min	26min	17min

HOC Tennis Centre C1

	SUHAIL	Ushna			ZHU	Lin
Set 1	Set 2	Set 3 Total		Set 1	Set 2	Set 3 Total
0	0	0	Total Aces	2	0	2
1	0	1	Double Faults	0	3	3
12/19 (63%)	13/16 (81%)	25/35 (71%)	1st Serve	12/21 (57%)	8/15 (53%)	20/36 (56%)
4/12 (33%)	4/13 (31%)	8/25 (32%)	Points Won on 1st Serve	8/12 (67%)	8/8 (100%)	16/20 (80%)
6/7 (86%)	3/3 (100%)	9/10 (90%)	2nd Serve	9/9 (100%)	4/7 (57%)	13/16 (81%)
1/6 (17%)	0/3 (0%)	1/9 (11%)	Points Won on 2nd Serve	6/9 (67%)	4/4 (100%)	10/13 (77%)
5/19 (26%)	4/16 (25%)	9/35 (26%)	Total Serve Points Won	14/21 (67%)	12/15 (80%)	26/36 (72%)
4/12 (33%)	0/8 (0%)	4/20 (20%)	Receiving 1st Points Won	8/12 (67%)	9/13 (69%)	17/25 (68%)
3/9 (33%)	0/4 (0%)	3/13 (23%)	Receiving 2nd Points Won	5/6 (83%)	3/3 (100%)	8/9 (89%)
7/21 (33%)	3/15 (20%)	10/36 (28%)	Receiving Points Won	14/19 (74%)	12/16 (75%)	26/35 (74%)
1/4 (25%)	2/5 (40%)	3/9 (33%)	Break Points Saved	1/1 (100%)	0/0 (0)	1/1 (100%)
0/1 (0%)	0/0 (0)	0/1 (0%)	Break Points Converted	3/4 (75%)	3/5 (60%)	6/9 (67%)
12/40 (30%)	7/31 (23%)	19/71 (27%)	Total Points Won	28/40 (70%)	24/31 (77%)	52/71 (73%)

Set 1	SUHAIL Ushna	*0	0	*0	0	*0	0
Set 1	ZHU Lin	1	*2	3	*4	5	*6

Set 2	SUHAIL Ushna	*0	0	*0	0	*0	0
	ZHU Lin	1	*2	3	*4	5	*6

Legend:

W Winner * Server

Timing and Results provided by Bornan Report Created MON 25 SEP 2023 11:04





TENWSINGLES------R32-001600--_73A 1





杭州奥体中心网球中心

SUN 24 SEP 2023







Match Statistics

技术统计

	ALHOGBANI Yara Faleh A	KSA	0	1
W	CHOGSOMJAV Maralgoo	MGL	6	6
	•	Match duration: 57min	26min	30min

HOC Tennis Centre C4

	ALHOGBANI Y	Yara Faleh A			CHOGSOMJ	AV Maralgoo
Set 1	Set 2	Set 3 Total		Set 1	Set 2	Set 3 Total
0	0	0	Total Aces	0	0	0
1	0	1	Double Faults	0	1	1
10/22 (46%)	12/20 (60%)	22/42 (52%)	1st Serve	6/14 (43%)	16/29 (55%)	22/43 (51%)
2/10 (20%)	4/12 (33%)	6/22 (27%)	Points Won on 1st Serve	6/6 (100%)	13/16 (81%)	19/22 (86%)
11/12 (92%)	8/8 (100%)	19/20 (95%)	2nd Serve	8/8 (100%)	12/13 (92%)	20/21 (95%)
5/11 (46%)	3/8 (38%)	8/19 (42%)	Points Won on 2nd Serve	6/8 (75%)	4/12 (33%)	10/20 (50%)
7/22 (32%)	7/20 (35%)	14/42 (33%)	Total Serve Points Won	12/14 (86%)	17/29 (59%)	29/43 (67%)
0/6 (0%)	3/16 (19%)	3/22 (14%)	Receiving 1st Points Won	8/10 (80%)	8/12 (67%)	16/22 (73%)
2/8 (25%)	8/12 (67%)	10/20 (50%)	Receiving 2nd Points Won	6/11 (55%)	5/8 (63%)	11/19 (58%)
2/14 (14%)	12/29 (41%)	14/43 (33%)	Receiving Points Won	15/22 (68%)	13/20 (65%)	28/42 (67%)
2/5 (40%)	2/5 (40%)	4/10 (40%)	Break Points Saved	0/0 (0)	2/3 (67%)	2/3 (67%)
0/0 (0)	1/3 (33%)	1/3 (33%)	Break Points Converted	3/5 (60%)	3/5 (60%)	6/10 (60%)
9/36 (25%)	19/49 (39%)	28/85 (33%)	Total Points Won	27/36 (75%)	30/49 (61%)	57/85 (67%)

Set 1	ALHOGBANI Yara Faleh A	0	*0	0	*0	0	*0
Jet 1	CHOGSOMJAV Maralgoo	*1	2	*3	4	*5	6

Set 2	ALHOGBANI Yara Faleh A	0	*0	1	*1	1	*1	1
Set 2	CHOGSOMJAV Maralgoo	*1	2	*2	3	*4	5	*6

Legend:

W Winner Server









杭州奥体中心网球中心

SUN 24 SEP 2023







Match Statistics

技术统计

W	KHAN Sarah Ibrahim	PAK	6	6(5)	6
	ALMUDAHKA Hind	QAT	2	7	3
	•	Match duration: 2h51min	47min	1h12min	51min

HOC Tennis Centre C6

	KHAN Sara	ah Ibrahim				ALMUDA	HKA Hind	
Set 1	Set 2	Set 3	Total		Set 1	Set 2	Set 3	Total
1	0	0	1	Total Aces	0	0	0	0
4	1	3	8	Double Faults	1	5	2	8
22/34 (65%)	43/56 (77%)	25/35 (71%)	90/125 (72%)	1st Serve	9/21 (43%)	21/45 (47%)	14/26 (54%)	44/92 (48%)
15/22 (68%)	17/43 (40%)	16/25 (64%)	48/90 (53%)	Points Won on 1st Serve	2/9 (22%)	10/21 (48%)	7/14 (50%)	19/44 (43%)
8/12 (67%)	12/13 (92%)	7/10 (70%)	27/35 (77%)	2nd Serve	11/12 (92%)	19/24 (79%)	10/12 (83%)	40/48 (83%)
4/8 (50%)	5/12 (42%)	3/7 (43%)	12/27 (44%)	Points Won on 2nd Serve	5/11 (46%)	8/19 (42%)	5/10 (50%)	18/40 (45%)
19/34 (56%)	22/56 (39%)	19/35 (54%)	60/125 (48%)	Total Serve Points Won	7/21 (33%)	18/45 (40%)	12/26 (46%)	37/92 (40%)
7/9 (78%)	11/21 (52%)	7/14 (50%)	25/44 (57%)	Receiving 1st Points Won	7/22 (32%)	26/43 (61%)	9/25 (36%)	42/90 (47%)
6/11 (55%)	11/19 (58%)	5/10 (50%)	22/40 (55%)	Receiving 2nd Points Won	4/8 (50%)	7/12 (58%)	4/7 (57%)	15/27 (56%)
14/21 (67%)	27/45 (60%)	14/26 (54%)	55/92 (60%)	Receiving Points Won	15/34 (44%)	34/56 (61%)	16/35 (46%)	65/125 (52%)
2/3 (67%)	7/12 (58%)	0/2 (0%)	9/17 (53%)	Break Points Saved	0/3 (0%)	4/9 (44%)	2/5 (40%)	6/17 (35%)
3/3 (100%)	5/9 (56%)	3/5 (60%)	11/17 (65%)	Break Points Converted	1/3 (33%)	5/12 (42%)	2/2 (100%)	8/17 (47%)
33/55 (60%)	49/101 (49%)	33/61 (54%)	115/217 (53%)	Total Points Won	22/55 (40%)	52/101 (52%)	28/61 (46%)	102/217 (47%)

Set 1	KHAN Sarah Ibrahim	0	*1	2	*3	4	*4	5	*6					
Set i	ALMUDAHKA Hind	*1	1	*1	1	*1	2	*2	2					
Set 2	KHAN Sarah Ibrahim	1	*2	2	*2	3	*3	4	*4	5	*5	6	*6	6(5)
Set 2	ALMUDAHKA Hind	*0	0	*1	2	*2	3	*3	4	*4	5	*5	6	7
Set 3	KHAN Sarah Ibrahim	*1	2	*3	4	*4	4	*4	5	*6				
Set 3	ALMUDAHKA Hind	0	*0	0	*0	1	*2	3	*3	3				

Legend:

W Winner * Server

Timing and Results provided by Bornan





TENWSINGLES------R64-001000--_73A 1



杭州奥体中心网球中心

SUN 24 SEP 2023







Match Statistics

技术统计

W	OLIMJONOVA Sabrina	UZB	6	6
	HUYNH Sophia Tran Ngoc Nhi	VIE	0	0
		Match duration: 57min	32min	25min

HOC Tennis Centre C5

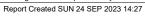
	OLIMJONO\	/A Sabrina			HUYNH Soph	nia Tran N N
Set 1	Set 2	Set 3 Total		Set 1	Set 2	Set 3 Total
0	0	0	Total Aces	0	0	0
0	1	1	Double Faults	2	1	3
9/17 (53%)	11/18 (61%)	20/35 (57%)	1st Serve	14/21 (67%)	10/16 (63%)	24/37 (65%)
5/9 (56%)	8/11 (73%)	13/20 (65%)	Points Won on 1st Serve	5/14 (36%)	3/10 (30%)	8/24 (33%)
8/8 (100%)	6/7 (86%)	14/15 (93%)	2nd Serve	5/7 (71%)	5/6 (83%)	10/13 (77%)
7/8 (88%)	5/6 (83%)	12/14 (86%)	Points Won on 2nd Serve	2/5 (40%)	1/5 (20%)	3/10 (30%)
12/17 (71%)	13/18 (72%)	25/35 (71%)	Total Serve Points Won	7/21 (33%)	4/16 (25%)	11/37 (30%)
9/14 (64%)	7/10 (70%)	16/24 (67%)	Receiving 1st Points Won	4/9 (44%)	3/11 (27%)	7/20 (35%)
3/5 (60%)	4/5 (80%)	7/10 (70%)	Receiving 2nd Points Won	1/8 (13%)	1/6 (17%)	2/14 (14%)
14/21 (67%)	12/16 (75%)	26/37 (70%)	Receiving Points Won	5/17 (29%)	5/18 (28%)	10/35 (29%)
0/0 (0)	1/1 (100%)	1/1 (100%)	Break Points Saved	2/5 (40%)	0/3 (0%)	2/8 (25%)
3/5 (60%)	3/3 (100%)	6/8 (75%)	Break Points Converted	0/0 (0)	0/1 (0%)	0/1 (0%)
26/38 (68%)	25/34 (74%)	51/72 (71%)	Total Points Won	12/38 (32%)	9/34 (27%)	21/72 (29%)

Set 1	OLIMJONOVA Sabrina	*1	2	*3	4	*5	6
Set 1	HUYNH Sophia Tran N N	0	*0	0	*0	0	*0


Set 2	OLIMJONOVA Sabrina	*1	2	*3	4	*5	6
Set 2	HUYNH Sophia Tran N N	0	*0	0	*0	0	*0

Legend:

W Winner Server









杭州奥体中心网球中心

SUN 24 SEP 2023







Match Statistics

技术统计

W	SUHAIL Ushna	PAK	6	6
	TUKHTAEVA Sumaya	TJK	2	3
	•	Match duration: 1h2min	28min	33min

HOC Tennis Centre C6

	SUHAIL	Ushna			TUKHTAEV	/A Sumaya
Set 1	Set 2	Set 3 Total		Set 1	Set 2	Set 3 Total
1	1	2	Total Aces	0	0	0
3	2	5	Double Faults	3	3	6
13/21 (62%)	14/25 (56%)	27/46 (59%)	1st Serve	8/23 (35%)	20/35 (57%)	28/58 (48%)
7/13 (54%)	9/14 (64%)	16/27 (59%)	Points Won on 1st Serve	1/8 (13%)	10/20 (50%)	11/28 (39%)
5/8 (63%)	9/11 (82%)	14/19 (74%)	2nd Serve	12/15 (80%)	12/15 (80%)	24/30 (80%)
4/5 (80%)	3/9 (33%)	7/14 (50%)	Points Won on 2nd Serve	5/12 (42%)	5/12 (42%)	10/24 (42%)
11/21 (52%)	12/25 (48%)	23/46 (50%)	Total Serve Points Won	6/23 (26%)	15/35 (43%)	21/58 (36%)
7/8 (88%)	10/20 (50%)	17/28 (61%)	Receiving 1st Points Won	6/13 (46%)	5/14 (36%)	11/27 (41%)
7/12 (58%)	7/12 (58%)	14/24 (58%)	Receiving 2nd Points Won	1/5 (20%)	6/9 (67%)	7/14 (50%)
17/23 (74%)	20/35 (57%)	37/58 (64%)	Receiving Points Won	10/21 (48%)	13/25 (52%)	23/46 (50%)
0/2 (0%)	1/3 (33%)	1/5 (20%)	Break Points Saved	1/5 (20%)	2/6 (33%)	3/11 (27%)
4/5 (80%)	4/6 (67%)	8/11 (73%)	Break Points Converted	2/2 (100%)	2/3 (67%)	4/5 (80%)
28/44 (64%)	32/60 (53%)	60/104 (58%)	Total Points Won	16/44 (36%)	28/60 (47%)	44/104 (42%)

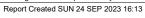
Set 1	SUHAIL Ushna	1	*1	2	*3		*4	5	*6
Set i	TUKHTAEVA Sumaya	*0	1	*1	1	*1	2	*2	2

Set 2	SUHAIL Ushna		*1	1	*2	3	*3	4	*5	6
Jet 2	TUKHTAEVA Sumaya	*0	1	*2	2	*2	3	*3		*3

Legend:

W Winner * Server

Timing and Results provided by Bornan







TENWSINGLES------R64-003100--_73A 1





杭州奥体中心网球中心







FRI 29 SEP 2023

Medallists 奖牌得主

Medal	NOC	Name
GOLD	TPE - Chinese Taipei	HSU Yu-hsiou
		JUNG Jason
SILVER	IND - India	MYNENI Saketh
		RAMANATHAN Ramkumar
BRONZE	THA - Thailand	ISARO Pruchya
		JONES Maximus Parapol
BRONZE	KOR - Republic of Korea	HONG Seongchan
		KWON Soonwoo







杭州奥体中心网球中心







Entry List by Event 参赛名单(按项目排序)

As of SAT 23 SEP 2023

Event Order	Ranking 18 SEP 2023	Name	NOC Code	Seed
1		BHAMBRI Yuki BOPANNA Rohan Machanda	IND	1
2		MYNENI Saketh Sai RAMANATHAN Ramkumar	IND	2
3		NAM Jisung SONG Minkyu	KOR	3
4		ALCANTARA Francis Casey GONZALES Ruben	PHI	4
5		HAZAWA Shinji UESUGI Kaito	JPN	5
6		HO Chenjui WU Tung-lin	TPE	6
7		BARKI Nathan Anthony RUNGKAT Christopher Benjamin	INA	7
8		TE Rigele BU Yunchaokete	CHN	8
9		ISARO Pruchya JONES Maximus Parapol	THA	
10		FOMIN Sergey SULTANOV Khumoyun	UZB	
11		HSU Yu-hsiou JUNG Jason	TPE	
12		HONG Seongchan KWON Soonwoo	KOR	
13		WU Yibing ZHANG Zhizhen	CHN	
14		LOMAKIN Grigoriy POPKO Dmitriy	KAZ	
15		SUKSUMRAN Thantub TRONGCHAROENCHAIKUL Wishaya	THA	
16		WONG Chak Lam Coleman WONG Hong Kit	HKG	
17		SUSANTO Ignatius Anthony SUSANTO David Agung	INA	
18		KHAN Aqeel QURESHI Aisam UI Haq	PAK	
19		YEVSEYEV Denis ZHUKAYEV Beibit	KAZ	

Legend:

* Without Ranking

Timing and Results provided by Bornan Report Created SAT 23 SEP 2023 14:07







杭州奥体中心网球中心








Entry List by Event 参赛名单(按项目排序)

As of SAT 23 SEP 2023

Event Order	Ranking 18 SEP 2023	Name	NOC Code	Seed
20		MILUSHEV Amir SHIN Maksim	UZB	
21		LY Nam Hoang NGUYEN Van Phuong	VIE	
22		ALHARRASI Mubarak NAIF Mashari	QAT	
23		BASTOLA Abhishek KHADKA Pradip	NEP	
24		ALHARRASI Issa NAIF Rashed	QAT	
25		BAATAR Oyunbat SUKHBAATAR Sukhjargal	MGL	
26		LAM Chin Lok LEUNG Ho Tin Marco	MAC	
27		BAATAR Oyunbold PUNTSAG Sukhbaatar	MGL	
28		ALQAHTANI Bader MUBARAK Abdulhamid	KUW	
29		FERREIRA Guterres Agapito MENDES Antonio	TLS	
30		ISROILOV Bakhtiyor SAIDOV Sobir	TJK	
31		ISROILOV Sunatullo MUKHIDINOV Firuz	TJK	

Legend:

* Without Ranking





Page 2/2



19th Asian Games Hangzhou 2022







Draw

对阵表

As of FRI 29 SEP 2023

Rank	1st Round	Seed	NOC	2 nd Round	Quarterfinals	Semifinals	Final
	BHAMBRI Yuki BOPANNA Rohan Machanda	(1)	IND	BHAMBRI Yuki BOPANNA Rohan Machanda (1)	1	Silver: M	SU Y/JUNG Jason TPE YNENI Saketh/RAMANATHAN Ramkumar IND
	Bye				FOMIN Sergey SULTANOV Khumoyun		SARO P/JONES M P THA ONG S/KWON S KOR
	ALQAHTANI Bader MUBARAK Abdulhamid		KUW	FOMIN Sergey SULTANOV Khumoyun	2-6 6-3 [10-6]]	ONO ONWON O NON
	FOMIN Sergey SULTANOV Khumoyun		UZB	6-3 6-1		HSU Yu-hsiou JUNG Jason	
	FERREIRA Guterres A MENDES Antonio		TLS	KHAN Aqeel QURESHI Aisam UI Haq		6-2 6-3	
108	KHAN Aqeel QURESHI Aisam UI Haq		PAK	6-1 6-0	HSU Yu-hsiou JUNG Jason		
	HSU Yu-hsiou JUNG Jason		TPE	HSU Yu-hsiou JUNG Jason	7-6(3) 6-4	-	
443	TE Rigele BU Yunchaokete	(8)	CHN	2-6 6-3 [10-7]	•		HSU Yu-hsiou JUNG Jason
	NAM Jisung SONG Minkyu	(3)	KOR	NAM Jisung SONG Minkyu (3)			4-6 7-6(5) [10-2]
1188	LY Nam Hoang NGUYEN Van Phuong		VIE	6-4 7-5	NAM Jisung SONG Minkyu (3)		
	LOMAKIN Grigoriy POPKO Dmitriy		KAZ	LOMAKIN Grigoriy POPKO Dmitriy	6-3 5-7 [10-7]		
	ALHARRASI Issa NAIF Rashed		QAT	7-6(2) 6-2		ISARO Pruchya JONES Maximus Parapol	
	ISARO Pruchya JONES Maximus Parapol		THA	ISARO Pruchya JONES Maximus Parapol	_	6-4 3-6 [10-7]	_
	BAATAR Oyunbat SUKHBAATAR Sukhjargal		MGL	6-0 6-1	ISARO Pruchya JONES Maximus Parapol		
	ISROILOV Sunatullo MUKHIDINOV Firuz		TJK	BARKI Nathan Anthony RUNGKAT Christopher B (7)	6-3 4-6 [10-7]		Gold Medal
248	BARKI Nathan Anthony RUNGKAT Christopher B	(7)	INA	6-0 6-0			HSU Yu-hsiou JUNG Jason
	HAZAWA Shinji UESUGI Kaito	(5)	JPN	HAZAWA Shinji UESUGI Kaito (5)	-		6-4 6-4
	BAATAR Oyunbold PUNTSAG Sukhbaatar		MGL	6-0 6-0	HAZAWA Shinji UESUGI Kaito (5)	-	
	ISROILOV Bakhtiyor SAIDOV Sobir		TJK	YEVSEYEV Denis ZHUKAYEV Beibit	7-5 7-5		
	YEVSEYEV Denis ZHUKAYEV Beibit		KAZ	6-0 6-0		HONG Seongchan KWON Soonwoo	_
511	HONG Seongchan KWON Soonwoo		KOR	HONG Seongchan KWON Soonwoo	-	6-2 6-4	
1263	WONG Chak Lam Coleman WONG Hong Kit		HKG	6-2 6-2	HONG Seongchan KWON Soonwoo		
630	SUKSUMRAN Thantub TRONGCHAROENCHAIKULW		THA	SUKSUMRAN Thantub TRONGCHAROENCHAIKUL W	6-3 6-3		
167	ALCANTARA Francis C GONZALES Ruben	(4)	PHI	4-6 6-4 [10-5]			MYNENI Saketh RAMANATHAN Ramkumar (2)
438	HO Chenjui WU Tung-lin	(6)	TPE	WU Yibing ZHANG Zhizhen	1		6-1 6-7(6) [10-0]
614	WU Yibing ZHANG Zhizhen		CHN	6-3 6-0	WU Yibing ZHANG Zhizhen	-	
1713	ALHARRASI Mubarak NAIF Mashari		QAT	ALHARRASI Mubarak NAIF Mashari	6-3 6-4		
	LAM Chin Lok LEUNG Ho Tin Marco		MAC	6-3 6-1		MYNENI Saketh RAMANATHAN Ramkumar (2	Silver Medal
	MILUSHEV Amir SHIN Maksim		UZB	SUSANTO Ignatius A SUSANTO David Agung	1	6-1 7-6(8)	MYNENI Saketh
	SUSANTO Ignatius A SUSANTO David Agung		INA	6-2 7-5	MYNENI Saketh RAMANATHAN Ramkumar (2)		RAMANATHAN Ramkumar
00	BASTOLA Abhishek KHADKA Pradip		NEP	MYNENI Saketh RAMANATHAN Ramkumar (2)	6-3 6-2		
	MYNENI Saketh RAMANATHAN Ramkumar	(2)	IND	6-2 6-3			

Note:

Ranking as of 18 SEP 2023.

TENMDOUBLES-----_75 1

Timing and Results provided by Bornan Report Created FRI 29 SEP 2023 12:12













Draw

对阵表

As of FRI 22 SEP 2023

Rank	1st Round	Seed	NOC	2 nd Round	Quarterfinals	Semifinals	Final
				1	~~		
	BHAMBRI Yuki BOPANNA Rohan Machanda	(1)	IND	BHAMBRI Yuki BOPANNA Rohan Machanda (1)			
				(1)			
	Bye ALQAHTANI Bader					1	
	MUBARAK Abdulhamid		KUW				
	FOMIN Sergey		UZB				
494	SULTANOV Khumoyun FERREIRA Guterres A						
	MENDES Antonio		TLS				
400	KHAN Aqeel		PAK				
234	QURESHI Aisam UI Haq HSU Yu-hsiou			-			
688	JUNG Jason		TPE				
	TE Rigele	(8)	CHN				
	BU Yunchaokete NAM Jisung						
185	SONG Minkyu	(3)	KOR				
1188	LY Nam Hoang		VIE				
326	NGUYEN Van Phuong LOMAKIN Grigoriy		1/ / 7]	
	POPKO Dmitriy		KAZ				
	ALHARRASI Issa NAIF Rashed		QAT				
362	ISARO Pruchya		TIIA				
471	JONES Maximus Parapol		THA				
	BAATAR Oyunbat SUKHBAATAR Sukhjargal		MGL				
	ISROILOV Sunatullo		TIV			1	Gold Medal
450	MUKHIDINOV Firuz		TJK				
	BARKI Nathan Anthony RUNGKAT Christopher B	(7)	INA				
	HAZAWA Shinji	(5)	JPN				
129	UESUGI Kaito	(3)	01 14				
	BAATAR Oyunbold PUNTSAG Sukhbaatar		MGL				
	ISROILOV Bakhtiyor		TJK				
644	SAIDOV Sobir YEVSEYEV Denis						
	ZHUKAYEV Beibit		KAZ				
	HONG Seongchan		KOR				
511 564	KWON Soonwoo WONG Chak Lam Coleman						
1263	WONG Hong Kit		HKG	[
	SUKSUMRAN Thantub TRONGCHAROENCHAIKUL W		THA				
	ALCANTARA Francis C	/4\					
	GONZALES Ruben	(4)	PHI				
	HO Chenjui WU Tung-lin	(6)	TPE				
	WU Yibing		CHN				
614	ZHANG Zhizhen		CHN			1	
1/13 	ALHARRASI Mubarak NAIF Mashari		QAT				
	LAM Chin Lok		MAC				
	LEUNG Ho Tin Marco MILUSHEV Amir		WIAO				Silver Medal
782	MILUSHEV Amir SHIN Maksim		UZB				
1002	SUSANTO Ignatius A		INA				
1003	SUSANTO David Agung BASTOLA Abhishek]	
	KHADKA Pradip		NEP				
	MYNENI Saketh Sai	(2)	IND				
186	RAMANATHAN Ramkumar	\-/]			

Note:

Ranking as of 18 SEP 2023.

Timing and Results provided by Bornan Report Created FRI 22 SEP 2023 18:44







杭州奥体中心网球中心

FRI 29 SEP 2023







Match Statistics

技术统计

W	HSU Yu-hsiou/JUNG Jason	TPE	6	6
	MYNENI Saketh/RAMANATHAN Ramkumar(2)	IND	4	4
	Match duration	: 1h12min	35min	37min

HOC Tennis Centre CC

	HSU Y/JUN	NG Jason		MYNEN	II Saketh/RAMA	ANATHAN Ramkumar
Set 1	Set 2	Match Tie-break Total		Set 1	Set 2	Match Tie-break Total
0	0	0	Total Aces	4	1	5
1	0	1	Double Faults	1	2	3
13/26 (50%)	17/23 (74%)	30/49 (61%)	1st Serve	13/23 (57%)	22/36 (61%)	35/59 (59%)
12/13 (92%)	14/17 (82%)	26/30 (87%)	Points Won on 1st Serve	13/13 (100%)	18/22 (82%)	31/35 (89%)
12/13 (92%)	6/6 (100%)	18/19 (95%)	2nd Serve	9/10 (90%)	12/14 (86%)	21/24 (88%)
8/12 (67%)	6/6 (100%)	14/18 (78%)	Points Won on 2nd Serve	5/9 (56%)	3/12 (25%)	8/21 (38%)
20/26 (77%)	20/23 (87%)	40/49 (82%)	Total Serve Points Won	18/23 (78%)	21/36 (58%)	39/59 (66%)
0/13 (0%)	4/22 (18%)	4/35 (11%)	Receiving 1st Points Won	1/13 (8%)	3/17 (18%)	4/30 (13%)
4/9 (44%)	9/12 (75%)	13/21 (62%)	Receiving 2nd Points Won	4/12 (33%)	0/6 (0%)	4/18 (22%)
5/23 (22%)	15/36 (42%)	20/59 (34%)	Receiving Points Won	6/26 (23%)	3/23 (13%)	9/49 (18%)
0/0 (0)	0/0 (0)	0/0 (0)	Break Points Saved	0/1 (0%)	3/4 (75%)	3/5 (60%)
1/1 (100%)	1/4 (25%)	2/5 (40%)	Break Points Converted	0/0 (0)	0/0 (0)	0/0 (0)
25/49 (51%)	35/59 (59%)	60/108 (56%)	Total Points Won	24/49 (49%)	24/59 (41%)	48/108 (44%)

Set 1	HSU Y/JUNG Jason	0	*1	1	*2	3	*4	4	*5	5	*6
Set i	MYNENI Saketh/RAMANATHAN Ramkumar	*1	1	*2	2	*2	2	*3	3	*4	4

Set 2	HSU Y/JUNG Jason	0	*1	1	*2	2	*3	3	*4	5	*6
Set 2	MYNENI Saketh/RAMANATHAN Ramkumar	*1	1	*2	2	*3	3	*4	4	*4	4

Legend:

W Winner * Server

Timing and Results provided by Bornan

Report Created FRI 29 SEP 2023 11:30



TENMDOUBLES-----FNL-000100--_73B 1





杭州奥体中心网球中心

THU 28 SEP 2023







Match Statistics

技术统计

W	HSU Yu-hsiou/JUNG Jason	TPE	4	7	[10]
	ISARO Pruchya/JONES Maximus P	THA	6	6(5)	[2]
	Match duration	: 1h50min	50min	48min	10min

HOC Tennis Centre C2

	HSU Y/JU	NG Jason				ISARO P/J	ONES M P	
Set 1	Set 2	Match Tie-break	Total		Set 1	Set 2	Match Tie-break	Total
1	3	0	4	Total Aces	1	4	0	5
1	0	0	1	Double Faults	1	0	1	2
(63%)	30/34 (88%)	3/6 (50%)	53/72 (74%)	1st Serve	18/39 (46%)	22/39 (56%)	1/6 (17%)	41/84 (49%)
(60%)	25/30 (83%)	3/3 (100%)	40/53 (76%)	Points Won on 1st Serve	12/18 (67%)	17/22 (77%)	0/1 (0%)	29/41 (71%)
(92%)	4/4 (100%)	3/3 (100%)	18/19 (95%)	2nd Serve	20/21 (95%)	17/17 (100%)	4/5 (80%)	41/43 (95%)
(46%)	3/4 (75%)	3/3 (100%)	11/18 (61%)	Points Won on 2nd Serve	12/20 (60%)	11/17 (65%)	2/4 (50%)	25/41 (61%)
(53%)	28/34 (82%)	6/6 (100%)	51/72 (71%)	Total Serve Points Won	24/39 (62%)	28/39 (72%)	2/6 (33%)	54/84 (64%)
(33%)	5/22 (23%)	1/1 (100%)	12/41 (29%)	Receiving 1st Points Won	8/20 (40%)	5/30 (17%)	0/3 (0%)	13/53 (25%)
(40%)	6/17 (35%)	2/4 (50%)	16/41 (39%)	Receiving 2nd Points Won	6/11 (55%)	1/4 (25%)	0/3 (0%)	7/18 (39%)
(39%)	11/39 (28%)	4/6 (67%)	30/84 (36%)	Receiving Points Won	15/32 (47%)	6/34 (18%)	0/6 (0%)	21/72 (29%)
2 (0%)	0/0 (0)	0/0 (0)	0/2 (0%)	Break Points Saved	3/4 (75%)	1/1 (100%)	0/0 (0)	4/5 (80%)
(25%)	0/1 (0%)	0/0 (0)	1/5 (20%)	Break Points Converted	2/2 (100%)	0/0 (0)	0/0 (0)	2/2 (100%)
(45%)	39/73 (53%)	10/12 (83%)	81/156 (52%)	Total Points Won	39/71 (55%)	34/73 (47%)	2/12 (17%)	75/156 (48%)

	1												
Set 1	HSU Y/JUNG Jason	*1	1	*1	1	*2	2	*3	4	*4	4		
Jet 1	ISARO P/JONES M P	0	*1	2	*3	3	*4	4	*4	5	*6		
Set 2	HSU Y/JUNG Jason	*1	1	*2	2	*3	3	*4	4	*5	5	*6	6 7
Set 2	ISARO P/JONES M P	0	*1	1	*2	2	*3	3	*4	4	*5	5	*6 6(5)
Match Tie-break	HSU Y/JUNG Jason	1	*2	*3	3	3	*4	*5	6	7	*8	*9	10
Watch He-break	ISARO P/JONES M P	*0	0	0	*1	*2	2	2	*2	*2	2	2	*2

Legend:

W Winner Server

Timing and Results provided by Bornan Report Created THU 28 SEP 2023 14:04

















THU 28 SEP 2023

Match Statistics

技术统计

	HONG Seongchan/KWON Soonwoo	KOR	1	7	[0]
W	MYNENI Saketh/RAMANATHAN Ramkumar(2)		6	6(6)	[10]
	Match duration:	1h37min	25min	1h3min	8min

HOC Tennis Centre CC

	HONG S/F	KWON S			MYNEN	II Saketh/RAM/	ANATHAN Ran	nkumar
Set 1	Set 2	Match Tie-break	Total		Set 1	Set 2	Match Tie-break	Total
1	0	0	1	Total Aces	0	1	0	1
1	1	0	2	Double Faults	0	0	0	o
8/16 (50%)	33/50 (66%)	4/5 (80%)	45/71 (63%)	1st Serve	14/21 (67%)	28/40 (70%)	2/5 (40%)	44/66 (67%)
5/8 (63%)	23/33 (70%)	0/4 (0%)	28/45 (62%)	Points Won on 1st Serve	10/14 (71%)	21/28 (75%)	2/2 (100%)	33/44 (75%)
7/8 (88%)	16/17 (94%)	1/1 (100%)	24/26 (92%)	2nd Serve	7/7 (100%)	12/12 (100%)	3/3 (100%)	22/22 (100%)
3/7 (43%)	9/16 (56%)	0/1 (0%)	12/24 (50%)	Points Won on 2nd Serve	6/7 (86%)	6/12 (50%)	3/3 (100%)	15/22 (68%)
8/16 (50%)	32/50 (64%)	0/5 (0%)	40/71 (56%)	Total Serve Points Won	16/21 (76%)	27/40 (68%)	5/5 (100%)	48/66 (73%)
4/14 (29%)	7/28 (25%)	0/2 (0%)	11/44 (25%)	Receiving 1st Points Won	3/8 (38%)	10/33 (30%)	4/4 (100%)	17/45 (38%)
1/7 (14%)	6/12 (50%)	0/3 (0%)	7/22 (32%)	Receiving 2nd Points Won	4/7 (57%)	7/16 (44%)	1/1 (100%)	12/24 (50%)
5/21 (24%)	13/40 (33%)	0/5 (0%)	18/66 (27%)	Receiving Points Won	8/16 (50%)	18/50 (36%)	5/5 (100%)	31/71 (44%)
3/5 (60%)	6/7 (86%)	0/0 (0)	9/12 (75%)	Break Points Saved	0/0 (0)	0/1 (0%)	0/0 (0)	0/1 (0%)
0/0 (0)	1/1 (100%)	0/0 (0)	1/1 (100%)	Break Points Converted	2/5 (40%)	1/7 (14%)	0/0 (0)	3/12 (25%)
13/37 (35%)	45/90 (50%)	0/10 (0%)	58/137 (42%)	Total Points Won	24/37 (65%)	45/90 (50%)	10/10 (100%)	79/137 (58%)

Sot 1	HONG S/KWON S	0	*1	1	*1	1	*1	1
J 361 1	MYNENI Saketh/RAMANATHAN Ramkumar	*1	1	*2	3	*4	5	*6

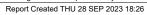
Set 2	HONG S/KWON S	*1	1	*2	2	*3	3	*3	3	*4	5	*6	6	7
Set 2	MYNENI Saketh/RAMANATHAN Ramkumar	0	*1	1	*2	2	*3	4	*5	5	*5	5	*6	6(6)

Γ	HONG S/KWON S	0	*0	*0	0	0	*0	*0	0	0	*0
	MYNENI Saketh/RAMANATHAN Ramkumar	*1	2	3	*4	*5	6	7	*8	*9	10

Legend:

W Winner Server

Timing and Results provided by Bornan





TENMDOUBLES-----SFNL000200--_73B 1





杭州奥体中心网球中心



1/4决赛





WED 27 SEP 2023

Match Statistics

技术统计

	FOMIN Sergey/SULTANOV Khumoyun	UZB	2	3
W	HSU Yu-hsiou/JUNG Jason	TPE	6	6
	Match duration:	1h4min	28min	36min

HOC Tennis Centre C2

	FOMIN S/SU	ILTANOV K			HSU Y/JUI	NG Jason	
Set 1	Set 2	Match Tie-break Total		Set 1	Set 2	Match Tie-break	Total
0	1	1	Total Aces	1	3		4
0	0	0	Double Faults	1	2		3
15/22 (68%)	13/19 (68%)	28/41 (68%)	1st Serve	14/21 (67%)	23/32 (72%)		37/53 (70%)
11/15 (73%)	10/13 (77%)	21/28 (75%)	Points Won on 1st Serve	11/14 (79%)	16/23 (70%)		27/37 (73%)
7/7 (100%)	6/6 (100%)	13/13 (100%)	2nd Serve	6/7 (86%)	7/9 (78%)		13/16 (81%)
0/7 (0%)	4/6 (67%)	4/13 (31%)	Points Won on 2nd Serve	5/6 (83%)	7/7 (100%)		12/13 (92%)
11/22 (50%)	14/19 (74%)	25/41 (61%)	Total Serve Points Won	16/21 (76%)	23/32 (72%)		39/53 (74%)
3/14 (21%)	7/23 (30%)	10/37 (27%)	Receiving 1st Points Won	4/15 (27%)	3/13 (23%)		7/28 (25%)
1/6 (17%)	0/7 (0%)	1/13 (8%)	Receiving 2nd Points Won	7/7 (100%)	2/6 (33%)		9/13 (69%)
5/21 (24%)	9/32 (28%)	14/53 (26%)	Receiving Points Won	11/22 (50%)	5/19 (26%)		16/41 (39%)
0/2 (0%)	2/3 (67%)	2/5 (40%)	Break Points Saved	0/0 (0)	2/2 (100%)		2/2 (100%)
0/0 (0)	0/2 (0%)	0/2 (0%)	Break Points Converted	2/2 (100%)	1/3 (33%)		3/5 (60%)
16/43 (37%)	23/51 (45%)	39/94 (42%)	Total Points Won	27/43 (63%)	28/51 (55%)		55/94 (59%)

Set 1	FOMIN S/SULTANOV K	0	*0	0	*1	1	*2	2	*2
Set 1	HSU Y/JUNG Jason	*1	2	*3	3	*4	4	*5	6

Set 2	FOMIN S/SULTANOV K	0	*1	1	*2	2	*2	2	*3	3
Set 2	HSU Y/JUNG Jason	*1	1	*2	2	*3	4	*5	5	*6

Legend:

W Winner * Server

Timing and Results provided by Bornan

Report Created WED 27 SEP 2023 17:52



TENMDOUBLES------QFNL000100--_73B 1





杭州奥体中心网球中心

WED 27 SEP 2023







Match Statistics

技术统计

	NAM Jisung/SONG Minkyu(3)	KOR	4	6	[7]
w	ISARO Pruchya/JONES Maximus P	THA	6	3	[10]
	Match d	uration: 1h42min	44min	45min	11min

HOC Tennis Centre C3

	NAM Jisung/S	ONG Minkyu				ISARO P/J	ONES M P	
Set 1	Set 2	Match Tie-break	Total		Set 1	Set 2	Match Tie-break	Total
0	2	0	2	Total Aces	1	0	1	2
1	1	0	2	Double Faults	1	3	0	4
17/25 (68%)	23/33 (70%)	6/8 (75%)	46/66 (70%)	1st Serve	18/30 (60%)	10/22 (46%)	6/9 (67%)	34/61 (56%)
10/17 (59%)	19/23 (83%)	5/6 (83%)	34/46 (74%)	Points Won on 1st Serve	14/18 (78%)	9/10 (90%)	4/6 (67%)	27/34 (79%)
7/8 (88%)	9/10 (90%)	2/2 (100%)	18/20 (90%)	2nd Serve	11/12 (92%)	9/12 (75%)	3/3 (100%)	23/27 (85%)
4/7 (57%)	4/9 (44%)	0/2 (0%)	8/18 (44%)	Points Won on 2nd Serve	6/11 (55%)	5/9 (56%)	3/3 (100%)	14/23 (61%)
14/25 (56%)	23/33 (70%)	5/8 (63%)	42/66 (64%)	Total Serve Points Won	20/30 (67%)	14/22 (64%)	7/9 (78%)	41/61 (67%)
4/18 (22%)	1/10 (10%)	2/6 (33%)	7/34 (21%)	Receiving 1st Points Won	7/17 (41%)	4/23 (17%)	1/6 (17%)	12/46 (26%)
5/11 (46%)	4/9 (44%)	0/3 (0%)	9/23 (39%)	Receiving 2nd Points Won	3/7 (43%)	5/9 (56%)	2/2 (100%)	10/18 (56%)
10/30 (33%)	8/22 (36%)	2/9 (22%)	20/61 (33%)	Receiving Points Won	11/25 (44%)	10/33 (30%)	3/8 (38%)	24/66 (36%)
2/4 (50%)	3/3 (100%)	0/0 (0)	5/7 (71%)	Break Points Saved	0/1 (0%)	0/1 (0%)	0/0 (0)	0/2 (0%)
1/1 (100%)	1/1 (100%)	0/0 (0)	2/2 (100%)	Break Points Converted	2/4 (50%)	0/3 (0%)	0/0 (0)	2/7 (29%)
24/55 (44%)	31/55 (56%)	7/17 (41%)	62/127 (49%)	Total Points Won	31/55 (56%)	24/55 (44%)	10/17 (59%)	65/127 (51%)

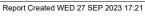
Set 1	NAM Jisung/SONG Minkyu	*1	1	*1	2	*3	3	*3	3	*4	4
Set i	ISARO P/JONES M P	0	*1	2	*2	2	*3	4	*5	5	*6
Set 2	NAM Jisung/SONG Minkyu	*1	1	*2	2	*3	4	*5	5	*6	

Match Tie-break	NAM Jisung/SONG Minkyu	0	*1	*1	2	2	*3	*4	4	4	*5	*5	5	6	*6	*7	7	7	
	Match Tie-break	ISARO P/JONES M P	*1	1	2	*2	*3	3	3	*4	*5	5	6	*7	*7	8	8	*9	*10

Legend:

W Winner * Server

Timing and Results provided by Bornan





TENMDOUBLES------QFNL000200--_73B 1





杭州奥体中心网球中心

WED 27 SEP 2023







Match Statistics

技术统计

	HAZAWA Shinji/UESUGI Kaito(5)	JPN	2	4
W	HONG Seongchan/KWON Soonwoo	KOR	6	6
	Match duration:	1h9min	31min	38min

HOC Tennis Centre C3

	HAZAWA S/	UESUGI K			HONG S/I	KWON S
Set 1	Set 2	Match Total Tie-break		Set 1	Set 2	Match Total Tie-break
2	2	4	Total Aces	0	2	2
2	0	2	Double Faults	0	3	3
24/34 (71%)	21/34 (62%)	45/68 (66%)	1st Serve	11/23 (48%)	18/32 (56%)	29/55 (53%)
13/24 (54%)	11/21 (52%)	24/45 (53%)	Points Won on 1st Serve	10/11 (91%)	12/18 (67%)	22/29 (76%)
8/10 (80%)	13/13 (100%)	21/23 (91%)	2nd Serve	12/12 (100%)	11/14 (79%)	23/26 (89%)
4/8 (50%)	8/13 (62%)	12/21 (57%)	Points Won on 2nd Serve	8/12 (67%)	8/11 (73%)	16/23 (70%)
17/34 (50%)	19/34 (56%)	36/68 (53%)	Total Serve Points Won	18/23 (78%)	20/32 (63%)	38/55 (69%)
1/11 (9%)	6/18 (33%)	7/29 (24%)	Receiving 1st Points Won	11/24 (46%)	10/21 (48%)	21/45 (47%)
4/12 (33%)	3/11 (27%)	7/23 (30%)	Receiving 2nd Points Won	4/8 (50%)	5/13 (39%)	9/21 (43%)
5/23 (22%)	12/32 (38%)	17/55 (31%)	Receiving Points Won	17/34 (50%)	15/34 (44%)	32/68 (47%)
4/6 (67%)	4/6 (67%)	8/12 (67%)	Break Points Saved	2/2 (100%)	1/2 (50%)	3/4 (75%)
0/2 (0%)	1/2 (50%)	1/4 (25%)	Break Points Converted	2/6 (33%)	2/6 (33%)	4/12 (33%)
22/57 (39%)	31/66 (47%)	53/123 (43%)	Total Points Won	35/57 (61%)	35/66 (53%)	70/123 (57%)

Set 1	HAZAWA S/UESUGI K	*1	1	*2	2	*2	2	*2	2
Set i	HONG S/KWON S	0	*1	1	*2	3	*4	5	*6

Set 2	HAZAWA S/UESUGI K	*1	2	*2	2	*3	3	*3	3	*4	4
Set 2	HONG S/KWON S	0	*0	1	*2	2	*3	4	*5	5	*6

Legend:

W Winner * Server

Timing and Results provided by Bornan

Report Created WED 27 SEP 2023 18:48







TENMDOUBLES------QFNL000300--_73B 1

Page 1/1



杭州奥体中心网球中心

WED 27 SEP 2023



1/4决赛





Match Statistics

技术统计

	WU Yibing/ZHANG Zhizhen	CHN	1	6(8)
w	MYNENI Saketh/RAMANATHAN Ramkumar(2)	IND	6	7
	Match duration:	1h22min	30min	51min

HOC Tennis Centre CC

	WU Yibing/	ZHANG Z		MYNEN	NI Saketh/RAMA	NATHAN Ramkumar
Set 1	Set 2	Match Tie-break Total		Set 1	Set 2	Match Tie-break Total
0	0	0	Total Aces	1	2	3
1	0	1	Double Faults	0	0	0
18/23 (78%)	31/43 (72%)	49/66 (74%)	1st Serve	21/30 (70%)	27/37 (73%)	48/67 (72%)
9/18 (50%)	23/31 (74%)	32/49 (65%)	Points Won on 1st Serve	16/21 (76%)	24/27 (89%)	40/48 (83%)
4/5 (80%)	12/12 (100%)	16/17 (94%)	2nd Serve	9/9 (100%)	10/10 (100%)	19/19 (100%)
1/4 (25%)	8/12 (67%)	9/16 (56%)	Points Won on 2nd Serve	5/9 (56%)	6/10 (60%)	11/19 (58%)
10/23 (44%)	31/43 (72%)	41/66 (62%)	Total Serve Points Won	21/30 (70%)	30/37 (81%)	51/67 (76%)
5/21 (24%)	3/27 (11%)	8/48 (17%)	Receiving 1st Points Won	9/18 (50%)	8/31 (26%)	17/49 (35%)
4/9 (44%)	4/10 (40%)	8/19 (42%)	Receiving 2nd Points Won	3/4 (75%)	4/12 (33%)	7/16 (44%)
9/30 (30%)	7/37 (19%)	16/67 (24%)	Receiving Points Won	13/23 (57%)	12/43 (28%)	25/66 (38%)
4/6 (67%)	0/0 (0)	4/6 (67%)	Break Points Saved	1/1 (100%)	0/0 (0)	1/1 (100%)
0/1 (0%)	0/0 (0)	0/1 (0%)	Break Points Converted	2/6 (33%)	0/0 (0)	2/6 (33%)
19/53 (36%)	38/80 (48%)	57/133 (43%)	Total Points Won	34/53 (64%)	42/80 (53%)	76/133 (57%)

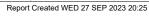
Sot 1	WU Yibing/ZHANG Z	0	*1	1	*1	1	*1	1
Set i	MYNENI Saketh/RAMANATHAN Ramkumar	*1	1	*2	3	*4	5	*6

Set 2	WU Yibing/ZHANG Z	*1	1	*2	2	*3	3	*4	4	*5	5	*6	6	6(8)
Set 2	MYNENI Saketh/RAMANATHAN Ramkumar	0	*1	1	*2	2	*3	3	*4	4	*5	5	*6	7

Legend:

W Winner * Server

Timing and Results provided by Bornan









杭州奥体中心网球中心

Tennis 网球 Men's Doubles 男子双打 Round 2

第二轮





MON 25 SEP 2023

Match Statistics

技术统计

	BHAMBRI Yuki/BOPANNA Rohan M(1)	IND	6	3	[6]
w	FOMIN Sergey/SULTANOV Khumoyun	UZB	2	6	[10]
	Match duration	n: 1h26min	34min	40min	11min

HOC Tennis Centre CC

	BHAMBRI Y/B	OPANNA R M				FOMIN S/SU	II TANOV K	
Set 1	Set 2	Match Tie-break	Total		Set 1	Set 2	Match Tie-break	Total
0	1	0	1	Total Aces	0	1	0	1
2	4	0	6	Double Faults	0	0	0	0
13/26 (50%)	23/32 (72%)	7/8 (88%)	43/66 (65%)	1st Serve	17/25 (68%)	26/34 (77%)	7/8 (88%)	50/67 (75%)
9/13 (69%)	15/23 (65%)	3/7 (43%)	27/43 (63%)	Points Won on 1st Serve	10/17 (59%)	16/26 (62%)	5/7 (71%)	31/50 (62%)
11/13 (85%)	5/9 (56%)	1/1 (100%)	17/23 (74%)	2nd Serve	8/8 (100%)	8/8 (100%)	1/1 (100%)	17/17 (100%)
6/11 (55%)	1/5 (20%)	0/1 (0%)	7/17 (41%)	Points Won on 2nd Serve	1/8 (13%)	6/8 (75%)	0/1 (0%)	7/17 (41%)
15/26 (58%)	16/32 (50%)	3/8 (38%)	34/66 (52%)	Total Serve Points Won	11/25 (44%)	22/34 (65%)	5/8 (63%)	38/67 (57%)
7/17 (41%)	10/26 (39%)	2/7 (29%)	19/50 (38%)	Receiving 1st Points Won	4/13 (31%)	8/23 (35%)	4/7 (57%)	16/43 (37%)
7/8 (88%)	2/8 (25%)	1/1 (100%)	10/17 (59%)	Receiving 2nd Points Won	5/11 (46%)	4/5 (80%)	1/1 (100%)	10/17 (59%)
14/25 (56%)	12/34 (35%)	3/8 (38%)	29/67 (43%)	Receiving Points Won	11/26 (42%)	16/32 (50%)	5/8 (63%)	32/66 (49%)
0/1 (0%)	6/8 (75%)	0/0 (0)	6/9 (67%)	Break Points Saved	6/9 (67%)	6/7 (86%)	0/0 (0)	12/16 (75%)
3/9 (33%)	1/7 (14%)	0/0 (0)	4/16 (25%)	Break Points Converted	1/1 (100%)	2/8 (25%)	0/0 (0)	3/9 (33%)
29/51 (57%)	28/66 (42%)	6/16 (38%)	63/133 (47%)	Total Points Won	22/51 (43%)	38/66 (58%)	10/16 (63%)	70/133 (53%)

Set 1	BHAMBRI Y/BOPANNA R M	1	*2	2	*2	3	*4	5	*6
Set i	FOMIN S/SULTANOV K	*0	0	*1	2	*2	2	*2	2

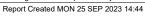
Set 2	BHAMBRI Y/BOPANNA R M	0	*1	1	*1	2	*3	3	*3	
Set 2	FOMIN S/SULTANOV K	*1	1	*2	3	*3	3	*4	5	*6

Match Tie-break	BHAMBRI Y/BOPANNA R M	*0	0	0	*1	*1	1	2	*2	*2	3	3	*4	*5	5	6	*6
Match Tie-break	FOMIN S/SULTANOV K	1	*2	*3		4	*5	*5	6	7	*7	*8	8	8	*9	*9	10

Legend:

W Winner * Server

Timing and Results provided by Bornan







TENMDOUBLES-----8FNL000100--_73B 1





杭州奥体中心网球中心

TUE 26 SEP 2023







Match Statistics

技术统计

	KHAN Aqeel/QURESHI Aisam UI Haq	PAK	6(3)	4
W	HSU Yu-hsiou/JUNG Jason	TPE	7	6
	Match duration: 1	1h56min	1h2min	54min

HOC Tennis Centre C5

	KHAN Aqeel/QI	URESHI A U.			HSU Y/JUI	NG Jason	
Set 1	Set 2	Match Total Tie-break		Set 1	Set 2	Match Tie-break	Total
0	1	1	Total Aces	1	2		3
1	1	2	Double Faults	2	0		2
22/35 (63%)	26/46 (57%)	48/81 (59%)	1st Serve	26/39 (67%)	19/27 (70%)		45/66 (68%)
16/22 (73%)	15/26 (58%)	31/48 (65%)	Points Won on 1st Serve	20/26 (77%)	15/19 (79%)		35/45 (78%)
12/13 (92%)	19/20 (95%)	31/33 (94%)	2nd Serve	11/13 (85%)	8/8 (100%)		19/21 (91%)
9/12 (75%)	8/19 (42%)	17/31 (55%)	Points Won on 2nd Serve	7/11 (64%)	4/8 (50%)		11/19 (58%)
25/35 (71%)	23/46 (50%)	48/81 (59%)	Total Serve Points Won	27/39 (69%)	19/27 (70%)		46/66 (70%)
6/26 (23%)	4/19 (21%)	10/45 (22%)	Receiving 1st Points Won	6/22 (27%)	11/26 (42%)		17/48 (35%)
4/11 (36%)	4/8 (50%)	8/19 (42%)	Receiving 2nd Points Won	3/12 (25%)	11/19 (58%)		14/31 (45%)
12/39 (31%)	8/27 (30%)	20/66 (30%)	Receiving Points Won	10/35 (29%)	23/46 (50%)		33/81 (41%)
0/0 (0)	10/12 (83%)	10/12 (83%)	Break Points Saved	0/0 (0)	1/2 (50%)		1/2 (50%)
0/0 (0)	1/2 (50%)	1/2 (50%)	Break Points Converted	0/0 (0)	2/12 (17%)		2/12 (17%)
37/74 (50%)	31/73 (43%)	68/147 (46%)	Total Points Won	37/74 (50%)	42/73 (58%)		79/147 (54%)

Set 1	KHAN Aqeel/QURESHI A U.	0	*1	1	*2	2	*3	3	*4	4	*5	5	*6	6(3)
Jet 1	HSU Y/JUNG Jason	*1	1	*2	2	*3	3	*4	4	*5	5	*6	6	7

Set 2	KHAN Aqeel/QURESHI A U.	*1	1	*2	2	*3		*3	4	*4	4
Set 2	HSU Y/JUNG Jason	0	*1	1	*2	2	*3		*4	5	*6

Legend:

W Winner * Server

Timing and Results provided by Bornan

Report Created TUE 26 SEP 2023 12:00



TENMDOUBLES-----8FNL000200--_73B 1





杭州奥体中心网球中心

MON 25 SEP 2023

Tennis 网球 Men's Doubles 男子双打 Round 2

第二轮





Match Statistics

技术统计

W	NAM Jisung/SONG Minkyu(3)	KOR	6	5	[10]
	LOMAKIN Grigoriy/POPKO Dmitriy	KAZ	3	7	[7]
	Match o	uration: 1h53min	46min	47min	19min

HOC Tennis Centre C8

	NAM Jisung/S	ONG Minkyu				LOMAKIN G	JPOPKO D	
Set 1	Set 2	Match Tie-break	Total		Set 1	Set 2	Match Tie-break	Total
1	0	1	2	Total Aces	0	1	0	1
2	2	0	4	Double Faults	0	0	0	0
8/30 (60%)	27/37 (73%)	9/9 (100%)	54/76 (71%)	1st Serve	24/36 (67%)	27/37 (73%)	7/8 (88%)	58/81 (72%)
2/18 (67%)	17/27 (63%)	7/9 (78%)	36/54 (67%)	Points Won on 1st Serve	14/24 (58%)	19/27 (70%)	4/7 (57%)	37/58 (64%)
0/12 (83%)	8/10 (80%)	0/0 (0)	18/22 (82%)	2nd Serve	12/12 (100%)	10/10 (100%)	1/1 (100%)	23/23 (100%)
5/10 (50%)	4/8 (50%)	0/0 (0)	9/18 (50%)	Points Won on 2nd Serve	4/12 (33%)	5/10 (50%)	1/1 (100%)	10/23 (44%)
7/30 (57%)	21/37 (57%)	7/9 (78%)	45/76 (59%)	Total Serve Points Won	18/36 (50%)	24/37 (65%)	5/8 (63%)	47/81 (58%)
0/24 (42%)	8/27 (30%)	3/7 (43%)	21/58 (36%)	Receiving 1st Points Won	6/18 (33%)	10/27 (37%)	2/9 (22%)	18/54 (33%)
8/12 (67%)	5/10 (50%)	0/1 (0%)	13/23 (57%)	Receiving 2nd Points Won	5/10 (50%)	4/8 (50%)	0/0 (0)	9/18 (50%)
8/36 (50%)	13/37 (35%)	3/8 (38%)	34/81 (42%)	Receiving Points Won	13/30 (43%)	16/37 (43%)	2/9 (22%)	31/76 (41%)
3/4 (75%)	2/4 (50%)	0/0 (0)	5/8 (63%)	Break Points Saved	2/5 (40%)	1/2 (50%)	0/0 (0)	3/7 (43%)
3/5 (60%)	1/2 (50%)	0/0 (0)	4/7 (57%)	Break Points Converted	1/4 (25%)	2/4 (50%)	0/0 (0)	3/8 (38%)
5/66 (53%)	34/74 (46%)	10/17 (59%)	79/157 (50%)	Total Points Won	31/66 (47%)	40/74 (54%)	7/17 (41%)	78/157 (50%)

Set 1	NAM Jisung/SONG Minkyu	1	^2	2	^2	2	^3	4	<u>^</u> 5	ь								
Jet 1	LOMAKIN G/POPKO D	*0	0	*1	2	*3	3	*3	3	*3								
Set 2	NAM Jisung/SONG Minkyu	*1	1	*2	2	*3	3	*4	4	*4	5	*5	5					
Set 2	LOMAKIN G/POPKO D	0	*1	1	*2	2	*3	3	*4	5	*5	6	*7					
Match Tie-break	NAM Jisung/SONG Minkyu	*1	1	1	*2	*3	3	4	*4	*5	6	7	*8	*8	8	8	*9	*10
waten He-break	LOMAKIN G/POPKO D	0	*1	*2	2	2	*3	*3	4	4	*4	*4	4	5	*6	*7	7	7

Legend:

W Winner * Server

NAM Jisung/SONG Minkyu

Timing and Results provided by Bornan







杭州奥体中心网球中心

MON 25 SEP 2023







Match Statistics

技术统计

W	ISARO Pruchya/JONES Maximus P	THA	6	4	[10]
	BARKI Nathan A/RUNGKAT C B(7)	INA	3	6	[7]
	Match dura	ation: 1h47min	49min	46min	11min

HOC Tennis Centre C3

	ES M P				BARKI N A/RU	JNGKAT C B	
	Match Tie-break	Total		Set 1	Set 2	Match Tie-break	Total
	1	5	Total Aces	0	0	0	0
	1	1	Double Faults	0	0	0	0
3/69	3/8 (38%)	36/69 (52%)	1st Serve	18/26 (69%)	19/28 (68%)	7/9 (78%)	44/63 (70%)
3/36	3/3 (100%)	28/36 (78%)	Points Won on 1st Serve	11/18 (61%)	14/19 (74%)	4/7 (57%)	29/44 (66%)
2/33	4/5 (80%)	32/33 (97%)	2nd Serve	8/8 (100%)	9/9 (100%)	2/2 (100%)	19/19 (100%)
)/32	3/4 (75%)	20/32 (63%)	Points Won on 2nd Serve	5/8 (63%)	6/9 (67%)	1/2 (50%)	12/19 (63%)
3/69	6/8 (75%)	48/69 (70%)	Total Serve Points Won	16/26 (62%)	20/28 (71%)	5/9 (56%)	41/63 (65%)
5/44	3/7 (43%)	15/44 (34%)	Receiving 1st Points Won	3/14 (21%)	5/19 (26%)	0/3 (0%)	8/36 (22%)
′/19	1/2 (50%)	7/19 (37%)	Receiving 2nd Points Won	3/13 (23%)	8/15 (53%)	1/4 (25%)	12/32 (38%)
2/63	4/9 (44%)	22/63 (35%)	Receiving Points Won	6/27 (22%)	13/34 (38%)	2/8 (25%)	21/69 (30%)
5/6	0/0 (0)	5/6 (83%)	Break Points Saved	0/1 (0%)	0/0 (0)	0/0 (0)	0/1 (0%)
i/1 (0/0 (0)	1/1 (100%)	Break Points Converted	0/0 (0)	1/6 (17%)	0/0 (0)	1/6 (17%)
/132	0/17 (59%)	70/132 (53%)	Total Points Won	22/53 (42%)	33/62 (53%)	7/17 (41%)	62/132 (47%)

Set 1	ISARO P/JONES M P	*1	1	*2	2	*3	4	*5	5	*6								
Set i	BARKI N A/RUNGKAT C B	0	*1	1	*2	2	*2	2	*3	3								
S-4-2	ISARO P/JONES M P	0	*1	1	*2	2	*3	3	*4	4	*4							
Set 2	BARKI N A/RUNGKAT C B	*1	1	*2	2	*3	3	*4	4	*5	6							
Match Tip brook	ISARO P/JONES M P	0	*1	*2	3	3	*4	*5	6	6	*7	*7	7	8	*8	*9	9	10
Match Tie-break	BARKI N A/RUNGKAT C B	*1	1	1	*1	*2	2	2	*2	*3	3	4	*5	*5	6	6	*7	*7

Legend:

W Winner Server

Timing and Results provided by Bornan



Page 1/1



TENMDOUBLES-----8FNL000400--_73B 1



杭州奥体中心网球中心

MON 25 SEP 2023



第二轮





Match Statistics

技术统计

W	HAZAWA Shinji/UESUGI Kaito(5)	JPN	7	7
	YEVSEYEV Denis/ZHUKAYEV Beibit	KAZ	5	5
	Match duratio	n: 1h39min	49min	50min

HOC Tennis Centre C6

	HAZAWA S/I	UESUGI K			YEVSEYEV D/	ZHUKAYEV B	
Set 1	Set 2	Match Total Tie-break		Set 1	Set 2	Match Tie-break	Total
1	1	2	Total Aces	2	0		2
3	1	4	Double Faults	0	2		2
31/44 (71%)	28/40 (70%)	59/84 (70%)	1st Serve	23/32 (72%)	22/42 (52%)		45/74 (61%)
21/31 (68%)	21/28 (75%)	42/59 (71%)	Points Won on 1st Serve	17/23 (74%)	16/22 (73%)		33/45 (73%)
10/13 (77%)	11/12 (92%)	21/25 (84%)	2nd Serve	9/9 (100%)	18/20 (90%)		27/29 (93%)
6/10 (60%)	6/11 (55%)	12/21 (57%)	Points Won on 2nd Serve	1/9 (11%)	11/18 (61%)		12/27 (44%)
27/44 (61%)	27/40 (68%)	54/84 (64%)	Total Serve Points Won	18/32 (56%)	27/42 (64%)		45/74 (61%)
6/23 (26%)	6/22 (27%)	12/45 (27%)	Receiving 1st Points Won	10/31 (32%)	7/28 (25%)		17/59 (29%)
8/9 (89%)	7/18 (39%)	15/27 (56%)	Receiving 2nd Points Won	4/10 (40%)	5/11 (46%)		9/21 (43%)
14/32 (44%)	15/42 (36%)	29/74 (39%)	Receiving Points Won	17/44 (39%)	13/40 (33%)		30/84 (36%)
2/3 (67%)	1/1 (100%)	3/4 (75%)	Break Points Saved	2/4 (50%)	1/2 (50%)		3/6 (50%)
2/4 (50%)	1/2 (50%)	3/6 (50%)	Break Points Converted	1/3 (33%)	0/1 (0%)		1/4 (25%)
41/76 (54%)	42/82 (51%)	83/158 (53%)	Total Points Won	35/76 (46%)	40/82 (49%)		75/158 (48%)

Set 1	HAZAWA S/UESUGI K	0	*1	1	*2	2	*2	3	*4	4	*5	6	*7
Set 1	YEVSEYEV D/ZHUKAYEV B	*1	1	*2	2	*3	4	*4	4	*5	5	*5	5
					-								
Set 2	HAZAWA S/UESUGI K	0	*1	1	*2	2	*3	3	*4	4	*5	6	*7

Legend:

W Winner * Server

Timing and Results provided by Bornan







杭州奥体中心网球中心

MON 25 SEP 2023







Match Statistics

技术统计

W	HONG Seongchan/KWON Soonwoo	KOR	6	6
	SUKSUMRAN Thantub/TRONGCHAROENCHAIK	THA	3	3
	Match duration	n: 52min	29min	23min

HOC Tennis Centre C3

	HONG S/k	(WON S		SU	JKSUMRAN T/T	RONGCHAROE
Set 1	Set 2	Match Tie-break Total		Set 1	Set 2	Match Tie-break Total
4	2	6	Total Aces	0	2	2
4	0	4	Double Faults	0	0	0
19/28 (68%)	13/17 (77%)	32/45 (71%)	1st Serve	17/26 (65%)	24/30 (80%)	41/56 (73%)
17/19 (90%)	12/13 (92%)	29/32 (91%)	Points Won on 1st Serve	12/17 (71%)	13/24 (54%)	25/41 (61%)
5/9 (56%)	4/4 (100%)	9/13 (69%)	2nd Serve	9/9 (100%)	6/6 (100%)	15/15 (100%)
5/5 (100%)	4/4 (100%)	9/9 (100%)	Points Won on 2nd Serve	3/9 (33%)	3/6 (50%)	6/15 (40%)
22/28 (79%)	16/17 (94%)	38/45 (84%)	Total Serve Points Won	15/26 (58%)	16/30 (53%)	31/56 (55%)
5/17 (29%)	11/24 (46%)	16/41 (39%)	Receiving 1st Points Won	2/19 (11%)	1/13 (8%)	3/32 (9%)
6/9 (67%)	3/6 (50%)	9/15 (60%)	Receiving 2nd Points Won	0/5 (0%)	0/4 (0%)	0/9 (0%)
11/26 (42%)	14/30 (47%)	25/56 (45%)	Receiving Points Won	6/28 (21%)	1/17 (6%)	7/45 (16%)
2/2 (100%)	0/0 (0)	2/2 (100%)	Break Points Saved	2/3 (67%)	2/4 (50%)	4/7 (57%)
1/3 (33%)	2/4 (50%)	3/7 (43%)	Break Points Converted	0/2 (0%)	0/0 (0)	0/2 (0%)
33/54 (61%)	30/47 (64%)	63/101 (62%)	Total Points Won	21/54 (39%)	17/47 (36%)	38/101 (38%)

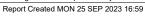
Set 1	HONG S/KWON S	*1	1	*2	2	*3	4	*5	5	*6
Set 1	SUKSUMRAN T/TRONGCHAROE	0	*1	1	*2	2	*2	2	*3	

_											
	Cot 2	HONG S/KWON S	0	*1	2	*3	3	*4	4	*5	6
-	Set 2	SUKSUMRAN T/TRONGCHAROE	*1	1	*1	1	*2	2	*3	3	

Legend:

W Winner Server

Timing and Results provided by Bornan









TENMDOUBLES-----8FNL000600--_73B 1



杭州奥体中心网球中心

MON 25 SEP 2023

Tennis 网球 **Men's Doubles** 男子双打 Round 2

第二轮





Match Statistics

技术统计

W	WU Yibing/ZHANG Zhizhen	CHN	6	6
	ALHARRASI Mubarak/NAIF Mashari	QAT	3	4
	Match duration	: 1h6min	31min	35min

HOC Tennis Centre C2

	WU Yibing/2	ZHANG Z			ALHARRAS	M/NAIF M
Set 1	Set 2	Match Total Tie-break		Set 1	Set 2	Match Tie-break Total
0	4	4	Total Aces	2	1	3
2	1	3	Double Faults	1	4	5
18/27 (67%)	19/29 (66%)	37/56 (66%)	1st Serve	14/24 (58%)	16/25 (64%)	30/49 (61%)
14/18 (78%)	14/19 (74%)	28/37 (76%)	Points Won on 1st Serve	9/14 (64%)	12/16 (75%)	21/30 (70%)
7/9 (78%)	9/10 (90%)	16/19 (84%)	2nd Serve	9/10 (90%)	5/9 (56%)	14/19 (74%)
4/7 (57%)	8/9 (89%)	12/16 (75%)	Points Won on 2nd Serve	4/9 (44%)	4/5 (80%)	8/14 (57%)
18/27 (67%)	22/29 (76%)	40/56 (71%)	Total Serve Points Won	13/24 (54%)	16/25 (64%)	29/49 (59%)
5/14 (36%)	4/16 (25%)	9/30 (30%)	Receiving 1st Points Won	4/18 (22%)	5/19 (26%)	9/37 (24%)
5/9 (56%)	1/5 (20%)	6/14 (43%)	Receiving 2nd Points Won	3/7 (43%)	1/9 (11%)	4/16 (25%)
11/24 (46%)	9/25 (36%)	20/49 (41%)	Receiving Points Won	9/27 (33%)	7/29 (24%)	16/56 (29%)
0/1 (0%)	2/2 (100%)	2/3 (67%)	Break Points Saved	0/2 (0%)	0/1 (0%)	0/3 (0%)
2/2 (100%)	1/1 (100%)	3/3 (100%)	Break Points Converted	1/1 (100%)	0/2 (0%)	1/3 (33%)
29/51 (57%)	31/54 (57%)	60/105 (57%)	Total Points Won	22/51 (43%)	23/54 (43%)	45/105 (43%)

Set 1	WU Yibing/ZHANG Z	*0	0	*1	2	*3	3		5	*6
	ALHARRASI M/NAIF M	1	*2	2	*2	2	*3	3		3

Set 2	WU Yibing/ZHANG Z	0	*1	1	*2	2	*3	4	*5	5	*6
	ALHARRASI M/NAIF M	*1	1	*2	2	*3	3	*3	3	*4	4

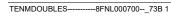
Legend:

W Winner Server

Timing and Results provided by Bornan







Report Created MON 25 SEP 2023 17:43



杭州奥体中心网球中心

Tennis 网球 Men's Doubles 男子双打 Round 2

第二轮





MON 25 SEP 2023

Match Statistics

技术统计

	SUSANTO I A/SUSANTO David A	INA	3	2
W	MYNENI Saketh/RAMANATHAN Ramkumar(2)	IND	6	6
	Match duration	: 1h8min	39min	29min

HOC Tennis Centre C8

;	SUSANTO I A/S	SUSANTO D A		MYNEN	NI Saketh/RAMA	ANATHAN Ramkumar
Set 1	Set 2	Match Tie-break Total		Set 1	Set 2	Match Tie-break Total
0	0	0	Total Aces	2	4	6
0	0	0	Double Faults	0	0	0
21/28 (75%)	16/25 (64%)	37/53 (70%)	1st Serve	24/36 (67%)	11/17 (65%)	35/53 (66%)
12/21 (57%)	9/16 (56%)	21/37 (57%)	Points Won on 1st Serve	17/24 (71%)	11/11 (100%)	28/35 (80%)
7/7 (100%)	9/9 (100%)	16/16 (100%)	2nd Serve	12/12 (100%)	6/6 (100%)	18/18 (100%)
4/7 (57%)	4/9 (44%)	8/16 (50%)	Points Won on 2nd Serve	7/12 (58%)	5/6 (83%)	12/18 (67%)
16/28 (57%)	13/25 (52%)	29/53 (55%)	Total Serve Points Won	24/36 (67%)	16/17 (94%)	40/53 (76%)
7/24 (29%)	0/11 (0%)	7/35 (20%)	Receiving 1st Points Won	9/21 (43%)	7/16 (44%)	16/37 (43%)
5/12 (42%)	1/6 (17%)	6/18 (33%)	Receiving 2nd Points Won	3/7 (43%)	5/9 (56%)	8/16 (50%)
12/36 (33%)	1/17 (6%)	13/53 (25%)	Receiving Points Won	12/28 (43%)	12/25 (48%)	24/53 (45%)
1/2 (50%)	2/4 (50%)	3/6 (50%)	Break Points Saved	2/2 (100%)	0/0 (0)	2/2 (100%)
0/2 (0%)	0/0 (0)	0/2 (0%)	Break Points Converted	1/2 (50%)	2/4 (50%)	3/6 (50%)
28/64 (44%)	14/42 (33%)	42/106 (40%)	Total Points Won	36/64 (56%)	28/42 (67%)	64/106 (60%)

Cot 1	SUSANTO I A/SUSANTO D A	0	*1	1	*2	2	*2	2	*3	3
Set i	MYNENI Saketh/RAMANATHAN Ramkumar	*1	1	*2	2	*3	4	*5	5	*6

Sot 2	SUSANTO I A/SUSANTO D A	*1	1	*1	1	*2	2	*2	2
Set 2	MYNENI Saketh/RAMANATHAN Ramkumar	0	*1	2	*3	3	*4	5	*6

Legend:

W Winner * Server

Timing and Results provided by Bornan

Report Created MON 25 SEP 2023 14:39



TENMDOUBLES-----8FNL000800--_73B 1





杭州奥体中心网球中心

Tennis 网球 Men's Doubles 男子双打 Round 1

第一轮





SUN 24 SEP 2023

Match Statistics

技术统计

	ALQAHTANI Bader/MUBARAK Abdulhamid	KUW	3	1
w	FOMIN Sergey/SULTANOV Khumoyun	UZB	6	6
	Match duratio	n: 1h3min	35min	28min

HOC Tennis Centre C5

	ALQAHTANI B/	MUBARAK A			FOMIN S/SU	JLTANOV K	
Set 1	Set 2	Match Tie-break Total		Set 1	Set 2	Match Tie-break	Total
1	0	1	Total Aces	0	3		3
2	3	5	Double Faults	1	0		1
16/26 (62%)	17/27 (63%)	33/53 (62%)	1st Serve	23/28 (82%)	13/19 (68%)		36/47 (77%)
12/16 (75%)	7/17 (41%)	19/33 (58%)	Points Won on 1st Serve	18/23 (78%)	11/13 (85%)		29/36 (81%)
8/10 (80%)	7/10 (70%)	15/20 (75%)	2nd Serve	4/5 (80%)	6/6 (100%)		10/11 (91%)
3/8 (38%)	4/7 (57%)	7/15 (47%)	Points Won on 2nd Serve	3/4 (75%)	3/6 (50%)		6/10 (60%)
15/26 (58%)	11/27 (41%)	26/53 (49%)	Total Serve Points Won	21/28 (75%)	14/19 (74%)		35/47 (75%)
5/23 (22%)	2/13 (15%)	7/36 (19%)	Receiving 1st Points Won	4/16 (25%)	10/17 (59%)		14/33 (42%)
1/4 (25%)	3/6 (50%)	4/10 (40%)	Receiving 2nd Points Won	5/8 (63%)	3/7 (43%)		8/15 (53%)
7/28 (25%)	5/19 (26%)	12/47 (26%)	Receiving Points Won	11/26 (42%)	16/27 (59%)		27/53 (51%)
0/1 (0%)	3/6 (50%)	3/7 (43%)	Break Points Saved	1/1 (100%)	1/1 (100%)		2/2 (100%)
0/1 (0%)	0/1 (0%)	0/2 (0%)	Break Points Converted	1/1 (100%)	3/6 (50%)		4/7 (57%)
22/54 (41%)	16/46 (35%)	38/100 (38%)	Total Points Won	32/54 (59%)	30/46 (65%)		62/100 (62%)

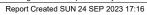
Set 1	ALQAHTANI B/MUBARAK A	0	*1	1	*1	1	*2	2	*3	
Set i	FOMIN S/SULTANOV K	*1	1	*2	3	*4	4	*5	5	*6

Set 2	ALQAHTANI B/MUBARAK A	*1	1	*1	1	*1	1	*1
Set 2	FOMIN S/SULTANOV K	0	*1	2	*3	4	*5	6

Legend:

W Winner * Server

Timing and Results provided by Bornan





TENMDOUBLES-----R32-000200--_73B 1





杭州奥体中心网球中心

MON 25 SEP 2023







Match Statistics

技术统计

	FERREIRA Guterres A/MENDES Antonio	TLS	1	0
W	KHAN Aqeel/QURESHI Aisam UI Haq	PAK	6	6
	Match duration	n: 36min	20min	16min

HOC Tennis Centre C7

	FERREIRA G A	/MENDES A			KHAN Aqeel/Q	URESHI A U.
Set 1	Set 2	Match Tie-break To r	al	Set 1	Set 2	Match Tie-break Total
0	0		0 Total Aces	2	1	3
1	2		3 Double Faults	0	2	2
13/23 (57%)	5/14 (36%)	18/37 (49	6) 1st Serve	10/18 (56%)	12/19 (63%)	22/37 (60%)
7/13 (54%)	0/5 (0%)	7/18 (39	Points Won on 1st Serve	9/10 (90%)	10/12 (83%)	19/22 (86%)
9/10 (90%)	7/9 (78%)	16/19 (84	2nd Serve	8/8 (100%)	5/7 (71%)	13/15 (87%)
3/9 (33%)	2/7 (29%)	5/16 (31	Points Won on 2nd Serve	7/8 (88%)	3/5 (60%)	10/13 (77%)
10/23 (44%)	2/14 (14%)	12/37 (32	Total Serve Points Won	16/18 (89%)	13/19 (68%)	29/37 (78%)
1/10 (10%)	2/12 (17%)	3/22 (14	Receiving 1st Points Won	6/13 (46%)	5/5 (100%)	11/18 (61%)
1/8 (13%)	2/5 (40%)	3/13 (23	Receiving 2nd Points Won	6/9 (67%)	5/7 (71%)	11/16 (69%)
2/18 (11%)	6/19 (32%)	8/37 (22	Receiving Points Won	13/23 (57%)	12/14 (86%)	25/37 (68%)
4/6 (67%)	0/3 (0%)	4/9 (44	Break Points Saved	0/0 (0)	1/1 (100%)	1/1 (100%)
0/0 (0)	0/1 (0%)	0/1 (0	Break Points Converted	2/6 (33%)	3/3 (100%)	5/9 (56%)
12/41 (29%)	8/33 (24%)	20/74 (27	76) Total Points Won	29/41 (71%)	25/33 (76%)	54/74 (73%)

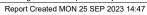
Set 1	FERREIRA G A/MENDES A	0	*0	0	*0	0	*1	1
Set i	KHAN Aqeel/QURESHI A U.	*1	2	*3	4	*5	5	*6

Set 2	FERREIRA G A/MENDES A	*0	0	*0	0	*0	0	
Set 2	KHAN Aqeel/QURESHI A U.	1	*2	3		5	*6	

Legend:

W Winner * Server

Timing and Results provided by Bornan







TENMDOUBLES-----R32-000300--_73B 1





杭州奥体中心网球中心

Tennis 网球 Men's Doubles 男子双打 Round 1

第一轮





SUN 24 SEP 2023

Match Statistics

技术统计

W	V H	HSU Yu-hsiou/JUNG Jason	TPE	2	6	[10]
	Т	ΓΕ Rigele/BU Yunchaokete(8)	CHN	6	3	[7]
			Match duration: 1h36min	35min	43min	16min

HOC Tennis Centre C2

	HSU Y/JU	NG Jason				TE Rige	le/BU Y	
Set 1	Set 2	Match Tie-break	Total		Set 1	Set 2	Match Tie-break	Total
0	2	0	2	Total Aces	5	2	0	7
2	0	0	2	Double Faults	1	0	2	3
15/22 (68%)	21/31 (68%)	4/8 (50%)	40/61 (66%)	1st Serve	15/20 (75%)	15/25 (60%)	5/9 (56%)	35/54 (65%)
8/15 (53%)	12/21 (57%)	4/4 (100%)	24/40 (60%)	Points Won on 1st Serve	13/15 (87%)	9/15 (60%)	4/5 (80%)	26/35 (74%)
5/7 (71%)	10/10 (100%)	4/4 (100%)	19/21 (91%)	2nd Serve	4/5 (80%)	10/10 (100%)	2/4 (50%)	16/19 (84%)
4/5 (80%)	6/10 (60%)	1/4 (25%)	11/19 (58%)	Points Won on 2nd Serve	3/4 (75%)	4/10 (40%)	0/2 (0%)	7/16 (44%)
12/22 (55%)	18/31 (58%)	5/8 (63%)	35/61 (57%)	Total Serve Points Won	16/20 (80%)	13/25 (52%)	4/9 (44%)	33/54 (61%)
2/15 (13%)	6/15 (40%)	1/5 (20%)	9/35 (26%)	Receiving 1st Points Won	7/15 (47%)	9/21 (43%)	0/4 (0%)	16/40 (40%)
1/4 (25%)	6/10 (60%)	2/2 (100%)	9/16 (56%)	Receiving 2nd Points Won	1/5 (20%)	4/10 (40%)	3/4 (75%)	8/19 (42%)
4/20 (20%)	12/25 (48%)	5/9 (56%)	21/54 (39%)	Receiving Points Won	10/22 (46%)	13/31 (42%)	3/8 (38%)	26/61 (43%)
0/2 (0%)	3/4 (75%)	0/0 (0)	3/6 (50%)	Break Points Saved	0/0 (0)	3/4 (75%)	0/0 (0)	3/4 (75%)
0/0 (0)	1/4 (25%)	0/0 (0)	1/4 (25%)	Break Points Converted	2/2 (100%)	1/4 (25%)	0/0 (0)	3/6 (50%)
16/42 (38%)	30/56 (54%)	10/17 (59%)	56/115 (49%)	Total Points Won	26/42 (62%)	26/56 (46%)	7/17 (41%)	59/115 (51%)

Set 1	HSU Y/JUNG Jason	*1	1	*2	2	*2	2	*2	2
Set i	TE Rigele/BU Y	0	*1	1	*2	3	*4	5	*6
	•								

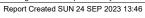
Set 2	HSU Y/JUNG Jason	*1	1	*1	2	*3	3	*4	5	*6
Set 2	TE Rigele/BU Y	0	*1	2	*2	2	*3	3	*3	3

Match Tie-break	HSU Y/JUNG Jason	1	*2	*2	2	2	*3	*3	4	5	*5	*6	6	7	*8	*9	9	10
Watch He-break	TE Rigele/BU Y	*0	0	1	*2	*3	3	4	*4	*4	5	5	*6	*6	6	6	*7	*7

Legend:

W Winner * Server

Timing and Results provided by Bornan







TENMDOUBLES-----R32-000400--_73B 1





杭州奥体中心网球中心

SUN 24 SEP 2023







Match Statistics

技术统计

W	NAM Jisung/SONG Minkyu(3)	KOR	6	7
	LY Nam Hoang/NGUYEN Van Phuong	VIE	4	5
	Match duration	: 1h43min	46min	56min

HOC Tennis Centre C1

	NAM Jisung/S0	ONG Minkyu			LY Nam H/N0	GUYEN V P
Set 1	Set 2	Match Tie-break Total		Set 1	Set 2	Match Tie-break Total
1	1	2	Total Aces	0	0	0
1	1	2	Double Faults	0	2	2
27/34 (79%)	26/41 (63%)	53/75 (71%)	1st Serve	27/35 (77%)	34/40 (85%)	61/75 (81%)
16/27 (59%)	19/26 (73%)	35/53 (66%)	Points Won on 1st Serve	13/27 (48%)	20/34 (59%)	33/61 (54%)
6/7 (86%)	14/15 (93%)	20/22 (91%)	2nd Serve	8/8 (100%)	4/6 (67%)	12/14 (86%)
4/6 (67%)	5/14 (36%)	9/20 (45%)	Points Won on 2nd Serve	5/8 (63%)	1/4 (25%)	6/12 (50%)
20/34 (59%)	24/41 (59%)	44/75 (59%)	Total Serve Points Won	18/35 (51%)	21/40 (53%)	39/75 (52%)
14/27 (52%)	14/34 (41%)	28/61 (46%)	Receiving 1st Points Won	11/27 (41%)	7/26 (27%)	18/53 (34%)
3/8 (38%)	3/4 (75%)	6/12 (50%)	Receiving 2nd Points Won	2/6 (33%)	9/14 (64%)	11/20 (55%)
17/35 (49%)	19/40 (48%)	36/75 (48%)	Receiving Points Won	14/34 (41%)	17/41 (42%)	31/75 (41%)
0/1 (0%)	3/5 (60%)	3/6 (50%)	Break Points Saved	4/6 (67%)	4/7 (57%)	8/13 (62%)
2/6 (33%)	3/7 (43%)	5/13 (39%)	Break Points Converted	1/1 (100%)	2/5 (40%)	3/6 (50%)
37/69 (54%)	43/81 (53%)	80/150 (53%)	Total Points Won	32/69 (46%)	38/81 (47%)	70/150 (47%)

Set 1	NAM Jisung/SONG Minkyu	1	*2	2	*2	2	*3	4	*5	5	*6
Set i	LY Nam H/NGUYEN V P	*0	0	*1	2	*3		*3			4

Set 2	NAM Jisung/SONG Minkyu	1	*2	3	*4	4	*4	4	*4	4	*5	6	*7
361.2	LY Nam H/NGUYEN V P	*0	0	*0	0	*1	2	*3	4	*5	5	*5	5

Legend:

W Winner * Server

Timing and Results provided by Bornan

Report Created SUN 24 SEP 2023 16:54



TENMDOUBLES-----R32-000500--_73B 1





杭州奥体中心网球中心

Tennis 网球 Men's Doubles 男子双打 Round 1

第一轮





SUN 24 SEP 2023

Match Statistics

技术统计

W	LOMAKIN Grigoriy/POPKO Dmi	triy KAZ	7	6
	ALHARRASI Issa/NAIF Rashed	QAT	6(2)	2
		Match duration: 1h26min	58min	28min

HOC Tennis Centre C7

	LOMAKIN G	/POPKO D			ALHARRASI I/	NAIF Rashed
Set 1	Set 2	Match Tie-break Total		Set 1	Set 2	Match Tie-break Total
4	1	5	Total Aces	0	1	1
0	0	0	Double Faults	4	1	5
25/43 (58%)	15/21 (71%)	40/64 (63%)	1st Serve	40/51 (78%)	20/31 (65%)	60/82 (73%)
17/25 (68%)	12/15 (80%)	29/40 (73%)	Points Won on 1st Serve	23/40 (58%)	9/20 (45%)	32/60 (53%)
18/18 (100%)	6/6 (100%)	24/24 (100%)	2nd Serve	7/11 (64%)	10/11 (91%)	17/22 (77%)
12/18 (67%)	5/6 (83%)	17/24 (71%)	Points Won on 2nd Serve	5/7 (71%)	6/10 (60%)	11/17 (65%)
29/43 (67%)	17/21 (81%)	46/64 (72%)	Total Serve Points Won	28/51 (55%)	15/31 (48%)	43/82 (52%)
17/40 (43%)	11/20 (55%)	28/60 (47%)	Receiving 1st Points Won	8/25 (32%)	3/15 (20%)	11/40 (28%)
2/7 (29%)	4/10 (40%)	6/17 (35%)	Receiving 2nd Points Won	6/18 (33%)	1/6 (17%)	7/24 (29%)
23/51 (45%)	16/31 (52%)	39/82 (48%)	Receiving Points Won	14/43 (33%)	4/21 (19%)	18/64 (28%)
3/4 (75%)	0/0 (0)	3/4 (75%)	Break Points Saved	4/5 (80%)	1/3 (33%)	5/8 (63%)
1/5 (20%)	2/3 (67%)	3/8 (38%)	Break Points Converted	1/4 (25%)	0/0 (0)	1/4 (25%)
52/94 (55%)	33/52 (64%)	85/146 (58%)	Total Points Won	42/94 (45%)	19/52 (37%)	61/146 (42%)

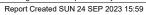
Set 1	LOMAKIN G/POPKO D	*1	2	*2	2	*3		*4	4	*5	5	*6	6	7
Set i	ALHARRASI I/NAIF Rashed	0	*0	1	*2	2	*3			4	*5	5	*6	6(2)

Set 2	LOMAKIN G/POPKO D	0	*1	1	*2	3	*4	5	*6
	ALHARRASI I/NAIF Rashed	*1	1	*2	2	*2	2	*2	2

Legend:

W Winner * Server

Timing and Results provided by Bornan





TENMDOUBLES-----R32-000600--_73B 1



Page 1/1



杭州奥体中心网球中心







SUN 24 SEP 2023

Match Statistics

技术统计

W	ISARO Pruchya/JONES Maximus F	THA	6	6
	BAATAR Oyunbat/SUKHBAATAR S	MGL	0	1
		Match duration: 43min	19min	24min

HOC Tennis Centre C8

-								
		ISARO P/JC	ONES M P			BAATAR O/SU	KHBAATAR S	
	Set 1	Set 2	Match Tie-break Total		Set 1	Set 2	Match Tie-break	Total
	4	0	4	Total Aces	0	0		0
	1	0	1	Double Faults	2	1		3
1	8/13 (62%)	5/13 (39%)	13/26 (50%)	1st Serve	10/17 (59%)	12/27 (44%)		22/44 (50%)
1	8/8 (100%)	5/5 (100%)	13/13 (100%)	Points Won on 1st Serve	2/10 (20%)	6/12 (50%)		8/22 (36%)
İ	4/5 (80%)	8/8 (100%)	12/13 (92%)	2nd Serve	5/7 (71%)	14/15 (93%)		19/22 (86%)
1	4/4 (100%)	7/8 (88%)	11/12 (92%)	Points Won on 2nd Serve	2/5 (40%)	5/14 (36%)		7/19 (37%)
İ	12/13 (92%)	12/13 (92%)	24/26 (92%)	Total Serve Points Won	4/17 (24%)	11/27 (41%)		15/44 (34%)
İ	8/10 (80%)	6/12 (50%)	14/22 (64%)	Receiving 1st Points Won	0/8 (0%)	0/5 (0%)		0/13 (0%)
1	3/5 (60%)	9/14 (64%)	12/19 (63%)	Receiving 2nd Points Won	0/4 (0%)	1/8 (13%)		1/12 (8%)
İ	13/17 (77%)	16/27 (59%)	29/44 (66%)	Receiving Points Won	1/13 (8%)	1/13 (8%)		2/26 (8%)
İ	0/0 (0)	0/0 (0)	0/0 (0)	Break Points Saved	1/4 (25%)	1/4 (25%)		2/8 (25%)
İ	3/4 (75%)	3/4 (75%)	6/8 (75%)	Break Points Converted	0/0 (0)	0/0 (0)		0/0 (0)
İ	25/30 (83%)	28/40 (70%)	53/70 (76%)	Total Points Won	5/30 (17%)	12/40 (30%)		17/70 (24%)

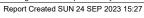
Set 1	ISARO P/JONES M P	1	*2		*4	5	*6
Set i	BAATAR O/SUKHBAATAR S	*0	0	*0	0	*0	0

Set 2	ISARO P/JONES M P	1	*2		*3	4	*5	6
Set 2	BAATAR O/SUKHBAATAR S	*0	0	*1	1	*1	1	*1

Legend:

W Winner * Server

Timing and Results provided by Bornan







TENMDOUBLES-----R32-000700--_73B 1

HOC Tennis Centre 杭州奥体中心网球中心



SUN 24 SEP 2023







Match Statistics

技术统计

	ISROILOV S/MUKHIDINOV Firuz	TJK	0	0
W	BARKI Nathan A/RUNGKAT C B(7)	INA	6	6
		Match duration: 40min	22min	18min

HOC Tennis Centre C6

	ISROILOV S/MUKHIDINOV	ISROILOV S/M	
otal	Set 2 Match Total	Set 2	Set 1
1 Total Aces	1 1	1	0
2 Double Faults	1 2	1	1
1%) 1st Serve	8/16 (50%) 19/35 (54%)	8/16 (50%)	11/19 (58%)
9%) Points Won on 1st Serve	4/8 (50%) 10/19 (53%)	4/8 (50%)	6/11 (55%)
3%) 2nd Serve	7/8 (88%) 14/16 (88%)	7/8 (88%)	7/8 (88%)
Points Won on 2nd Serve	0/7 (0%) 0/14 (0%)	0/7 (0%)	0/7 (0%)
7%) Total Serve Points Won	4/16 (25%) 10/35 (29%)	4/16 (25%)	6/19 (32%)
Receiving 1st Points Won	4/13 (31%) 5/24 (21%)	4/13 (31%)	1/11 (9%)
(2%) Receiving 2nd Points Won	0/4 (0%) 0/6 (0%)	0/4 (0%)	0/2 (0%)
9%) Receiving Points Won	4/17 (24%) 6/31 (19%)	4/17 (24%)	2/14 (14%)
Break Points Saved	2/5 (40%) 3/9 (33%)	2/5 (40%)	1/4 (25%)
(0) Break Points Converted	0/0 (0)	0/0 (0)	0/0 (0)
1%) Total Points Won	8/33 (24%) 16/66 (24%)	8/33 (24%)	8/33 (24%)

Sot 1	ISROILOV S/MUKHIDINOV	*0	0	*0	0	*0	0
Set 1	BARKI N A/RUNGKAT C B	1	*2	3		5	*6
	•						

Set 2	ISROILOV S/MUKHIDINOV	*0	0	*0	0	*0	0
	BARKI N A/RUNGKAT C B	1	*2	3	*4	5	*6

Legend:

W Winner * Server

Timing and Results provided by Bornan

Report Created SUN 24 SEP 2023 17:09



TENMDOUBLES-----R32-000800--_73B 1



Page 1/1



杭州奥体中心网球中心

SUN 24 SEP 2023







Match Statistics

技术统计

W	HAZAWA Shinji/UESUGI Kaito(5)	JPN	6	6
	BAATAR Oyunbold/PUNTSAG Sukhbaatar	MGL	0	0
	Match du	21min	19min	

HOC Tennis Centre C2

	HAZAWA S/	UESUGI K			BAATAR O/F	PUNTSAG S
Set 1	Set 2	Match Total		Set 1	Set 2	Match Tie-break Total
2	4	6	Total Aces	0	0	0
2	1	3	Double Faults	3	0	3
8/14 (57%)	10/13 (77%)	18/27 (67%)	1st Serve	5/15 (33%)	14/24 (58%)	19/39 (49%)
8/8 (100%)	10/10 (100%)	18/18 (100%)	Points Won on 1st Serve	1/5 (20%)	6/14 (43%)	7/19 (37%)
4/6 (67%)	2/3 (67%)	6/9 (67%)	2nd Serve	7/10 (70%)	10/10 (100%)	17/20 (85%)
4/4 (100%)	2/2 (100%)	6/6 (100%)	Points Won on 2nd Serve	2/7 (29%)	2/10 (20%)	4/17 (24%)
12/14 (86%)	12/13 (92%)	24/27 (89%)	Total Serve Points Won	3/15 (20%)	8/24 (33%)	11/39 (28%)
4/5 (80%)	8/14 (57%)	12/19 (63%)	Receiving 1st Points Won	0/8 (0%)	0/10 (0%)	0/18 (0%)
5/7 (71%)	8/10 (80%)	13/17 (77%)	Receiving 2nd Points Won	0/4 (0%)	0/2 (0%)	0/6 (0%)
12/15 (80%)	16/24 (67%)	28/39 (72%)	Receiving Points Won	2/14 (14%)	1/13 (8%)	3/27 (11%)
0/0 (0)	0/0 (0)	0/0 (0)	Break Points Saved	1/4 (25%)	3/6 (50%)	4/10 (40%)
3/4 (75%)	3/6 (50%)	6/10 (60%)	Break Points Converted	0/0 (0)	0/0 (0)	0/0 (0)
24/29 (83%)	28/37 (76%)	52/66 (79%)	Total Points Won	5/29 (17%)	9/37 (24%)	14/66 (21%)


Sot 1	HAZAWA S/UESUGI K	1	*2	3	*4	5	*6
Set 1	BAATAR O/PUNTSAG S	*0	0	*0	0	*0	0

Set 2	HAZAWA S/UESUGI K	1	*2	3	*4	5	*6
	BAATAR O/PUNTSAG S	*0	0	*0	0	*0	0

Legend:

W Winner * Server

Timing and Results provided by Bornan









杭州奥体中心网球中心

SUN 24 SEP 2023







Match Statistics

技术统计

	ISROILOV Bakhtiyor/SAIDOV Sobir	TJK	0	0
W	YEVSEYEV Denis/ZHUKAYEV Beibit	KAZ	6	6
	Match o	10min	13min	

HOC Tennis Centre C7

			1							
	ISROILOV B	/SAIDOV S			YEVSEYEV D/2	ZHUKAYEV B				
Set 1	Set 2	Match Tie-break Total		Set 1	Set 2	Match Tie-break	Total			
0	0	0	Total Aces	3	2		5			
1	4	5	Double Faults	0	1		1			
7/13 (54%)	7/15 (47%)	14/28 (50%)	1st Serve	8/12 (67%)	10/14 (71%)	1	l8/26 (69%)			
0/7 (0%)	2/7 (29%)	2/14 (14%)	Points Won on 1st Serve	8/8 (100%)	9/10 (90%)	1	7/18 (94%)			
5/6 (83%)	4/8 (50%)	9/14 (64%)	2nd Serve	4/4 (100%)	3/4 (75%)		7/8 (88%)			
1/5 (20%)	1/4 (25%)	2/9 (22%)	Points Won on 2nd Serve	4/4 (100%)	3/3 (100%)		7/7 (100%)			
1/13 (8%)	3/15 (20%)	4/28 (14%)	Total Serve Points Won	12/12 (100%)	12/14 (86%)	2	24/26 (92%)			
0/8 (0%)	1/10 (10%)	1/18 (6%)	Receiving 1st Points Won	7/7 (100%)	5/7 (71%)	1	2/14 (86%)			
0/4 (0%)	0/3 (0%)	0/7 (0%)	Receiving 2nd Points Won	4/5 (80%)	3/4 (75%)		7/9 (78%)			
0/12 (0%)	2/14 (14%)	2/26 (8%)	Receiving Points Won	12/13 (92%)	12/15 (80%)	2	24/28 (86%)			
0/3 (0%)	2/5 (40%)	2/8 (25%)	Break Points Saved	0/0 (0)	0/0 (0)		0/0 (0)			
0/0 (0)	0/0 (0)	0/0 (0)	Break Points Converted	3/3 (100%)	3/5 (60%)		6/8 (75%)			
1/25 (4%)	5/29 (17%)	6/54 (11%)	Total Points Won	24/25 (96%)	24/29 (83%)	4	18/54 (89%)			

Set 1	ISROILOV B/SAIDOV S	*0	0	*0	0	*0	0
Set 1	YEVSEYEV D/ZHUKAYEV B	1	*2	3	*4	5	*6

Set 2	ISROILOV B/SAIDOV S	*0	0	*0	0	*0	0
Set 2	YEVSEYEV D/ZHUKAYEV B	1	*2		*4	5	*6

Legend:

W Winner Server

Timing and Results provided by Bornan Report Created SUN 24 SEP 2023 16:35





Page 1/1



TENMDOUBLES-----R32-001000--_73B 1



杭州奥体中心网球中心

SUN 24 SEP 2023







Match Statistics

技术统计

W	HONG Seongchan/KWON Soonwoo K	OR	6	6
	WONG Chak Lam C/WONG Hong Kit H	IKG	2	2
	Match duration: 1l	h4min	34min	30min

HOC Tennis Centre C1

	HONG S/k	(WON S			WONG C L C/V	VONG Hong K	
Set 1	Set 2	Match Tie-break Total		Set 1	Set 2	Match Tie-break	Total
1	3	4	Total Aces	0	2		2
0	0	0	Double Faults	3	1		4
17/24 (71%)	15/20 (75%)	32/44 (73%)	1st Serve	21/34 (62%)	19/30 (63%)		40/64 (63%)
10/17 (59%)	13/15 (87%)	23/32 (72%)	Points Won on 1st Serve	11/21 (52%)	10/19 (53%)	;	21/40 (53%)
7/7 (100%)	5/5 (100%)	12/12 (100%)	2nd Serve	10/13 (77%)	10/11 (91%)	;	20/24 (83%)
6/7 (86%)	3/5 (60%)	9/12 (75%)	Points Won on 2nd Serve	4/10 (40%)	5/10 (50%)		9/20 (45%)
16/24 (67%)	16/20 (80%)	32/44 (73%)	Total Serve Points Won	15/34 (44%)	15/30 (50%)	;	30/64 (47%)
10/21 (48%)	9/19 (47%)	19/40 (48%)	Receiving 1st Points Won	7/17 (41%)	2/15 (13%)		9/32 (28%)
6/10 (60%)	5/10 (50%)	11/20 (55%)	Receiving 2nd Points Won	1/7 (14%)	2/5 (40%)		3/12 (25%)
19/34 (56%)	15/30 (50%)	34/64 (53%)	Receiving Points Won	8/24 (33%)	4/20 (20%)		12/44 (27%)
1/2 (50%)	0/0 (0)	1/2 (50%)	Break Points Saved	1/4 (25%)	2/4 (50%)		3/8 (38%)
3/4 (75%)	2/4 (50%)	5/8 (63%)	Break Points Converted	1/2 (50%)	0/0 (0)		1/2 (50%)
35/58 (60%)	31/50 (62%)	66/108 (61%)	Total Points Won	23/58 (40%)	19/50 (38%)	4	42/108 (39%)

Set 1	HONG S/KWON S		*2	3	*3	3	*4	5	*6
	WONG C L C/WONG Hong K	*0	0	*0	1	*2	2	・・・ノ	2

Set 2	HONG S/KWON S		*1	2	*3	3	*4	5	*6
Set 2	WONG C L C/WONG Hong K	*1	1	*1	1	*2	2	*2	2

Legend:

W Winner Server

Timing and Results provided by Bornan







杭州奥体中心网球中心

Tennis 网球 Men's Doubles 男子双打 Round 1

第一轮





SUN 24 SEP 2023

Match Statistics

技术统计

	W	SUKSUMRAN Thantub/TRONGCHAROENCHAIK	THA	4	6	[10]
		ALCANTARA Francis C/GONZALES Ruben(4)	PHI	6	4	[5]
Γ		Match duration:	1h27min	39min	39min	8min

HOC Tennis Centre CC

	SUKSUMRAN T/	FRONGCHAR	DE		A	ALCANTARA F.	/GONZALES R	1
Set ²	1 Set 2	Match Tie-break	Total		Set 1	Set 2	Match Tie-break	Total
	1 4	1	6	Total Aces	0	1	0	1
(0 1	0	1	Double Faults	0	1	0	1
34 (47%) 19/26 (73%)	8/8 (100%)	43/68 (63%)	1st Serve	16/25 (64%)	31/39 (80%)	6/7 (86%)	53/71 (75%)
16 (50%) 17/19 (90%)	7/8 (88%)	32/43 (74%)	Points Won on 1st Serve	14/16 (88%)	21/31 (68%)	3/6 (50%)	38/53 (72%)
8 (100%	6/7 (86%)	0/0 (0)	24/25 (96%)	2nd Serve	9/9 (100%)	7/8 (88%)	1/1 (100%)	17/18 (94%)
18 (56%) 3/6 (50%)	0/0 (0)	13/24 (54%)	Points Won on 2nd Serve	4/9 (44%)	3/7 (43%)	1/1 (100%)	8/17 (47%)
34 (53%) 20/26 (77%)	7/8 (88%)	45/68 (66%)	Total Serve Points Won	18/25 (72%)	24/39 (62%)	4/7 (57%)	46/71 (65%)
16 (13%) 10/31 (32%)	3/6 (50%)	15/53 (28%)	Receiving 1st Points Won	8/16 (50%)	2/19 (11%)	1/8 (13%)	11/43 (26%)
/9 (56%) 4/7 (57%)	0/1 (0%)	9/17 (53%)	Receiving 2nd Points Won	8/18 (44%)	3/6 (50%)	0/0 (0)	11/24 (46%)
25 (28%) 15/39 (39%)	3/7 (43%)	25/71 (35%)	Receiving Points Won	16/34 (47%)	6/26 (23%)	1/8 (13%)	23/68 (34%)
0/2 (0%	0/0 (0)	0/0 (0)	0/2 (0%)	Break Points Saved	0/1 (0%)	3/4 (75%)	0/0 (0)	3/5 (60%)
1 (100%) 1/4 (25%)	0/0 (0)	2/5 (40%)	Break Points Converted	2/2 (100%)	0/0 (0)	0/0 (0)	2/2 (100%)
59 (42%) 35/65 (54%)	10/15 (67%)	70/139 (50%)	Total Points Won	34/59 (58%)	30/65 (46%)	5/15 (33%)	69/139 (50%)

Set 1	SUKSUMRAN T/TRONGCHAROE	1	*2	2	*3	3	*3	3	*4	4	*4				
Set i	ALCANTARA F./GONZALES R	*0	0	*1	1	*2	3	*4	4	*5	6				
Set 2	SUKSUMRAN T/TRONGCHAROE	0	*1	1	*2	2	*3	3	*4	5	*6				
Set 2	ALCANTARA F./GONZALES R	*1	1	*2	2	*3	3	*4	4	*4	4				
Match Tie-break	SUKSUMRAN T/TRONGCHAROE	0	*1	*2	3	4	*4	*5	6	6	*7	*8	8	8	*9 *10
watch He-break	ALCANTARA F./GONZALES R	*1	1	1	*1	*1	2	2	*2	*3	3	3	*4	*5	5 5

Legend:

W Winner * Server

Timing and Results provided by Bornan







杭州奥体中心网球中心

SUN 24 SEP 2023







Match Statistics

技术统计

	HO Chenjui/WU Tung-lin(6)	TPE	3	0
w	WU Yibing/ZHANG Zhizhen	CHN	6	6
		Match duration: 57min	35min	22min

HOC Tennis Centre C2

	HO Chenjui/V	VU Tung-lin			WU Yibing/	ZHANG Z	
Set 1	Set 2	Match Total Tie-break		Set 1	Set 2	Match Tie-break	Total
0	1	1	Total Aces	0	1		1
1	0	1	Double Faults	0	1		1
21/28 (75%)	11/17 (65%)	32/45 (71%)	1st Serve	19/29 (66%)	13/18 (72%)		32/47 (68%)
13/21 (62%)	4/11 (36%)	17/32 (53%)	Points Won on 1st Serve	15/19 (79%)	11/13 (85%)		26/32 (81%)
6/7 (86%)	6/6 (100%)	12/13 (92%)	2nd Serve	10/10 (100%)	4/5 (80%)		14/15 (93%)
4/6 (67%)	1/6 (17%)	5/12 (42%)	Points Won on 2nd Serve	6/10 (60%)	2/4 (50%)		8/14 (57%)
17/28 (61%)	5/17 (29%)	22/45 (49%)	Total Serve Points Won	21/29 (72%)	13/18 (72%)		34/47 (72%)
4/19 (21%)	2/13 (15%)	6/32 (19%)	Receiving 1st Points Won	8/21 (38%)	7/11 (64%)		15/32 (47%)
4/10 (40%)	2/4 (50%)	6/14 (43%)	Receiving 2nd Points Won	2/6 (33%)	5/6 (83%)		7/12 (58%)
8/29 (28%)	5/18 (28%)	13/47 (28%)	Receiving Points Won	11/28 (39%)	12/17 (71%)		23/45 (51%)
1/2 (50%)	1/4 (25%)	2/6 (33%)	Break Points Saved	0/0 (0)	0/0 (0)		0/0 (0)
0/0 (0)	0/0 (0)	0/0 (0)	Break Points Converted	1/2 (50%)	3/4 (75%)		4/6 (67%)
25/57 (44%)	10/35 (29%)	35/92 (38%)	Total Points Won	32/57 (56%)	25/35 (71%)		57/92 (62%)

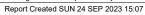
Set 1	HO Chenjui/WU Tung-lin		*0	0	*1	1	*2	2	*3	3
Set i	WU Yibing/ZHANG Z	*1	2	*3		*4	4	*5	5	*6

Set 2	Sat 2	HO Chenjui/WU Tung-lin	*0	0	*0	0	*0	0	
		WU Yibing/ZHANG Z	1	*2	3	*4	5	*6	

Legend:

W Winner Server

Timing and Results provided by Bornan









TENMDOUBLES-----R32-001300--_73B 1



杭州奥体中心网球中心







SUN 24 SEP 2023

Match Statistics

技术统计

	W	ALHARRASI Mubarak/NAIF Mashari	6	6	
		LAM Chin Lok/LEUNG Ho Tin Marco	MAC	3	1
Г		Match duration:	1h17min	40min	37min

HOC Tennis Centre C8

	ALHARRASI	I M/NAIF M			LAM Chin L/LI	EUNG H T M	
Set 1	Set 2	Match Tie-break Total		Set 1	Set 2	Match Tie-break	Total
1	1	2	Total Aces	0	0	·	0
1	2	3	Double Faults	2	1		3
13/21 (62%)	21/26 (81%)	34/47 (72%)	1st Serve	24/33 (73%)	18/24 (75%)	42/57	(74%)
10/13 (77%)	16/21 (76%)	26/34 (77%)	Points Won on 1st Serve	13/24 (54%)	9/18 (50%)	22/42	(52%)
7/8 (88%)	3/5 (60%)	10/13 (77%)	2nd Serve	7/9 (78%)	5/6 (83%)	12/15	(80%)
6/7 (86%)	2/3 (67%)	8/10 (80%)	Points Won on 2nd Serve	4/7 (57%)	2/5 (40%)	6/12	(50%)
16/21 (76%)	18/26 (69%)	34/47 (72%)	Total Serve Points Won	17/33 (52%)	11/24 (46%)	28/57	(49%)
11/24 (46%)	9/18 (50%)	20/42 (48%)	Receiving 1st Points Won	3/13 (23%)	5/21 (24%)	8/34	(24%)
3/7 (43%)	3/5 (60%)	6/12 (50%)	Receiving 2nd Points Won	1/7 (14%)	1/3 (33%)	2/10	(20%)
16/33 (49%)	13/24 (54%)	29/57 (51%)	Receiving Points Won	5/21 (24%)	8/26 (31%)	13/47	(28%)
0/0 (0)	2/2 (100%)	2/2 (100%)	Break Points Saved	1/3 (33%)	2/4 (50%)	3/7	(43%)
2/3 (67%)	2/4 (50%)	4/7 (57%)	Break Points Converted	0/0 (0)	0/2 (0%)	0/	2 (0%)
32/54 (59%)	31/50 (62%)	63/104 (61%)	Total Points Won	22/54 (41%)	19/50 (38%)	41/104	4 (39%)

Set 1	ALHARRASI M/NAIF M	0	*1	1	*2	3	*4	4	*5	6
Set i	LAM Chin L/LEUNG H T M	*1	1	*2	2	*2	2	*3	3	*3

Set 2	ALHARRASI M/NAIF M	*1	1	*2	3	*4	5	*6
Set 2	LAM Chin L/LEUNG H T M	0	*1	1	*1	1	*1	1

Legend:

W Winner * Server

Timing and Results provided by Bornan

Report Created SUN 24 SEP 2023 16:55



TENMDOUBLES-----R32-001400--_73B 1





杭州奥体中心网球中心

SUN 24 SEP 2023



第一轮





Match Statistics

技术统计

	MILUSHEV Amir/SHIN Maksim	UZB	2	5
W	SUSANTO I A/SUSANTO David A	INA	6	7
	Match duration:	1h21min	32min	48min

HOC Tennis Centre C1

	MILUSHEV A/S	SHIN Maksim			SUSANTO I A/S	SUSANTO D A
Set 1	Set 2	Match Tie-break Total		Set 1	Set 2	Match Tie-break Total
0	2	2	Total Aces	1	0	1
7	4	11	Double Faults	0	0	0
21/32 (66%)	21/35 (60%)	42/67 (63%)	1st Serve	18/22 (82%)	32/40 (80%)	50/62 (81%)
15/21 (71%)	15/21 (71%)	30/42 (71%)	Points Won on 1st Serve	15/18 (83%)	21/32 (66%)	36/50 (72%)
4/11 (36%)	10/14 (71%)	14/25 (56%)	2nd Serve	4/4 (100%)	8/8 (100%)	12/12 (100%)
1/4 (25%)	5/10 (50%)	6/14 (43%)	Points Won on 2nd Serve	2/4 (50%)	5/8 (63%)	7/12 (58%)
16/32 (50%)	20/35 (57%)	36/67 (54%)	Total Serve Points Won	17/22 (77%)	26/40 (65%)	43/62 (69%)
3/18 (17%)	11/32 (34%)	14/50 (28%)	Receiving 1st Points Won	6/21 (29%)	6/21 (29%)	12/42 (29%)
2/4 (50%)	3/8 (38%)	5/12 (42%)	Receiving 2nd Points Won	3/4 (75%)	5/10 (50%)	8/14 (57%)
5/22 (23%)	14/40 (35%)	19/62 (31%)	Receiving Points Won	16/32 (50%)	15/35 (43%)	31/67 (46%)
3/5 (60%)	1/3 (33%)	4/8 (50%)	Break Points Saved	0/0 (0)	4/5 (80%)	4/5 (80%)
0/0 (0)	1/5 (20%)	1/5 (20%)	Break Points Converted	2/5 (40%)	2/3 (67%)	4/8 (50%)
21/54 (39%)	34/75 (45%)	55/129 (43%)	Total Points Won	33/54 (61%)	41/75 (55%)	74/129 (57%)

Set 1	MILUSHEV A/SHIN Maksim	*1	1	*1	1	*2	2	*2	
Set i	SUSANTO I A/SUSANTO D A	0	*1	2	*3		*4	5	*6

Set 2	MILUSHEV A/SHIN Maksim	*1	1	*1	2	*3		*4	4	*5	5	*5	5
361.2	SUSANTO I A/SUSANTO D A	0	*1	2	*2	2	*3	3	*4	4	*5	6	*7

Legend:

W Winner Server

Timing and Results provided by Bornan Report Created SUN 24 SEP 2023 18:38









杭州奥体中心网球中心







SUN 24 SEP 2023

Match Statistics

技术统计

	BASTOLA Abhishek/KHADKA Pradip	NEP	2	3
w	MYNENI Saketh Sai/RAMANATHAN R(2)	IND	6	6
	Match d	luration: 57min	28min	29min

HOC Tennis Centre C3

	BASTOLA A	KHADKA P			MYNENI S S/R	AMANATHAN
Set 1	Set 2	Match Tie-break Total		Set 1	Set 2	Match Tie-break Total
0	1	1	Total Aces	1	4	5
0	2	2	Double Faults	1	0	1
13/23 (57%)	16/21 (76%)	29/44 (66%)	1st Serve	11/21 (52%)	15/25 (60%)	26/46 (57%)
7/13 (54%)	12/16 (75%)	19/29 (66%)	Points Won on 1st Serve	9/11 (82%)	13/15 (87%)	22/26 (85%)
10/10 (100%)	3/5 (60%)	13/15 (87%)	2nd Serve	9/10 (90%)	10/10 (100%)	19/20 (95%)
4/10 (40%)	2/3 (67%)	6/13 (46%)	Points Won on 2nd Serve	7/9 (78%)	7/10 (70%)	14/19 (74%)
11/23 (48%)	14/21 (67%)	25/44 (57%)	Total Serve Points Won	16/21 (76%)	20/25 (80%)	36/46 (78%)
2/11 (18%)	2/15 (13%)	4/26 (15%)	Receiving 1st Points Won	6/13 (46%)	4/16 (25%)	10/29 (35%)
2/9 (22%)	3/10 (30%)	5/19 (26%)	Receiving 2nd Points Won	6/10 (60%)	1/3 (33%)	7/13 (54%)
5/21 (24%)	5/25 (20%)	10/46 (22%)	Receiving Points Won	12/23 (52%)	7/21 (33%)	19/44 (43%)
1/3 (33%)	0/1 (0%)	1/4 (25%)	Break Points Saved	0/0 (0)	0/0 (0)	0/0 (0)
0/0 (0)	0/0 (0)	0/0 (0)	Break Points Converted	2/3 (67%)	1/1 (100%)	3/4 (75%)
16/44 (36%)	19/46 (41%)	35/90 (39%)	Total Points Won	28/44 (64%)	27/46 (59%)	55/90 (61%)

Set 1	BASTOLA A/KHADKA P	0	*1	1	*1	1	*2	2	*2
Set i	MYNENI S S/RAMANATHAN	*1	1	*2	3		4	*5	6

Set 2	BASTOLA A/KHADKA P	0	*1	1	*1	1	*2	2	*3	
361.2	MYNENI S S/RAMANATHAN	*1	1	*2	3	*4	4	*5	5	*6

Legend:

W Winner * Server

Timing and Results provided by Bornan









杭州奥体中心网球中心

SAT 30 SEP 2023







Medallists

奖牌得主

Medal	NOC	Name
GOLD	TPE - Chinese Taipei	CHAN Hao-ching
		CHAN Yung-jan
SILVER	TPE - Chinese Taipei	LEE Ya-hsuan
		LIANG En-shuo
BRONZE	KOR - Republic of Korea	BACK Dayeon
		JEONG Boyoung
BRONZE	INA - Indonesia	SUTJIADI Aldila
		TJEN Janice













Entry List by Event 参赛名单(按项目排序)

As of SAT 23 SEP 2023

Event Order	Ranking 18 SEP 2023	Name	NOC Code	Seed
1		WANG Xinyu YANG Zhaoxuan	CHN	1
2		CHAN Hao-ching CHAN Yung-jan	TPE	2
3		RAINA Ankita Ravinderkrishan THOMBARE Prarthana Gulabrao	IND	3
4		KUMKHUM Luksika PLIPUECH Peangtarn	THA	4
5		CHONG Eudice Wong WONG Hong Yi	HKG	5
6		GUMULYA Beatrice ROMPIES Jessy Priskila	INA	6
7		KOBORI Momoko SHIMIZU Ayano	JPN	7
8		LEE Ya-hsuan LIANG En-shuo	TPE	8
9		AINITDINOVA Gozal KULAMBAYEVA Zhibek	KAZ	
10		KU Yeonwoo PARK Sohyun	KOR	
11		CHANTA Anchisa KOVAPITUKTED Punnin	THA	
12		SUTJIADI Aldila TJEN Janice	INA	
13		BHOSALE Rutuja Sampatrao THANDI Karman Kaur	IND	
14		KARUNARATNE Adithya Patali WU Ho Ching	HKG	
15		BACK Dayeon JEONG Boyoung	KOR	
16		RUSTEMOVA Zhanel SAGANDYKOVA Aruzhan	KAZ	
17		ZHENG Qinwen ZHU Lin	CHN	
18		AMANMURADOVA Akgul YULDASHEVA Sevil	UZB	
19		ENKHJARGAL Sonom-yanzum GANBAATAR Yesugen	MGL	

Legend:

* Without Ranking

Timing and Results provided by Bornan



Page 1/2












Entry List by Event 参赛名单(按项目排序)

As of SAT 23 SEP 2023

Event Order	Ranking 18 SEP 2023	NOC Code	Seed
20	* CHOGSOMJAV Maralgoo* CHOGSOMJAV Martaa	MGL	
21	* BISTA Abhilasha * RANA Mahika	NEP	
22	* KHAN Sarah Ibrahim * SUHAIL Ushna	PAK	
23	* MARIMOVA Shakhnoza* OLIMJONOVA Sabrina	UZB	
24	* ALNAIMI Mubaraka * GASSAMA Khadija	QAT	
25	* AL-THANI Safiya* KHALIFA Shaikha	QAT	
26	* IU Si Nong * LEONG Weng Si	MAC	

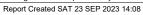
Legend:

* Without Ranking









19th Asian Games Hangzhou 2022








Draw

对阵表

As of SAT 30 SEP 2023



Note:

Ranking as of 18 SEP 2023.

Legend RET

TENWDOUBLES-

Retired

Timing and Results provided by Bornan

Report Created SAT 30 SEP 2023 11:44





Page 1/1

HOC Tennis Centre 杭州奥体中心网球中心



SAT 30 SEP 2023



决赛





Match Statistics

技术统计

	LEE Ya-hsuan/LIANG En-shuo(8)	TPE	4	3
W	CHAN Hao-ching/CHAN Yung-jan(2)	TPE	6	6
	Match duration	n: 1h31min	49min	41min

HOC Tennis Centre CC

	LEE Y/LI	ANG E			CHAN H/	CHAN Y
Set 1	Set 2	Match Total Tie-break		Set 1	Set 2	Match Total Tie-break
0	0	0	Total Aces	1	1	2
0	1	1	Double Faults	2	1	3
34/41 (83%)	28/39 (72%)	62/80 (78%)	1st Serve	21/28 (75%)	13/20 (65%)	34/48 (71%)
17/34 (50%)	13/28 (46%)	30/62 (48%)	Points Won on 1st Serve	15/21 (71%)	9/13 (69%)	24/34 (71%)
7/7 (100%)	10/11 (91%)	17/18 (94%)	2nd Serve	5/7 (71%)	6/7 (86%)	11/14 (79%)
5/7 (71%)	6/10 (60%)	11/17 (65%)	Points Won on 2nd Serve	4/5 (80%)	5/6 (83%)	9/11 (82%)
22/41 (54%)	19/39 (49%)	41/80 (51%)	Total Serve Points Won	19/28 (68%)	14/20 (70%)	33/48 (69%)
6/21 (29%)	4/13 (31%)	10/34 (29%)	Receiving 1st Points Won	17/34 (50%)	15/28 (54%)	32/62 (52%)
1/5 (20%)	1/6 (17%)	2/11 (18%)	Receiving 2nd Points Won	2/7 (29%)	4/10 (40%)	6/17 (35%)
9/28 (32%)	6/20 (30%)	15/48 (31%)	Receiving Points Won	19/41 (46%)	20/39 (51%)	39/80 (49%)
5/7 (71%)	2/5 (40%)	7/12 (58%)	Break Points Saved	2/3 (67%)	0/1 (0%)	2/4 (50%)
1/3 (33%)	1/1 (100%)	2/4 (50%)	Break Points Converted	2/7 (29%)	3/5 (60%)	5/12 (42%)
31/69 (45%)	25/59 (42%)	56/128 (44%)	Total Points Won	38/69 (55%)	34/59 (58%)	72/128 (56%)

Set 1	LEE Y/LIANG E	*0	1	*1	1	*2	2	*3	3		4
Set 1	CHAN H/CHAN Y	1	*1	2	*3		*4	4	*5	5	*6

Set 2	LEE Y/LIANG E	*0	0	*1	1	*1	2	*3	3	*3
Set 2	CHAN H/CHAN Y	1	*2	2	*3	4	*4	4	*5	6

Legend:

W Winner * Server

Timing and Results provided by Bornan

Report Created SAT 30 SEP 2023 11:43



TENWDOUBLES-----FNL-000100--_73B 1





杭州奥体中心网球中心

Tennis $m_{M球}$ Women's Doubles $m_{ \c yzml}$ Semifinals

半决赛





THU 28 SEP 2023

Match Statistics

技术统计

	BACK Dayeon/JEONG Boyoung	KOR	2	6	[9]
W	LEE Ya-hsuan/LIANG En-shuo(8)	TPE	6	4	[11]
	Match duration	n: 1h40min	39min	45min	16min

HOC Tennis Centre C1

	BACK Dayed	on/JEONG B				LEE Y/L	IANG E	
Set 1	Set 2	Match Tie-break	Total		Set 1	Set 2	Match Tie-break	Total
0	0	0	0	Total Aces	0	1	0	1
0	0	0	0	Double Faults	2	2	0	4
5 (80%)	30/36 (83%)	7/10 (70%)	57/71 (80%)	1st Serve	22/34 (65%)	19/30 (63%)	8/10 (80%)	49/74 (66%)
(45%)	20/30 (67%)	3/7 (43%)	32/57 (56%)	Points Won on 1st Serve	16/22 (73%)	11/19 (58%)	5/8 (63%)	32/49 (65%)
(100%)	6/6 (100%)	3/3 (100%)	14/14 (100%)	2nd Serve	10/12 (83%)	9/11 (82%)	2/2 (100%)	21/25 (84%)
5 (60%)	2/6 (33%)	2/3 (67%)	7/14 (50%)	Points Won on 2nd Serve	5/10 (50%)	6/9 (67%)	1/2 (50%)	12/21 (57%)
5 (48%)	22/36 (61%)	5/10 (50%)	39/71 (55%)	Total Serve Points Won	21/34 (62%)	17/30 (57%)	6/10 (60%)	44/74 (60%)
2 (27%)	8/19 (42%)	3/8 (38%)	17/49 (35%)	Receiving 1st Points Won	11/20 (55%)	10/30 (33%)	4/7 (57%)	25/57 (44%)
(50%)	3/9 (33%)	1/2 (50%)	9/21 (43%)	Receiving 2nd Points Won	2/5 (40%)	4/6 (67%)	1/3 (33%)	7/14 (50%)
4 (38%)	13/30 (43%)	4/10 (40%)	30/74 (41%)	Receiving Points Won	13/25 (52%)	14/36 (39%)	5/10 (50%)	32/71 (45%)
/2 (0%)	5/6 (83%)	0/0 (0)	5/8 (63%)	Break Points Saved	3/3 (100%)	3/5 (60%)	0/0 (0)	6/8 (75%)
/3 (0%)	2/5 (40%)	0/0 (0)	2/8 (25%)	Break Points Converted	2/2 (100%)	1/6 (17%)	0/0 (0)	3/8 (38%)
9 (42%)	35/66 (53%)	9/20 (45%)	69/145 (48%)	Total Points Won	34/59 (58%)	31/66 (47%)	11/20 (55%)	76/145 (52%)

Set 1	BACK Dayeon/JEONG B	0	*1	1	*1	1	*2	2	*2
 	LEE Y/LIANG E	*1	1	*2	3	*4	4	*5	6

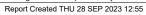
Set 2	BACK Dayeon/JEONG B	0	*0	0	*1	1	*2	3	*4	5	*6
1	LEE Y/LIANG E	*1	2	*3	3	*4	4	*4	4	*4	4

Match Tie-break	BACK Dayeon/JEONG B	1	*1	*2	2	2	*3	*3	4	5	*6	*6	6	6	*7	*8	9	9	*9	*9	9
Match Tie-break	LEE Y/LIANG E	*0	1	1	*2	*3		4	*4	*4	4	5	*6	*7	7	7	*7	*8	9	10	*11

Legend:

W Winner * Server

Timing and Results provided by Bornan





TENWDOUBLES-----SFNL000100--_73B 1





杭州奥体中心网球中心

Tennis 网球 Women's Doubles 女子双打 Semifinals

半决赛





THU 28 SEP 2023

Match Statistics

技术统计

	SUTJIADI Aldila/TJEN Janice	INA	2	2
w	CHAN Hao-ching/CHAN Yung-jan(2)	TPE	6	6
	Match duration:	1h17min	37min	39min

HOC Tennis Centre C1

	SUTJIADI A/T	ΓJEN Janice			CHAN H/	CHAN Y
Set 1	Set 2	Match Tie-break Total		Set 1	Set 2	Match Tie-break Total
0	1	1	Total Aces	0	0	0
0	0	0	Double Faults	0	2	2
14/20 (70%)	20/30 (67%)	34/50 (68%)	1st Serve	24/32 (75%)	19/26 (73%)	43/58 (74%)
5/14 (36%)	8/20 (40%)	13/34 (38%)	Points Won on 1st Serve	16/24 (67%)	11/19 (58%)	27/43 (63%)
6/6 (100%)	10/10 (100%)	16/16 (100%)	2nd Serve	8/8 (100%)	5/7 (71%)	13/15 (87%)
3/6 (50%)	5/10 (50%)	8/16 (50%)	Points Won on 2nd Serve	3/8 (38%)	4/5 (80%)	7/13 (54%)
8/20 (40%)	13/30 (43%)	21/50 (42%)	Total Serve Points Won	19/32 (59%)	15/26 (58%)	34/58 (59%)
8/24 (33%)	8/19 (42%)	16/43 (37%)	Receiving 1st Points Won	9/14 (64%)	12/20 (60%)	21/34 (62%)
5/8 (63%)	1/5 (20%)	6/13 (46%)	Receiving 2nd Points Won	3/6 (50%)	5/10 (50%)	8/16 (50%)
13/32 (41%)	11/26 (42%)	24/58 (41%)	Receiving Points Won	12/20 (60%)	17/30 (57%)	29/50 (58%)
1/4 (25%)	4/7 (57%)	5/11 (46%)	Break Points Saved	2/3 (67%)	2/3 (67%)	4/6 (67%)
1/3 (33%)	1/3 (33%)	2/6 (33%)	Break Points Converted	3/4 (75%)	3/7 (43%)	6/11 (55%)
21/52 (40%)	24/56 (43%)	45/108 (42%)	Total Points Won	31/52 (60%)	32/56 (57%)	63/108 (58%)

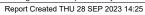
Set 1	SUTJIADI A/TJEN Janice	0	*1	2	*2	2	*2	2	*2
Set 1	CHAN H/CHAN Y	*1	1	*1	2	*3		*5	6

Set 2	SUTJIADI A/TJEN Janice	0	*0	0	*1	1	*1	2	
Set 2	CHAN H/CHAN Y	*1	2	*3	3		5	*5	6

Legend:

W Winner * Server

Timing and Results provided by Bornan





TENWDOUBLES-----SFNL000200--_73B 1





杭州奥体中心网球中心

WED 27 SEP 2023



1/4决赛





Match Statistics

技术统计

W	BACK Dayeon/JEONG Boyoung	KOR	4	7	[10]
	GUMULYA Beatrice/ROMPIES Jessy P(6)	INA	6	6(4)	[4]
	Match dura	tion: 2h12min	46min	1h8min	18min

HOC Tennis Centre C2

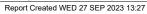
	BACK Dayed	on/JEONG B				GUMULYA B/F	ROMPIES J P	
Set 1	Set 2	Match Tie-break	Total		Set 1	Set 2	Match Tie-break	Total
0	0	0	0	Total Aces	0	1	0	1
1	1	0	2	Double Faults	0	1	1	2
20/32 (63%)	38/53 (72%)	5/7 (71%)	63/92 (69%)	1st Serve	14/27 (52%)	21/39 (54%)	4/7 (57%)	39/73 (53%)
12/20 (60%)	26/38 (68%)	3/5 (60%)	41/63 (65%)	Points Won on 1st Serve	12/14 (86%)	14/21 (67%)	2/4 (50%)	28/39 (72%)
11/12 (92%)	14/15 (93%)	2/2 (100%)	27/29 (93%)	2nd Serve	13/13 (100%)	17/18 (94%)	2/3 (67%)	32/34 (94%)
7/11 (64%)	6/14 (43%)	2/2 (100%)	15/27 (56%)	Points Won on 2nd Serve	8/13 (62%)	9/17 (53%)	0/2 (0%)	17/32 (53%)
19/32 (59%)	32/53 (60%)	5/7 (71%)	56/92 (61%)	Total Serve Points Won	20/27 (74%)	23/39 (59%)	2/7 (29%)	45/73 (62%)
2/14 (14%)	7/21 (33%)	2/4 (50%)	11/39 (28%)	Receiving 1st Points Won	8/20 (40%)	12/38 (32%)	2/5 (40%)	22/63 (35%)
5/13 (39%)	8/17 (47%)	2/2 (100%)	15/32 (47%)	Receiving 2nd Points Won	4/11 (36%)	8/14 (57%)	0/2 (0%)	12/27 (44%)
7/27 (26%)	16/39 (41%)	5/7 (71%)	28/73 (38%)	Receiving Points Won	13/32 (41%)	21/53 (40%)	2/7 (29%)	36/92 (39%)
3/4 (75%)	8/10 (80%)	0/0 (0)	11/14 (79%)	Break Points Saved	0/0 (0)	1/3 (33%)	0/0 (0)	1/3 (33%)
0/0 (0)	2/3 (67%)	0/0 (0)	2/3 (67%)	Break Points Converted	1/4 (25%)	2/10 (20%)	0/0 (0)	3/14 (21%)
26/59 (44%)	48/92 (52%)	10/14 (71%)	84/165 (51%)	Total Points Won	33/59 (56%)	44/92 (48%)	4/14 (29%)	81/165 (49%)

Set 1	BACK Dayeon/JEONG B	0	*1	1	*2	2	*3	3	*4	4	*4				
Set 1	GUMULYA B/ROMPIES J P	*1	1	*2	2	*3	3	*4	4	*5	6				
S-4-2	BACK Dayeon/JEONG B	1	*2	2	*2	3	*4	4	*4	4	*5	5	*6	7	
Set 2	GUMULYA B/ROMPIES J P	*0	0	*1	2	*2	2	*3	4	*5	5	*6	6	6(4)	
										·			·		
Match Tie-break	BACK Dayeon/JEONG B	*0	1	2	*3	*4	5	6	*7	*8	8	8	*8	*9	10
watch He-break	GUMULYA B/ROMPIES J P	1	*1	*1	1	1	*1	*1	1	1	*2	*3	4	4	*4

Legend:

W Winner * Server

Timing and Results provided by Bornan









杭州奥体中心网球中心

WED 27 SEP 2023



1/4决赛





Match Statistics

技术统计

	CHANTA Anchisa/KOVAPITUKTED Punnin	THA	6(3)	3
W	LEE Ya-hsuan/LIANG En-shuo(8)	TPE	7	6
	Match duration:	1h53min	1h14min	38min

HOC Tennis Centre C3

	CHANTA A/KC	VAPITUKTE			LEE Y/L	IANG E	
Set 1	Set 2	Match Total		Set 1	Set 2	Match Tie-break	Total
0	0	0	Total Aces	2	1		3
0	1	1	Double Faults	2	0		2
32/53 (60%)	18/30 (60%)	50/83 (60%)	1st Serve	25/42 (60%)	12/20 (60%)		37/62 (60%)
16/32 (50%)	8/18 (44%)	24/50 (48%)	Points Won on 1st Serve	15/25 (60%)	8/12 (67%)		23/37 (62%)
21/21 (100%)	11/12 (92%)	32/33 (97%)	2nd Serve	15/17 (88%)	8/8 (100%)		23/25 (92%)
14/21 (67%)	5/11 (46%)	19/32 (59%)	Points Won on 2nd Serve	9/15 (60%)	5/8 (63%)		14/23 (61%)
30/53 (57%)	13/30 (43%)	43/83 (52%)	Total Serve Points Won	24/42 (57%)	13/20 (65%)		37/62 (60%)
10/25 (40%)	4/12 (33%)	14/37 (38%)	Receiving 1st Points Won	16/32 (50%)	10/18 (56%)		26/50 (52%)
6/15 (40%)	3/8 (38%)	9/23 (39%)	Receiving 2nd Points Won	7/21 (33%)	6/11 (55%)		13/32 (41%)
18/42 (43%)	7/20 (35%)	25/62 (40%)	Receiving Points Won	23/53 (43%)	17/30 (57%)		40/83 (48%)
5/7 (71%)	4/7 (57%)	9/14 (64%)	Break Points Saved	0/2 (0%)	0/1 (0%)		0/3 (0%)
2/2 (100%)	1/1 (100%)	3/3 (100%)	Break Points Converted	2/7 (29%)	3/7 (43%)		5/14 (36%)
48/95 (51%)	20/50 (40%)	68/145 (47%)	Total Points Won	47/95 (50%)	30/50 (60%)		77/145 (53%)

Set 1	CHANTA A/KOVAPITUKTE	0	*0	0	*1	1	*2	3		4	*5	5	*6	6(3)
Jet 1	LEE Y/LIANG E	*1	2		3		4	*4	5	*5	5		6	7

Set 2	CHANTA A/KOVAPITUKTE	*1	1	*2	2	*2	3			*3	
Set 2	LEE Y/LIANG E	0	*1	1	*2	3	*3	4	*5	6	

Legend:

W Winner * Server

Timing and Results provided by Bornan

Report Created WED 27 SEP 2023 15:21



TENWDOUBLES------QFNL000200--_73B 1





杭州奥体中心网球中心



1/4决赛





WED 27 SEP 2023

Match Statistics

技术统计

	KU Yeonwoo/PARK Sohyun	KOR	2	4
W	SUTJIADI Aldila/TJEN Janice	INA	6	6
	•	Match duration: 1h23min	39min	43min

HOC Tennis Centre C4

	KU Yeonwoo/P	PARK Sohyun			SUTJIADI A/	TJEN Janice	
Set 1	Set 2	Match Tie-break Total		Set 1	Set 2	Match Tie-break	Total
0	0	0	Total Aces	0	0	·	0
3	1	4	Double Faults	0	0		0
23/32 (72%)	26/36 (72%)	49/68 (72%)	1st Serve	11/20 (55%)	23/31 (74%)	34	4/51 (67%)
12/23 (52%)	14/26 (54%)	26/49 (53%)	Points Won on 1st Serve	11/11 (100%)	13/23 (57%)	24	4/34 (71%)
6/9 (67%)	9/10 (90%)	15/19 (79%)	2nd Serve	9/9 (100%)	8/8 (100%)	17	/17 (100%)
3/6 (50%)	5/9 (56%)	8/15 (53%)	Points Won on 2nd Serve	5/9 (56%)	5/8 (63%)	10	0/17 (59%)
15/32 (47%)	19/36 (53%)	34/68 (50%)	Total Serve Points Won	16/20 (80%)	18/31 (58%)	34	4/51 (67%)
0/11 (0%)	10/23 (44%)	10/34 (29%)	Receiving 1st Points Won	11/23 (48%)	12/26 (46%)	23	3/49 (47%)
4/9 (44%)	3/8 (38%)	7/17 (41%)	Receiving 2nd Points Won	3/6 (50%)	4/9 (44%)	7	7/15 (47%)
4/20 (20%)	13/31 (42%)	17/51 (33%)	Receiving Points Won	17/32 (53%)	17/36 (47%)	34	4/68 (50%)
1/3 (33%)	5/7 (71%)	6/10 (60%)	Break Points Saved	0/0 (0)	0/1 (0%)		0/1 (0%)
0/0 (0)	1/1 (100%)	1/1 (100%)	Break Points Converted	2/3 (67%)	2/7 (29%)	4	4/10 (40%)
19/52 (37%)	32/67 (48%)	51/119 (43%)	Total Points Won	33/52 (64%)	35/67 (52%)	68	/119 (57%)

Cat 1	KU Yeonwoo/PARK Sohyun	*0	0	*0	0	*1	1	*2	2
Set 1	SUTJIADI A/TJEN Janice	1	*2		*4	4	*5	5	*6

Set 2	KU Yeonwoo/PARK Sohyun	*0	1	*1	1	*2	2	*3	3		4
	SUTJIADI A/TJEN Janice	1	*1	2	*3			4	*5	5	

Legend:

W Winner * Server

Timing and Results provided by Bornan

Report Created WED 27 SEP 2023 17:26



TENWDOUBLES------QFNL000300--_73B 1





杭州奥体中心网球中心

WED 27 SEP 2023



1/4决赛





Match Statistics

技术统计

	CHONG Eudice Wong/WONG Hong Yi(5)	HKG	3	4
W	CHAN Hao-ching/CHAN Yung-jan(2)	TPE	6	6
	Match duration:	2h6min	59min	1h6min

HOC Tennis Centre C3

	CHONG E W/W	ONG Hong Y			CHAN H/	CHAN Y
Set 1	Set 2	Match Total Tie-break		Set 1	Set 2	Match Tie-break Total
0	1	1	Total Aces	0	0	0
1	3	4	Double Faults	1	2	3
18/29 (62%)	19/27 (70%)	37/56 (66%)	1st Serve	27/40 (68%)	41/45 (91%)	68/85 (80%)
9/18 (50%)	14/19 (74%)	23/37 (62%)	Points Won on 1st Serve	20/27 (74%)	26/41 (63%)	46/68 (68%)
10/11 (91%)	5/8 (63%)	15/19 (79%)	2nd Serve	12/13 (92%)	2/4 (50%)	14/17 (82%)
8/10 (80%)	2/5 (40%)	10/15 (67%)	Points Won on 2nd Serve	7/12 (58%)	0/2 (0%)	7/14 (50%)
17/29 (59%)	16/27 (59%)	33/56 (59%)	Total Serve Points Won	27/40 (68%)	26/45 (58%)	53/85 (62%)
7/27 (26%)	15/41 (37%)	22/68 (32%)	Receiving 1st Points Won	9/18 (50%)	5/19 (26%)	14/37 (38%)
5/12 (42%)	2/2 (100%)	7/14 (50%)	Receiving 2nd Points Won	2/10 (20%)	3/5 (60%)	5/15 (33%)
13/40 (33%)	19/45 (42%)	32/85 (38%)	Receiving Points Won	12/29 (41%)	11/27 (41%)	23/56 (41%)
3/4 (75%)	2/4 (50%)	5/8 (63%)	Break Points Saved	5/5 (100%)	3/4 (75%)	8/9 (89%)
0/5 (0%)	1/4 (25%)	1/9 (11%)	Break Points Converted	1/4 (25%)	2/4 (50%)	3/8 (38%)
30/69 (44%)	35/72 (49%)	65/141 (46%)	Total Points Won	39/69 (57%)	37/72 (51%)	76/141 (54%)

Set 1	CHONG E W/WONG Hong Y	0	*1	1	*2	2	*2	2	*3	
Set i	CHAN H/CHAN Y	*1	1	*2	2	*3	4	*5	5	*6

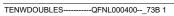
Set 2	CHONG E W/WONG Hong Y	*0	0	*1	1	*2	2	*3	4	*4	4
Set 2	CHAN H/CHAN Y	1	*2	2	*3	3	*4	4	*4	5	*6

Legend:

W Winner * Server

Timing and Results provided by Bornan Report Created WED 27 SEP 2023 13:19









TUE 26 SEP 2023



第二轮





Match Statistics

技术统计

	WANG Xinyu/YANG Zhaoxuan(1)	CHN	5
W	BACK Dayeon/JEONG Boyoung	KOR	3
	•	Match duration: 40min	40min


RET

HOC Tennis Centre C1

	WANG Xinyu	/YANG Z				BACK Dayeon	/JEONG B	
Set 1	Set 2	Match Tie-break	Total		Set 1	Set 2	Match Tie-break	Total
1			1	Total Aces	0			0
3			3	Double Faults	1			1
12/20 (60%)			12/20 (60%)	1st Serve	19/28 (68%)			19/28 (68%)
10/12 (83%)			10/12 (83%)	Points Won on 1st Serve	10/19 (53%)			10/19 (53%)
5/8 (63%)			5/8 (63%)	2nd Serve	8/9 (89%)			8/9 (89%)
1/5 (20%)			1/5 (20%)	Points Won on 2nd Serve	2/8 (25%)			2/8 (25%)
11/20 (55%)			11/20 (55%)	Total Serve Points Won	12/28 (43%)			12/28 (43%)
9/19 (47%)			9/19 (47%)	Receiving 1st Points Won	2/12 (17%)			2/12 (17%)
6/8 (75%)			6/8 (75%)	Receiving 2nd Points Won	4/5 (80%)			4/5 (80%)
16/28 (57%)			16/28 (57%)	Receiving Points Won	9/20 (45%)			9/20 (45%)
0/2 (0%)			0/2 (0%)	Break Points Saved	2/5 (40%)			2/5 (40%)
3/5 (60%)			3/5 (60%)	Break Points Converted	2/2 (100%)			2/2 (100%)
27/48 (56%)			27/48 (56%)	Total Points Won	21/48 (44%)			21/48 (44%)

Set 1	WANG Xinyu/YANG Z	0	*0	1	*2	3	*3		*5
Set 1	BACK Dayeon/JEONG B	*1	2		2	*2	3	*3	3

Lege	nd:				
Lege	iu.				
RET	Retired	w	Winner	*	Server
111	Retired	••	VVIIIICI		GCIVCI









杭州奥体中心网球中心

TUE 26 SEP 2023



第二轮





Match Statistics

技术统计

	KHAN Sarah Ibrahim/SUHAIL Ushna	PAK	0	0
W	GUMULYA Beatrice/ROMPIES Jessy P(6)	INA	6	6
	Match du	ration: 44min	26min	18min

HOC Tennis Centre C6

IL U	GUMULYA B/ROMF	PIES J P
Match ie-break Total	Set 1 Set 2 T	Match Total
0 Total Aces	1 2	3
2 Double Faults	2 0	2
18/35 (51%) 1st Serve	8/20 (40%) 5/12 (42%)	13/32 (41%)
7/18 (39%) Points Won on 1st Serve	8/8 (100%) 5/5 (100%)	13/13 (100%)
15/17 (88%) 2nd Serve	10/12 (83%) 7/7 (100%)	17/19 (90%)
3/15 (20%) Points Won on 2nd Serve	6/10 (60%) 7/7 (100%)	13/17 (77%)
10/35 (29%) Total Serve Points Won	14/20 (70%) 12/12 (100%)	26/32 (81%)
0/13 (0%) Receiving 1st Points Won	5/10 (50%) 6/8 (75%)	11/18 (61%)
4/17 (24%) Receiving 2nd Points Won	7/9 (78%) 5/6 (83%)	12/15 (80%)
6/32 (19%) Receiving Points Won	13/20 (65%) 12/15 (80%)	25/35 (71%)
1/7 (14%) Break Points Saved	5/5 (100%) 0/0 (0)	5/5 (100%)
0/5 (0%) Break Points Converted	3/4 (75%) 3/3 (100%)	6/7 (86%)
16/67 (24%) Total Points Won	27/40 (68%) 24/27 (89%)	51/67 (76%)

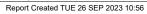
Set 1	KHAN S I/SUHAIL U	0	*0	0	*0	0	*0
	GUMULYA B/ROMPIES J P	*1	2	*3	4	*5	6

Set 2	KHAN S I/SUHAIL U	0	*0	0	*0	0	*0
Set 2	GUMULYA B/ROMPIES J P	*1	2	*3	4	*5	6

Legend:

W Winner * Server

Timing and Results provided by Bornan





TENWDOUBLES-----8FNL000200--_73B 1





杭州奥体中心网球中心

TUE 26 SEP 2023



第二轮





Match Statistics

技术统计

	RAINA Ankita R/THOMBARE P G(3)	IND	5	2
W	CHANTA Anchisa/KOVAPITUKTED Punnin	THA	7	6
	Match duration:	1h59min	1h17min	42min

HOC Tennis Centre C3

	RAINA A R/TH	IOMBARE P			CHANTA A/KC	VAPITUKTE	
Set 1	Set 2	Match Total Tie-break		Set 1	Set 2	Match Tie-break	Total
0	0	0	Total Aces	0	2		2
2	2	4	Double Faults	2	0		2
41/53 (77%)	14/21 (67%)	55/74 (74%)	1st Serve	30/49 (61%)	26/39 (67%)		56/88 (64%)
25/41 (61%)	9/14 (64%)	34/55 (62%)	Points Won on 1st Serve	15/30 (50%)	16/26 (62%)		31/56 (55%)
10/12 (83%)	5/7 (71%)	15/19 (79%)	2nd Serve	17/19 (90%)	13/13 (100%)		30/32 (94%)
2/10 (20%)	3/5 (60%)	5/15 (33%)	Points Won on 2nd Serve	12/17 (71%)	8/13 (62%)		20/30 (67%)
27/53 (51%)	12/21 (57%)	39/74 (53%)	Total Serve Points Won	27/49 (55%)	24/39 (62%)		51/88 (58%)
15/30 (50%)	10/26 (39%)	25/56 (45%)	Receiving 1st Points Won	16/41 (39%)	5/14 (36%)		21/55 (38%)
5/17 (29%)	5/13 (39%)	10/30 (33%)	Receiving 2nd Points Won	8/10 (80%)	2/5 (40%)		10/15 (67%)
22/49 (45%)	15/39 (39%)	37/88 (42%)	Receiving Points Won	26/53 (49%)	9/21 (43%)		35/74 (47%)
5/8 (63%)	0/2 (0%)	5/10 (50%)	Break Points Saved	5/7 (71%)	4/4 (100%)		9/11 (82%)
2/7 (29%)	0/4 (0%)	2/11 (18%)	Break Points Converted	3/8 (38%)	2/2 (100%)		5/10 (50%)
49/102 (48%)	27/60 (45%)	76/162 (47%)	Total Points Won	53/102 (52%)	33/60 (55%)		86/162 (53%)

Set 1	RAINA A R/THOMBARE P	*1	1	*1	1	*2	3	*3	3	*4	5	*5	5
Set 1	CHANTA A/KOVAPITUKTE	0	*1	2	*3	3		4	*5	5	*5	6	*7

Set 2	RAINA A R/THOMBARE P	*0	0	*0		*1	1	*2	
Set 2	CHANTA A/KOVAPITUKTE	1	*2	3	*4	4	*5	5	*6

Legend:

W Winner * Server

Timing and Results provided by Bornan

Report Created TUE 26 SEP 2023 17:03



TENWDOUBLES-----8FNL000300--_73B 1





杭州奥体中心网球中心



第二轮





TUE 26 SEP 2023

Match Statistics

技术统计

	AINITDINOVA Gozal/KULAMBAYEVA Z	KAZ	6(5)	4
w	LEE Ya-hsuan/LIANG En-shuo(8)	TPE	7	6
	Match duration:	2h0min	1h9min	50min

HOC Tennis Centre C5

А	INITDINOVA/KU	ULAMBAYEVA			LEE Y/LI	ANG E
Set 1	Set 2	Match Tie-break Total		Set 1	Set 2	Match Total Tie-break
0	1	1	Total Aces	0	0	0
3	2	5	Double Faults	1	1	2
38/51 (75%)	26/33 (79%)	64/84 (76%)	1st Serve	33/48 (69%)	24/37 (65%)	57/85 (67%)
24/38 (63%)	16/26 (62%)	40/64 (63%)	Points Won on 1st Serve	23/33 (70%)	15/24 (63%)	38/57 (67%)
10/13 (77%)	5/7 (71%)	15/20 (75%)	2nd Serve	14/15 (93%)	12/13 (92%)	26/28 (93%)
6/10 (60%)	2/5 (40%)	8/15 (53%)	Points Won on 2nd Serve	8/14 (57%)	7/12 (58%)	15/26 (58%)
30/51 (59%)	18/33 (55%)	48/84 (57%)	Total Serve Points Won	31/48 (65%)	22/37 (60%)	53/85 (62%)
10/33 (30%)	9/24 (38%)	19/57 (33%)	Receiving 1st Points Won	14/38 (37%)	10/26 (39%)	24/64 (38%)
6/14 (43%)	5/12 (42%)	11/26 (42%)	Receiving 2nd Points Won	4/10 (40%)	3/5 (60%)	7/15 (47%)
17/48 (35%)	15/37 (41%)	32/85 (38%)	Receiving Points Won	21/51 (41%)	15/33 (46%)	36/84 (43%)
3/4 (75%)	2/4 (50%)	5/8 (63%)	Break Points Saved	2/3 (67%)	4/5 (80%)	6/8 (75%)
1/3 (33%)	1/5 (20%)	2/8 (25%)	Break Points Converted	1/4 (25%)	2/4 (50%)	3/8 (38%)
47/99 (48%)	33/70 (47%)	80/169 (47%)	Total Points Won	52/99 (53%)	37/70 (53%)	89/169 (53%)

Set 1	AINITDINOVA/KULAMBAYEVA	0	*1	2	*3	3	*3	3	*4	4	*5	5	*6	6(5)
	LEE Y/LIANG E	*1	1	*1	1	*2	3	*4	4	*5	5	*6	6	7

Set 2	AINITDINOVA/KULAMBAYEVA	*1	1	*1	1	*2	2	*2	3		4
Set 2	LEE Y/LIANG E	0	*1	2	*3			5	*5	5	*6

Legend:

W Winner * Server

Timing and Results provided by Bornan

Report Created TUE 26 SEP 2023 18:13



TENWDOUBLES-----8FNL000400--_73B 1





杭州奥体中心网球中心

TUE 26 SEP 2023



第二轮





Match Statistics

技术统计

	KOBORI Momoko/SHIMIZU Ayano(7)	JPN	4	4
W	KU Yeonwoo/PARK Sohyun	KOR	6	6
	Match duration:	1h29min	48min	41min

HOC Tennis Centre C5

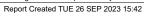
	KOBORI M/S	SHIMIZU A			KU Yeonwoo/F	PARK Sohyun
Set 1	Set 2	Match Tie-break Total		Set 1	Set 2	Match Tie-break Total
0	0	0	Total Aces	0	1	1
1	0	1	Double Faults	2	1	3
28/42 (67%)	29/36 (81%)	57/78 (73%)	1st Serve	26/31 (84%)	23/29 (79%)	49/60 (82%)
15/28 (54%)	14/29 (48%)	29/57 (51%)	Points Won on 1st Serve	14/26 (54%)	13/23 (57%)	27/49 (55%)
13/14 (93%)	7/7 (100%)	20/21 (95%)	2nd Serve	3/5 (60%)	5/6 (83%)	8/11 (73%)
5/13 (39%)	2/7 (29%)	7/20 (35%)	Points Won on 2nd Serve	3/3 (100%)	2/5 (40%)	5/8 (63%)
20/42 (48%)	16/36 (44%)	36/78 (46%)	Total Serve Points Won	17/31 (55%)	15/29 (52%)	32/60 (53%)
12/26 (46%)	10/23 (44%)	22/49 (45%)	Receiving 1st Points Won	13/28 (46%)	15/29 (52%)	28/57 (49%)
0/3 (0%)	3/5 (60%)	3/8 (38%)	Receiving 2nd Points Won	8/13 (62%)	5/7 (71%)	13/20 (65%)
14/31 (45%)	14/29 (48%)	28/60 (47%)	Receiving Points Won	22/42 (52%)	20/36 (56%)	42/78 (54%)
5/8 (63%)	3/6 (50%)	8/14 (57%)	Break Points Saved	4/6 (67%)	0/2 (0%)	4/8 (50%)
2/6 (33%)	2/2 (100%)	4/8 (50%)	Break Points Converted	3/8 (38%)	3/6 (50%)	6/14 (43%)
34/73 (47%)	30/65 (46%)	64/138 (46%)	Total Points Won	39/73 (53%)	35/65 (54%)	74/138 (54%)

	Set 1	KOBORI M/SHIMIZU A	1	*1	1	*1	2	*3	3	*4	4	*4
	Set i	KU Yeonwoo/PARK Sohyun		1	*2	3	*3	3	*4	4	*5	6
		·										
Γ	Set 2	KOBORI M/SHIMIZU A	0	*1	1	*1	1	*1	2	*3	4	*4

Legend:

W Winner * Server

Timing and Results provided by Bornan





TENWDOUBLES-----8FNL000500--_73B 1





杭州奥体中心网球中心

TUE 26 SEP 2023



第二轮





Match Statistics

技术统计

	W	SUTJIADI Aldila/TJEN Janice	INA	7	6
		KUMKHUM Luksika/PLIPUECH Peangtarn(4)	THA	6(4)	3
Γ		Match duration:	2h3min	1h21min	41min

HOC Tennis Centre C4

	SUTJIADI A/T	ΓJEN Janice			KUMKHUM L/	PLIPUECH P	
Set 1	Set 2	Match Total Tie-break		Set 1	Set 2	Match Tie-break	Total
1	0	1	Total Aces	0	0	•	0
2	0	2	Double Faults	0	0		0
36/50 (72%)	22/31 (71%)	58/81 (72%)	1st Serve	37/57 (65%)	26/35 (74%)	63/92	(69%)
18/36 (50%)	14/22 (64%)	32/58 (55%)	Points Won on 1st Serve	19/37 (51%)	15/26 (58%)	34/63	(54%)
12/14 (86%)	9/9 (100%)	21/23 (91%)	2nd Serve	20/20 (100%)	9/9 (100%)	29/29 (100%)
7/12 (58%)	5/9 (56%)	12/21 (57%)	Points Won on 2nd Serve	8/20 (40%)	2/9 (22%)	10/29	(35%)
25/50 (50%)	19/31 (61%)	44/81 (54%)	Total Serve Points Won	27/57 (47%)	17/35 (49%)	44/92	(48%)
18/37 (49%)	11/26 (42%)	29/63 (46%)	Receiving 1st Points Won	18/36 (50%)	8/22 (36%)	26/58	(45%)
12/20 (60%)	7/9 (78%)	19/29 (66%)	Receiving 2nd Points Won	5/12 (42%)	4/9 (44%)	9/21	(43%)
30/57 (53%)	18/35 (51%)	48/92 (52%)	Receiving Points Won	25/50 (50%)	12/31 (39%)	37/81	(46%)
4/7 (57%)	2/3 (67%)	6/10 (60%)	Break Points Saved	7/10 (70%)	1/4 (25%)	8/14	(57%)
3/10 (30%)	3/4 (75%)	6/14 (43%)	Break Points Converted	3/7 (43%)	1/3 (33%)	4/10	(40%)
55/107 (51%)	37/66 (56%)	92/173 (53%)	Total Points Won	52/107 (49%)	29/66 (44%)	81/173	(47%)

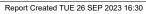
Set 1	SUTJIADI A/TJEN Janice	*1	2	*2	2	*2	2	*3	3	*4	5	*5	6	7
Set i	KUMKHUM L/PLIPUECH P	0	*0	1	*2	3	*4	4	*5	5	*5	6	*6	6(4)

Set 2	SUTJIADI A/TJEN Janice	0	*1	2	*3	3	*4	5	*5	6
Set 2	KUMKHUM L/PLIPUECH P	*1	1	*1	1	*2	2	*2	3	*3

Legend:

W Winner * Server

Timing and Results provided by Bornan





TENWDOUBLES-----8FNL000600--_73B 1





杭州奥体中心网球中心

TUE 26 SEP 2023



第二轮





Match Statistics

技术统计

W	CHONG Eudice Wong/WONG Hong Yi(5)	HKG	6	6
	BHOSALE Rutuja S/THANDI Karman K	IND	4	1
	Match duratio	n: 1h11min	46min	25min

HOC Tennis Centre C6

	CHONG E W/W	/ONG Hong Y			BHOSALE R S	/THANDI K K	
Set 1	Set 2	Match Tie-break Total		Set 1	Set 2	Match Tie-break	Total
0	2	2	Total Aces	2	0		2
1	3	4	Double Faults	0	0		0
20/29 (69%)	13/20 (65%)	33/49 (67%)	1st Serve	21/32 (66%)	10/14 (71%)		31/46 (67%)
12/20 (60%)	12/13 (92%)	24/33 (73%)	Points Won on 1st Serve	9/21 (43%)	4/10 (40%)		13/31 (42%)
8/9 (89%)	4/7 (57%)	12/16 (75%)	2nd Serve	11/11 (100%)	4/4 (100%)		15/15 (100%)
4/8 (50%)	4/4 (100%)	8/12 (67%)	Points Won on 2nd Serve	5/11 (46%)	1/4 (25%)		6/15 (40%)
16/29 (55%)	16/20 (80%)	32/49 (65%)	Total Serve Points Won	14/32 (44%)	5/14 (36%)		19/46 (41%)
12/21 (57%)	6/10 (60%)	18/31 (58%)	Receiving 1st Points Won	8/20 (40%)	1/13 (8%)		9/33 (27%)
6/11 (55%)	3/4 (75%)	9/15 (60%)	Receiving 2nd Points Won	4/8 (50%)	0/4 (0%)		4/12 (33%)
18/32 (56%)	9/14 (64%)	27/46 (59%)	Receiving Points Won	13/29 (45%)	4/20 (20%)		17/49 (35%)
1/3 (33%)	0/0 (0)	1/3 (33%)	Break Points Saved	3/6 (50%)	0/2 (0%)		3/8 (38%)
3/6 (50%)	2/2 (100%)	5/8 (63%)	Break Points Converted	2/3 (67%)	0/0 (0)		2/3 (67%)
34/61 (56%)	25/34 (74%)	59/95 (62%)	Total Points Won	27/61 (44%)	9/34 (27%)		36/95 (38%)

Set 1	CHONG E W/WONG Hong Y	*1	1	*1	2	*2	2	*3		*5	6
Jet 1	BHOSALE R S/THANDI K K	0	*1	2	*2	3		4	*4	4	*4

Set 2	CHONG E W/WONG Hong Y	*1	2	*3	4	*5	5	*6
3et 2	BHOSALE R S/THANDI K K	0	*0	0	*0	0	*1	1

Legend:

W Winner * Server

Timing and Results provided by Bornan

Report Created TUE 26 SEP 2023 17:50



TENWDOUBLES-----8FNL000700-__73B 1





杭州奥体中心网球中心

TUE 26 SEP 2023



第二轮





Match Statistics

技术统计

	CHOGSOMJAV M/CHOGSOMJAV Martaa	MGL	0	3
W	CHAN Hao-ching/CHAN Yung-jan(2)	TPE	6	6
	Match dura	ition: 56min	19min	37min

HOC Tennis Centre C6

	CHOGSOMJAV/	CHOGSOMJAV			CHAN H/	CHAN Y	
Set 1	Set 2	Match Total Tie-break		Set 1	Set 2	Match Tie-break	Total
С	0	0	Total Aces	0	0		0
C	0	0	Double Faults	1	1		2
7/14 (50%)	18/33 (55%)	25/47 (53%)	1st Serve	10/13 (77%)	17/23 (74%)	:	27/36 (75%)
1/7 (14%)	8/18 (44%)	9/25 (36%)	Points Won on 1st Serve	10/10 (100%)	12/17 (71%)	;	22/27 (82%)
7/7 (100%)	15/15 (100%)	22/22 (100%)	2nd Serve	2/3 (67%)	5/6 (83%)		7/9 (78%)
1/7 (14%)	7/15 (47%)	8/22 (36%)	Points Won on 2nd Serve	2/2 (100%)	2/5 (40%)		4/7 (57%)
2/14 (14%)	15/33 (46%)	17/47 (36%)	Total Serve Points Won	12/13 (92%)	14/23 (61%)	:	26/36 (72%)
0/10 (0%)	5/17 (29%)	5/27 (19%)	Receiving 1st Points Won	6/7 (86%)	10/18 (56%)		16/25 (64%)
0/2 (0%)	3/5 (60%)	3/7 (43%)	Receiving 2nd Points Won	6/7 (86%)	8/15 (53%)		14/22 (64%)
1/13 (8%)	9/23 (39%)	10/36 (28%)	Receiving Points Won	12/14 (86%)	18/33 (55%)	;	30/47 (64%)
0/3 (0%)	2/5 (40%)	2/8 (25%)	Break Points Saved	0/0 (0)	0/1 (0%)		0/1 (0%)
0/0 (0)	1/1 (100%)	1/1 (100%)	Break Points Converted	3/3 (100%)	3/5 (60%)		6/8 (75%)
3/27 (11%)	24/56 (43%)	27/83 (33%)	Total Points Won	24/27 (89%)	32/56 (57%)		56/83 (68%)

Set 1	CHOGSOMJAV/CHOGSOMJAV	*0	0	*0	0	*0	0
Jet 1	CHAN H/CHAN Y	1	*2	3	*4	5	*6

Set 2	CHOGSOMJAV/CHOGSOMJAV	*0	1	*1	1	*2	2	*3	3	*3
Set 2	CHAN H/CHAN Y	1	*1	2	*3	3		4	*5	6

Legend:

W Winner * Server

Timing and Results provided by Bornan







TENWDOUBLES-----8FNL000800--_73B 1



杭州奥体中心网球中心







MON 25 SEP 2023

Match Statistics

技术统计

	BISTA Abhilasha/RANA Mahika	NEP	1	0
W	BACK Dayeon/JEONG Boyoung	KOR	6	6
	•	Match duration: 52min	35min	17min

HOC Tennis Centre C5

	BISTA A/RA	NA Mahika			BACK Dayed	n/JEONG B	
Set 1	Set 2	Match Total Tie-break		Set 1	Set 2	Match Tie-break	Total
0	0	0	Total Aces	0	2		2
2	2	4	Double Faults	4	2		6
14/25 (56%)	7/14 (50%)	21/39 (54%)	1st Serve	13/22 (59%)	9/14 (64%)		22/36 (61%)
9/14 (64%)	2/7 (29%)	11/21 (52%)	Points Won on 1st Serve	11/13 (85%)	9/9 (100%)		20/22 (91%)
9/11 (82%)	5/7 (71%)	14/18 (78%)	2nd Serve	5/9 (56%)	3/5 (60%)		8/14 (57%)
1/9 (11%)	0/5 (0%)	1/14 (7%)	Points Won on 2nd Serve	4/5 (80%)	3/3 (100%)		7/8 (88%)
10/25 (40%)	2/14 (14%)	12/39 (31%)	Total Serve Points Won	15/22 (68%)	12/14 (86%)		27/36 (75%)
2/13 (15%)	0/9 (0%)	2/22 (9%)	Receiving 1st Points Won	5/14 (36%)	5/7 (71%)		10/21 (48%)
1/5 (20%)	0/3 (0%)	1/8 (13%)	Receiving 2nd Points Won	8/9 (89%)	5/5 (100%)		13/14 (93%)
7/22 (32%)	2/14 (14%)	9/36 (25%)	Receiving Points Won	15/25 (60%)	12/14 (86%)		27/39 (69%)
0/3 (0%)	1/4 (25%)	1/7 (14%)	Break Points Saved	2/2 (100%)	0/0 (0)		2/2 (100%)
0/2 (0%)	0/0 (0)	0/2 (0%)	Break Points Converted	3/3 (100%)	3/4 (75%)		6/7 (86%)
17/47 (36%)	4/28 (14%)	21/75 (28%)	Total Points Won	30/47 (64%)	24/28 (86%)		54/75 (72%)

Set 1	BISTA A/RANA Mahika	*1	1	*1	1	*1	1	*1
Set i	BACK Dayeon/JEONG B	0	*1	2	*3		*5	6

Sot 2	BISTA A/RANA Mahika	0	*0	0	*0	0	*0
Set 2	BACK Daveon/JEONG B	*1	2	*3	4	*5	6

Legend:

W Winner * Server

Timing and Results provided by Bornan

Report Created MON 25 SEP 2023 12:00



TENWDOUBLES-----R32-000200--_73B 1





杭州奥体中心网球中心

MON 25 SEP 2023



第一轮





Match Statistics

技术统计

	ENKHJARGAL S/GANBAATAR Yesugen	MGL	1	1
w	KHAN Sarah Ibrahim/SUHAIL Ushna	PAK	6	6
	Match duratio	n: 49min	29min	19min

HOC Tennis Centre C9

E	NKHJARGAL/0	GANBAATAR Y			KHAN S I/S	SUHAIL U	
Set 1	Set 2	Match Total Tie-break		Set 1	Set 2	Match Tie-break	Total
0	0	0	Total Aces	0	0		0
5	3	8	Double Faults	1	0		1
13/24 (54%)	10/20 (50%)	23/44 (52%)	1st Serve	12/21 (57%)	8/12 (67%)		20/33 (61%)
8/13 (62%)	5/10 (50%)	13/23 (57%)	Points Won on 1st Serve	9/12 (75%)	8/8 (100%)		17/20 (85%)
6/11 (55%)	7/10 (70%)	13/21 (62%)	2nd Serve	8/9 (89%)	4/4 (100%)		12/13 (92%)
3/6 (50%)	2/7 (29%)	5/13 (39%)	Points Won on 2nd Serve	7/8 (88%)	4/4 (100%)		11/12 (92%)
11/24 (46%)	7/20 (35%)	18/44 (41%)	Total Serve Points Won	16/21 (76%)	12/12 (100%)		28/33 (85%)
3/12 (25%)	0/8 (0%)	3/20 (15%)	Receiving 1st Points Won	5/13 (39%)	5/10 (50%)		10/23 (44%)
1/8 (13%)	0/4 (0%)	1/12 (8%)	Receiving 2nd Points Won	3/6 (50%)	5/7 (71%)		8/13 (62%)
5/21 (24%)	0/12 (0%)	5/33 (15%)	Receiving Points Won	13/24 (54%)	13/20 (65%)		26/44 (59%)
2/4 (50%)	0/3 (0%)	2/7 (29%)	Break Points Saved	0/0 (0)	0/0 (0)		0/0 (0)
0/0 (0)	0/0 (0)	0/0 (0)	Break Points Converted	2/4 (50%)	3/3 (100%)		5/7 (71%)
16/45 (36%)	7/32 (22%)	23/77 (30%)	Total Points Won	29/45 (64%)	25/32 (78%)		54/77 (70%)

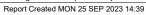
Set 1	ENKHJARGAL/GANBAATAR Y	0	*1	1	*1	1	*1	1
	KHAN S I/SUHAIL U	*1	1	*2	3	*4	5	*6

Set 2	ENKHJARGAL/GANBAATAR Y	*0	0	*0	0	*1	1	*1
361.2	KHAN S I/SUHAIL U	1	*2	3	*4	4	*5	6

Legend:

W Winner * Server

Timing and Results provided by Bornan





TENWDOUBLES-----R32-000300--_73B 1





杭州奥体中心网球中心

Tennis M球 Women's Doubles au子双打 Round 1

第一轮





MON 25 SEP 2023

Match Statistics

技术统计

W	CHANTA Anchisa/KOVAPITUKTED Punnin	THA	6	6
	KARUNARATNE Adithya P/WU Ho Ching	HKG	4	0
	Match duration	: 1h17min	43min	34min

HOC Tennis Centre C1

	CHANTA A/KC	OVAPITUKTE		ŀ	KARUNARATNE	E/WU Ho Ching
Set 1	Set 2	Match Tie-break Total		Set 1	Set 2	Match Tie-break Total
1	0	1	Total Aces	0	0	0
0	0	0	Double Faults	1	0	1
14/27 (52%)	15/25 (60%)	29/52 (56%)	1st Serve	18/29 (62%)	21/22 (96%)	39/51 (77%)
8/14 (57%)	9/15 (60%)	17/29 (59%)	Points Won on 1st Serve	11/18 (61%)	7/21 (33%)	18/39 (46%)
13/13 (100%)	10/10 (100%)	23/23 (100%)	2nd Serve	10/11 (91%)	1/1 (100%)	11/12 (92%)
7/13 (54%)	7/10 (70%)	14/23 (61%)	Points Won on 2nd Serve	3/10 (30%)	0/1 (0%)	3/11 (27%)
15/27 (56%)	16/25 (64%)	31/52 (60%)	Total Serve Points Won	14/29 (48%)	7/22 (32%)	21/51 (41%)
7/18 (39%)	14/21 (67%)	21/39 (54%)	Receiving 1st Points Won	6/14 (43%)	6/15 (40%)	12/29 (41%)
7/10 (70%)	1/1 (100%)	8/11 (73%)	Receiving 2nd Points Won	6/13 (46%)	3/10 (30%)	9/23 (39%)
15/29 (52%)	15/22 (68%)	30/51 (59%)	Receiving Points Won	12/27 (44%)	9/25 (36%)	21/52 (40%)
2/4 (50%)	2/2 (100%)	4/6 (67%)	Break Points Saved	4/7 (57%)	3/6 (50%)	7/13 (54%)
3/7 (43%)	3/6 (50%)	6/13 (46%)	Break Points Converted	2/4 (50%)	0/2 (0%)	2/6 (33%)
30/56 (54%)	31/47 (66%)	61/103 (59%)	Total Points Won	26/56 (46%)	16/47 (34%)	42/103 (41%)

Sat 1	CHANTA A/KOVAPITUKTE	1	*1	1	*1	2	*3	4	*5	5	*6
Set i	KARUNARATNE/WU Ho Ching	*0	1	*2	3	*3	3			*4	4

Set 2	CHANTA A/KOVAPITUKTE	1	*2	3	*4	5	*6	
	KARUNARATNE/WU Ho Ching	*0	0	*0	0	*0	0	

Legend:

W Winner * Server

Timing and Results provided by Bornan

Report Created MON 25 SEP 2023 16:07



TENWDOUBLES-----R32-000600--_73B 1





杭州奥体中心网球中心

MON 25 SEP 2023



第一轮





Match Statistics

技术统计

W	AINITDINOVA Gozal/KULAMBAYEVA	Z KAZ	6	6
	AL-THANI Safiya/KHALIFA Shaikha	QAT	0	0
	Ma	tch duration: 42min	24min	17min

HOC Tennis Centre C5

А	INITDINOVA/K	ULAMBAYEVA			AL-THANI S/	KHALIFA S	
Set 1	Set 2	Match Tie-break Total		Set 1	Set 2	Match Tie-break	Total
1	2	3	Total Aces	0	0		0
0	2	2	Double Faults	3	4		7
9/13 (69%)	10/15 (67%)	19/28 (68%)	1st Serve	6/15 (40%)	7/15 (47%)	13/30 (43%)
9/9 (100%)	10/10 (100%)	19/19 (100%)	Points Won on 1st Serve	2/6 (33%)	2/7 (29%)	4/13 (31%)
4/4 (100%)	3/5 (60%)	7/9 (78%)	2nd Serve	6/9 (67%)	4/8 (50%)	10/17 (59%)
3/4 (75%)	2/3 (67%)	5/7 (71%)	Points Won on 2nd Serve	1/6 (17%)	1/4 (25%)	2/10 (20%)
12/13 (92%)	12/15 (80%)	24/28 (86%)	Total Serve Points Won	3/15 (20%)	3/15 (20%)	6/30 (20%)
4/6 (67%)	5/7 (71%)	9/13 (69%)	Receiving 1st Points Won	0/9 (0%)	0/10 (0%)	0/19	(0%)
5/6 (83%)	3/4 (75%)	8/10 (80%)	Receiving 2nd Points Won	1/4 (25%)	1/3 (33%)	2/7 (29%)
12/15 (80%)	12/15 (80%)	24/30 (80%)	Receiving Points Won	1/13 (8%)	3/15 (20%)	4/28 (14%)
0/0 (0)	0/0 (0)	0/0 (0)	Break Points Saved	2/5 (40%)	1/4 (25%)	3/9 (33%)
3/5 (60%)	3/4 (75%)	6/9 (67%)	Break Points Converted	0/0 (0)	0/0 (0)	0	/0 (0)
24/28 (86%)	24/30 (80%)	48/58 (83%)	Total Points Won	4/28 (14%)	6/30 (20%)	10/58 (17%)

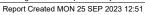
Set 1	AINITDINOVA/KULAMBAYEVA	1	*2	3	*4	5	*6
Set i	AL-THANI S/KHALIFA S	*0	0	*0	0	*0	0

Set 2	AINITDINOVA/KULAMBAYEVA	1	*2	3	*4	5	*6
Set 2	AL-THANI S/KHALIFA S	*0	0	*0	0	*0	0

Legend:

W Winner * Server

Timing and Results provided by Bornan





TENWDOUBLES-----R32-000700--_73B 1





杭州奥体中心网球中心

Tennis 网球 Women's Doubles 女子双打 Round 1

第一轮





MON 25 SEP 2023

Match Statistics

技术统计

	MARIMOVA S/OLIMJONOVA S	UZB	3	5
w	LEE Ya-hsuan/LIANG En-shuo(8)	TPE	6	7
	Match duration	n: 1h12min	29min	43min

HOC Tennis Centre C3

	MARIMOVA S/0	DLIMJONOVA			LEE Y/LI	ANG E
Set 1	Set 2	Match Tie-break Total		Set 1	Set 2	Match Tie-break Total
1	2	3	Total Aces	0	2	2
2	0	2	Double Faults	1	0	1
13/22 (59%)	29/37 (78%)	42/59 (71%)	1st Serve	14/24 (58%)	23/30 (77%)	37/54 (69%)
10/13 (77%)	15/29 (52%)	25/42 (60%)	Points Won on 1st Serve	13/14 (93%)	17/23 (74%)	30/37 (81%)
7/9 (78%)	8/8 (100%)	15/17 (88%)	2nd Serve	9/10 (90%)	7/7 (100%)	16/17 (94%)
4/7 (57%)	4/8 (50%)	8/15 (53%)	Points Won on 2nd Serve	7/9 (78%)	3/7 (43%)	10/16 (63%)
14/22 (64%)	19/37 (51%)	33/59 (56%)	Total Serve Points Won	20/24 (83%)	20/30 (67%)	40/54 (74%)
1/14 (7%)	6/23 (26%)	7/37 (19%)	Receiving 1st Points Won	3/13 (23%)	14/29 (48%)	17/42 (41%)
2/9 (22%)	4/7 (57%)	6/16 (38%)	Receiving 2nd Points Won	3/7 (43%)	4/8 (50%)	7/15 (47%)
4/24 (17%)	10/30 (33%)	14/54 (26%)	Receiving Points Won	8/22 (36%)	18/37 (49%)	26/59 (44%)
1/2 (50%)	3/6 (50%)	4/8 (50%)	Break Points Saved	0/0 (0)	1/3 (33%)	1/3 (33%)
0/0 (0)	2/3 (67%)	2/3 (67%)	Break Points Converted	1/2 (50%)	3/6 (50%)	4/8 (50%)
18/46 (39%)	29/67 (43%)	47/113 (42%)	Total Points Won	28/46 (61%)	38/67 (57%)	66/113 (58%)

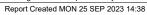
Set 1	MARIMOVA S/OLIMJONOVA	0	*1	1	*2	2	*2	2	*3	
Set i	LEE Y/LIANG E	*1	1	*2	2	*3	4	*5	5	*6

Set 2	MARIMOVA S/OLIMJONOVA	*1	2	*3	3		4	*5	5	*5	5	*5	5
Set 2	LEE Y/LIANG E	0	*0	0	*1	2	*2	2	*3	4	*5	6	*7

Legend:

W Winner * Server

Timing and Results provided by Bornan





TENWDOUBLES-----R32-000800--_73B 1





杭州奥体中心网球中心

Tennis 网球 Women's Doubles 女子双打 Round 1

第一轮





MON 25 SEP 2023

Match Statistics

技术统计

W	KOBORI Momoko/SHIMIZU Ayano(7)	JPN	7	6
	ZHENG Qinwen/ZHU Lin	CHN	6(5)	3
	Match duration:	1h49min	1h10min	39min

HOC Tennis Centre C2

	KOBORI M/S	SHIMIZU A			ZHENG Qinv	ven/ZHU Lin
Set 1	Set 2	Match Tie-break Total		Set 1	Set 2	Match Tie-break Total
0	0	0	Total Aces	3	1	4
2	0	2	Double Faults	1	1	2
26/39 (67%)	28/33 (85%)	54/72 (75%)	1st Serve	33/57 (58%)	17/26 (65%)	50/83 (60%)
16/26 (62%)	18/28 (64%)	34/54 (63%)	Points Won on 1st Serve	20/33 (61%)	10/17 (59%)	30/50 (60%)
11/13 (85%)	5/5 (100%)	16/18 (89%)	2nd Serve	23/24 (96%)	8/9 (89%)	31/33 (94%)
9/11 (82%)	2/5 (40%)	11/16 (69%)	Points Won on 2nd Serve	13/23 (57%)	3/8 (38%)	16/31 (52%)
25/39 (64%)	20/33 (61%)	45/72 (63%)	Total Serve Points Won	33/57 (58%)	13/26 (50%)	46/83 (55%)
13/33 (39%)	7/17 (41%)	20/50 (40%)	Receiving 1st Points Won	10/26 (39%)	10/28 (36%)	20/54 (37%)
10/23 (44%)	5/8 (63%)	15/31 (48%)	Receiving 2nd Points Won	2/11 (18%)	3/5 (60%)	5/16 (31%)
24/57 (42%)	13/26 (50%)	37/83 (45%)	Receiving Points Won	14/39 (36%)	13/33 (39%)	27/72 (38%)
0/1 (0%)	1/2 (50%)	1/3 (33%)	Break Points Saved	3/4 (75%)	0/2 (0%)	3/6 (50%)
1/4 (25%)	2/2 (100%)	3/6 (50%)	Break Points Converted	1/1 (100%)	1/2 (50%)	2/3 (67%)
49/96 (51%)	33/59 (56%)	82/155 (53%)	Total Points Won	47/96 (49%)	26/59 (44%)	73/155 (47%)

Set 1	KOBORI M/SHIMIZU A	0	*1	1	*2	2	*2	3	*4	4	*5	5	*6	7
Set i	ZHENG Qinwen/ZHU Lin	*1	1	*2	2	*3	4	*4	4	*5	5	*6	6	6(5)

Set 2	KOBORI M/SHIMIZU A	*1	1	*1	2	*3		*4	5	*6
361.2	ZHENG Qinwen/ZHU Lin	0	*1	2	*2	2	*3			

Legend:

W Winner Server

Timing and Results provided by Bornan



Page 1/1



TENWDOUBLES-----R32-000900-__73B 1



杭州奥体中心网球中心

MON 25 SEP 2023



第一轮





Match Statistics

技术统计

	IU Si Nong/LEONG Weng Si	MAC	0	0
W	KU Yeonwoo/PARK Sohyun	KOR	6	6
		Match duration: 51min	28min	23min

HOC Tennis Centre C8

	IU Si Nong/LI	EONG W S			KU Yeonwoo/F	PARK Sohyun
Set 1	Set 2	Match Total		Set 1	Set 2	Match Tie-break Total
0	0	0	Total Aces	1	0	1
5	1	6	Double Faults	4	2	6
4/15 (27%)	8/15 (53%)	12/30 (40%)	1st Serve	12/19 (63%)	11/17 (65%)	23/36 (64%)
1/4 (25%)	1/8 (13%)	2/12 (17%)	Points Won on 1st Serve	12/12 (100%)	10/11 (91%)	22/23 (96%)
6/11 (55%)	6/7 (86%)	12/18 (67%)	2nd Serve	3/7 (43%)	4/6 (67%)	7/13 (54%)
2/6 (33%)	2/6 (33%)	4/12 (33%)	Points Won on 2nd Serve	2/3 (67%)	3/4 (75%)	5/7 (71%)
3/15 (20%)	3/15 (20%)	6/30 (20%)	Total Serve Points Won	14/19 (74%)	13/17 (77%)	27/36 (75%)
0/12 (0%)	1/11 (9%)	1/23 (4%)	Receiving 1st Points Won	3/4 (75%)	7/8 (88%)	10/12 (83%)
1/3 (33%)	1/4 (25%)	2/7 (29%)	Receiving 2nd Points Won	4/6 (67%)	4/6 (67%)	8/12 (67%)
5/19 (26%)	4/17 (24%)	9/36 (25%)	Receiving Points Won	12/15 (80%)	12/15 (80%)	24/30 (80%)
2/5 (40%)	2/5 (40%)	4/10 (40%)	Break Points Saved	1/1 (100%)	0/0 (0)	1/1 (100%)
0/1 (0%)	0/0 (0)	0/1 (0%)	Break Points Converted	3/5 (60%)	3/5 (60%)	6/10 (60%)
8/34 (24%)	7/32 (22%)	15/66 (23%)	Total Points Won	26/34 (77%)	25/32 (78%)	51/66 (77%)

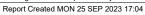
Set 1	IU Si Nong/LEONG W S	0	*0	0	*0	0	*0
Set i	KU Yeonwoo/PARK Sohyun	*1	2	*3	4	*5	6

Set 2	IU Si Nong/LEONG W S	0	*0	0	*0	0	*0
	KU Yeonwoo/PARK Sohyun	*1	2	*3	4	*5	6

Legend:

W Winner * Server

Timing and Results provided by Bornan





TENWDOUBLES-----R32-001000--_73B 1



HOC Tennis Centre 杭州奥体中心网球中心



MON 25 SEP 2023



第一轮





Match Statistics

技术统计

W	SUTJIADI Aldila/TJEN Janice	INA	6	6
	AMANMURADOVA A/YULDASHEVA Sevil	UZB	2	4
	Match durat	ion: 1h10min	30min	39min

HOC Tennis Centre C7

	SUTJIADI A/T	JEN Janice		IA.	MANMURADOV	//YULDASHEVA
Set 1	Set 2	Match Total Tie-break		Set 1	Set 2	Match Tie-break Total
3	1	4	Total Aces	0	2	2
1	3	4	Double Faults	0	2	2
20/30 (67%)	18/31 (58%)	38/61 (62%)	1st Serve	13/23 (57%)	25/36 (69%)	38/59 (64%)
17/20 (85%)	10/18 (56%)	27/38 (71%)	Points Won on 1st Serve	5/13 (39%)	13/25 (52%)	18/38 (47%)
9/10 (90%)	10/13 (77%)	19/23 (83%)	2nd Serve	10/10 (100%)	9/11 (82%)	19/21 (91%)
4/9 (44%)	7/10 (70%)	11/19 (58%)	Points Won on 2nd Serve	7/10 (70%)	4/9 (44%)	11/19 (58%)
21/30 (70%)	17/31 (55%)	38/61 (62%)	Total Serve Points Won	12/23 (52%)	17/36 (47%)	29/59 (49%)
8/13 (62%)	12/25 (48%)	20/38 (53%)	Receiving 1st Points Won	3/20 (15%)	8/18 (44%)	11/38 (29%)
3/10 (30%)	5/9 (56%)	8/19 (42%)	Receiving 2nd Points Won	5/9 (56%)	3/10 (30%)	8/19 (42%)
11/23 (48%)	19/36 (53%)	30/59 (51%)	Receiving Points Won	9/30 (30%)	14/31 (45%)	23/61 (38%)
6/6 (100%)	1/3 (33%)	7/9 (78%)	Break Points Saved	1/3 (33%)	1/4 (25%)	2/7 (29%)
2/3 (67%)	3/4 (75%)	5/7 (71%)	Break Points Converted	0/6 (0%)	2/3 (67%)	2/9 (22%)
32/53 (60%)	36/67 (54%)	68/120 (57%)	Total Points Won	21/53 (40%)	31/67 (46%)	52/120 (43%)

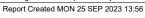
Set 1	SUTJIADI A/TJEN Janice	0	*1	2	*3	3	*4	5	*6
	AMANMURADOV/YULDASHEVA	*1	1	*1	1	*2	2	*2	2

Set 2	SUTJIADI A/TJEN Janice	1	*2	2	*3			4	*4	5	*6
Set 2	AMANMURADOV/YULDASHEVA	*0	0	*1	1	*2	З	*3	4	*4	4

Legend:

W Winner * Server

Timing and Results provided by Bornan





TENWDOUBLES-----R32-001100--_73B 1





杭州奥体中心网球中心

Tennis 网球 Women's Doubles 女子双打 Round 1

第一轮





MON 25 SEP 2023

Match Statistics

技术统计

W	BHOSALE Rutuja S/THANDI Karman K	IND	6	6
	RUSTEMOVA Zhanel/SAGANDYKOVA A	KAZ	4	2
	Match duration: 1	h33min	53min	40min

HOC Tennis Centre C4

	BHOSALE R S	/THANDI K K		RI	JSTEMOVA Z/S	SAGANDYKOVA
Set 1	Set 2	Match Tie-break Total		Set 1	Set 2	Match Tie-break Total
2	3	5	Total Aces	2	0	2
4	4	8	Double Faults	2	2	4
24/42 (57%)	27/43 (63%)	51/85 (60%)	1st Serve	16/30 (53%)	12/20 (60%)	28/50 (56%)
15/24 (63%)	19/27 (70%)	34/51 (67%)	Points Won on 1st Serve	9/16 (56%)	8/12 (67%)	17/28 (61%)
14/18 (78%)	12/16 (75%)	26/34 (77%)	2nd Serve	12/14 (86%)	6/8 (75%)	18/22 (82%)
7/14 (50%)	7/12 (58%)	14/26 (54%)	Points Won on 2nd Serve	4/12 (33%)	2/6 (33%)	6/18 (33%)
22/42 (52%)	26/43 (61%)	48/85 (57%)	Total Serve Points Won	13/30 (43%)	10/20 (50%)	23/50 (46%)
7/16 (44%)	4/12 (33%)	11/28 (39%)	Receiving 1st Points Won	9/24 (38%)	8/27 (30%)	17/51 (33%)
8/12 (67%)	4/6 (67%)	12/18 (67%)	Receiving 2nd Points Won	7/14 (50%)	5/12 (42%)	12/26 (46%)
17/30 (57%)	10/20 (50%)	27/50 (54%)	Receiving Points Won	20/42 (48%)	17/43 (40%)	37/85 (44%)
6/8 (75%)	7/7 (100%)	13/15 (87%)	Break Points Saved	0/3 (0%)	0/2 (0%)	0/5 (0%)
3/3 (100%)	2/2 (100%)	5/5 (100%)	Break Points Converted	2/8 (25%)	0/7 (0%)	2/15 (13%)
39/72 (54%)	36/63 (57%)	75/135 (56%)	Total Points Won	33/72 (46%)	27/63 (43%)	60/135 (44%)

Set 1	BHOSALE R S/THANDI K K	1	*2	3	*3		*4	5	*5	5	*6
Set 1	RUSTEMOVA Z/SAGANDYKOVA	*0	0	*0	1	*2	2	*2	3		4

Set 2	BHOSALE R S/THANDI K K	1	*2	2	*3	4	*5	5	*6
Set 2	RUSTEMOVA Z/SAGANDYKOVA	*0	0	*1	1	*1	1	*2	

Legend:

W Winner * Server

Timing and Results provided by Bornan Report Created MON 25 SEP 2023 16:16









杭州奥体中心网球中心



第一轮





MON 25 SEP 2023

Match Statistics

技术统计

	ALNAIMI Mubaraka/GASSAMA Khadija	QAT	0	0
w	CHOGSOMJAV M/CHOGSOMJAV Martaa	6	6	
	Match duration	23min	20min	

HOC Tennis Centre C6

_				_			
		ALNAIMI M/G	ASSAMA K		С	HOGSOMJAV/	CHOGSOMJAV
	Set 1	Set 2	Match Total Tie-break		Set 1	Set 2	Match Tie-break Total
	0	0	0	Total Aces	0	0	0
İ	1	3	4	Double Faults	0	1	1
İ	7/14 (50%)	5/17 (29%)	12/31 (39%)	1st Serve	14/20 (70%)	12/15 (80%)	26/35 (74%)
İ	2/7 (29%)	3/5 (60%)	5/12 (42%)	Points Won on 1st Serve	9/14 (64%)	10/12 (83%)	19/26 (73%)
İ	6/7 (86%)	9/12 (75%)	15/19 (79%)	2nd Serve	6/6 (100%)	2/3 (67%)	8/9 (89%)
İ	0/6 (0%)	2/9 (22%)	2/15 (13%)	Points Won on 2nd Serve	4/6 (67%)	2/2 (100%)	6/8 (75%)
İ	2/14 (14%)	5/17 (29%)	7/31 (23%)	Total Serve Points Won	13/20 (65%)	12/15 (80%)	25/35 (71%)
İ	5/14 (36%)	2/12 (17%)	7/26 (27%)	Receiving 1st Points Won	5/7 (71%)	2/5 (40%)	7/12 (58%)
İ	2/6 (33%)	0/2 (0%)	2/8 (25%)	Receiving 2nd Points Won	6/6 (100%)	7/9 (78%)	13/15 (87%)
İ	7/20 (35%)	3/15 (20%)	10/35 (29%)	Receiving Points Won	12/14 (86%)	12/17 (71%)	24/31 (77%)
İ	0/3 (0%)	0/3 (0%)	0/6 (0%)	Break Points Saved	0/0 (0)	0/0 (0)	0/0 (0)
	0/0 (0)	0/0 (0)	0/0 (0)	Break Points Converted	3/3 (100%)	3/3 (100%)	6/6 (100%)
1	9/34 (27%)	8/32 (25%)	17/66 (26%)	Total Points Won	25/34 (74%)	24/32 (75%)	49/66 (74%)

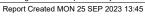
Set 1	ALNAIMI M/GASSAMA K	0	*0	0	*0	0	*0
Set i	CHOGSOMJAV/CHOGSOMJAV	*1	2	*3	4	*5	6

Set 2	ALNAIMI M/GASSAMA K		*0	0	*0	0	*0
Set 2	CHOGSOMJAV/CHOGSOMJAV	*1	2	*3	4	*5	6

Legend:

W Winner * Server

Timing and Results provided by Bornan











杭州奥体中心网球中心

SAT 30 SEP 2023







Medallists

奖牌得主

Medal	NOC	Name
GOLD	IND - India	BHOSALE Rutuja Sampatrao
		BOPANNA Rohan Machanda
SILVER	TPE - Chinese Taipei	HUANG Tsung-hao
		LIANG En-shuo
BRONZE	PHI - Philippines	ALCANTARA Francis Casey
		EALA Alexandra
BRONZE	TPE - Chinese Taipei	CHAN Hao-ching
		HSU Yu-hsiou













Entry List by Event 参赛名单(按项目排序)

As of SAT 23 SEP 2023

Event Order	Ranking 18 SEP 2023	Name	NOC Code	Seed
1		RAINA Ankita Ravinderkrishan BHAMBRI Yuki	IND	1
2		BHOSALE Rutuja Sampatrao BOPANNA Rohan Machanda	IND	2
3		CHAN Hao-ching HSU Yu-hsiou	TPE	3
4		HAN Na Lae CHUNG Yun Seong	KOR	4
5		SUTJIADI Aldila RUNGKAT Christopher Benjamin	INA	5
6		KOBORI Momoko UESUGI Kaito	JPN	6
7		82 ZHU Lin CHN 294 BU Yunchaokete		7
8		KULAMBAYEVA Zhibek LOMAKIN Grigoriy	KAZ	8
9		LIANG En-shuo HUANG Tsung-hao	TPE	9
10		PLIPUECH Peangtarn ISARO Pruchya	THA	10
11		KUMKHUM Luksika JONES Maximus Parapol	THA	11
12		YANG Zhaoxuan ZHANG Zhizhen	CHN	12
13		SHIMIZU Ayano HAZAWA Shinji	JPN	13
14		EALA Alex ALCANTARA Francis Casey	PHI	14
15		CHONG Eudice Wong WONG Chak Lam Coleman	HKG	15
16		ROMPIES Jessy Priskila SUSANTO David Agung	INA	16
17		KIM Dabin LEE Jeamoon	KOR	
18		WONG Hong Yi WONG Hong Kit	HKG	
19		RUSTEMOVA Zhanel POPKO Dmitriy	KAZ	

Legend:

TENXDOUBLES-----

* Without Ranking

Timing and Results provided by Bornan

Report Created SAT 23 SEP 2023 14:08



---_32C 1












Entry List by Event 参赛名单(按项目排序)

As of SAT 23 SEP 2023

Event Order	Ranking 18 SEP 2023	Name	NOC Code	Seed
20		SUHAIL Ushna QURESHI Aisam Ul Haq	PAK	
21		AMANMURADOVA Akgul SHIN Maksim	UZB	
22		LY-NGUYEN Savanna NGUYEN Van Phuong	VIE	
23		ALHOGBANI Yara Faleh A ALHOGBANI Ammar Faleh A	KSA	
24		ALNAIMI Mubaraka ALHARRASI Issa	QAT	
25		GANKHUYAG Anand BATBAYAR Khatansuikh	MGL	
26		BISTA Abhilasha BASTOLA Abhishek	NEP	
27		GASSAMA Khadija NAIF Mashari	QAT	
28		THAPA Sunira KHANAL Pranav	NEP	
29		LAU Jamie TANG Kyle Lok Yin	MAC	
30		MARIMOVA Shakhnoza MILUSHEV Amir	UZB	
31		TUKHTAEVA Sumaya ISROILOV Bakhtiyor	TJK	
32		KHAN Sarah Ibrahim KHAN Aqeel	PAK	
33		CHOGSOMJAV Maralgoo MUNKHBAATAR Badrakh	MGL	

Legend:

* Without Ranking





Page 2/2










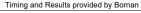


Draw

对阵表

As of SAT 30 SEP 2023









--- 75 1

TENXDOUBLES--



Tennis 杭州奥体中心网球中心 网球 **Mixed Doubles** 混合双打





Draw

对阵表

As of SAT 30 SEP 2023

Rank	1st Round	Seed	NOC	2 nd Round	3 rd Round	Quarterfinals	Semifinals
	SUTJIADI Aldila RUNGKAT Christopher B	(5)	INA	SUTJIADI Aldila RUNGKAT Christopher B (5)	1		
	Bye				SUTJIADI Aldila RUNGKAT Christopher B (5)		
	BISTA Abhilasha		NEP	BISTA Abhilasha	6-0 6-0		
	BASTOLA Abhishek			BASTOLA Abhishek	_	SUTJIADI Aldila	
	Bye					RUNGKAT Christopher B (5)	1
	Bye			SUHAIL Ushna QURESHI Aisam UI Haq		6-2 5-7 [10-5]	
	SUHAIL Ushna		PAK	QURESTII Alsaili Ol Haq	PLIPUECH Peangtarn		
108	QURESHI Aisam UI Haq		FAR	DI IDUECII Beenetene	ISARO Pruchya (10)]	
	Вуе			PLIPUECH Peangtarn ISARO Pruchya (10)	6-4 6-1		
	PLIPUECH Peangtarn	(10)	THA		_		CHAN Hao-ching
154	ISARO Pruchya CHONG Eudice Wong						HSU Yu-hsiou (3) 6-4 7-5
564	WONG Chak Lam Coleman	(15)	HKG	CHONG Eudice Wong WONG Chak Lam Coleman (15)	=		
	Bye				CHONG Eudice Wong WONG Chak Lam Coleman (15)		
	LAU Jamie		MAC	LAU Jamie	6-3 6-0]	
	TANG Kyle Lok Yin		WIAG	TANG Kyle Lok Yin]	CHAN Hao-ching	
	Вуе					HSU Yu-hsiou (3)	
	Bye			ALNAIMI Mubaraka		6-2 6-4	
	ALNAIMI Mubaraka			ALHARRASI Issa	CHAN Hao-ching		
	ALHARRASI Issa		QAT		HSU Yu-hsiou (3)		
	Bye			CHAN Hao-ching HSU Yu-hsiou (3)	6-2 6-1		
	CHAN Hao-ching	(3)	TPE		_		
	HSU Yu-hsiou KULAMBAYEVA Zhibek			KULAMBAYEVA Zhibek			BHOSALE Rutuja S BOPANNA Rohan Machanda (2)
	LOMAKIN Grigoriy	(8)	KAZ	LOMAKIN Grigoriy (8)	-		6-1 3-6 [10-4]
	Bye				KULAMBAYEVA Zhibek LOMAKIN Grigoriy (8)		
	KIM Dabin		KOR	KIM Dabin	7-6(5) 7-5]	
542	LEE Jeamoon			LEE Jeamoon	_	KULAMBAYEVA Zhibek	
	Bye					LOMAKIN Grigoriy (8)	-
	Bye			TUKHTAEVA Sumaya ISROILOV Bakhtiyor		6-0 6-1	
	TUKHTAEVA Sumaya		TJK	ISKOILOV BAKIIIIYOI	TUKHTAEVA Sumaya		
	ISROILOV Bakhtiyor		IJK	YANG Zhaoxuan	ISROILOV Bakhtiyor 0-0 WO		
	Bye			ZHANG Zhizhen (12)	0-0 VVO		
	YANG Zhaoxuan	(12)	CHN		_		BHOSALE Rutuja S BOPANNA Rohan Machanda (2)
	ZHANG Zhizhen SHIMIZU Ayano	(42)	IDN	SHIMIZU Ayano			7-5 6-3
301	HAZAWA Shinji	(13)	JPN	HAZAWA Shinji (13)	7 a		
	Bye				SHIMIZU Ayano HAZAWA Shinji (13)		
	CHOGSOMJAV Maralgoo		MGL	CHOGSOMJAV Maralgoo	6-0 2-6 [11-9]]	
	MUNKHBAATAR Badrakh			MUNKHBAATAR Badrakh	J	BHOSALE Rutuja S	
	Bye			1		BOPANNA Rohan Machanda (2)	
	Вуе			AMANMURADOVA Akgul SHIN Maksim		6-3 6-4	
	AMANMURADOVA Akgul		UZB		BHOSALE Rutuja S		
782	SHIN Maksim Bye			BUOMES : : :	BOPANNA Rohan Machanda (2) 6-2 6-4	LIANG En-shuo	O-LIM - 1-1
				BHOSALE Rutuja S BOPANNA Rohan Machanda (2)		HUANG Tsung-hao (9)	Gold Medal BHOSALE Rutuja S
217	BHOSALE Rutuja S BOPANNA Rohan Machanda	(2)	IND				BOPANNA Rohan Machanda
7							2-6 6-3 [10-4]

Ranking as of 18 SEP 2023.

Legend: wo

TENXDOUBLES-----

Walkover

---_75 1

Timing and Results provided by Bornan Report Created SAT 30 SEP 2023 15:31







杭州奥体中心网球中心

SAT 30 SEP 2023







Match Statistics

技术统计

	LIANG En-shuo/HUANG Tsung-hao(9)	6	3	[4]	
W	BHOSALE Rutuja S/BOPANNA Rohan M(2)	IND	2	6	[10]
	Match duration	33min	30min	10min	

HOC Tennis Centre CC

	LIANG E/H	HUANG T			E	BHOSALE R S/	BOPANNA R M	1
Set 1	1 Set 2	Match Tie-break	Total		Set 1	Set 2	Match Tie-break	Total
() 2	0	2	Total Aces	1	5	2	8
(0	0	0	Double Faults	0	1	0	1
31 (65%) 17/22 (77%)	6/7 (86%)	43/60 (72%)	1st Serve	10/20 (50%)	17/29 (59%)	5/7 (71%)	32/56 (57%)
20 (65%) 12/17 (71%)	3/6 (50%)	28/43 (65%)	Points Won on 1st Serve	6/10 (60%)	13/17 (77%)	5/5 (100%)	24/32 (75%)
1 (100%) 5/5 (100%)	1/1 (100%)	17/17 (100%)	2nd Serve	10/10 (100%)	11/12 (92%)	2/2 (100%)	23/24 (96%)
11 (64%) 2/5 (40%)	1/1 (100%)	10/17 (59%)	Points Won on 2nd Serve	4/10 (40%)	8/11 (73%)	2/2 (100%)	14/23 (61%)
31 (65%) 14/22 (64%)	4/7 (57%)	38/60 (63%)	Total Serve Points Won	10/20 (50%)	21/29 (72%)	7/7 (100%)	38/56 (68%)
10 (40%) 4/17 (24%)	0/5 (0%)	8/32 (25%)	Receiving 1st Points Won	7/20 (35%)	5/17 (29%)	3/6 (50%)	15/43 (35%)
10 (60%) 3/11 (27%)	0/2 (0%)	9/23 (39%)	Receiving 2nd Points Won	4/11 (36%)	3/5 (60%)	0/1 (0%)	7/17 (41%)
20 (50%) 8/29 (28%)	0/7 (0%)	18/56 (32%)	Receiving Points Won	11/31 (36%)	8/22 (36%)	3/7 (43%)	22/60 (37%)
1 (100%) 1/2 (50%)	0/0 (0)	2/3 (67%)	Break Points Saved	1/3 (33%)	0/0 (0)	0/0 (0)	1/3 (33%)
2/3 (67%	0/0 (0)	0/0 (0)	2/3 (67%)	Break Points Converted	0/1 (0%)	1/2 (50%)	0/0 (0)	1/3 (33%)
51 (59%) 22/51 (43%)	4/14 (29%)	56/116 (48%)	Total Points Won	21/51 (41%)	29/51 (57%)	10/14 (71%)	60/116 (52%)

Set 1	LIANG E/HUANG T	0	*1	2	*3	4	*5	5	*6
Set i	BHOSALE R S/BOPANNA R M	*1	1	*1	1	*1	1	*2	2

Set 2	LIANG E/HUANG T	0	*1	1	*2	2	*3	3	*3	
361.2	BHOSALE R S/BOPANNA R M	*1	1	*2	2	*3	3	*4	5	*6

Match Tie-break	LIANG E/HUANG T	*0	0	0	*1	*1	1	1	*2	*3		3	*4	*4	4
Watch He-break	BHOSALE R S/BOPANNA R M	1	*2	*3	3	4	*5	*6	6	6	*7	*8	8	9	*10

Legend:

W Winner * Server

Timing and Results provided by Bornan

Report Created SAT 30 SEP 2023 15:29



TENXDOUBLES-----FNL-000100--_73B 1





杭州奥体中心网球中心

FRI 29 SEP 2023







Match Statistics

技术统计

	EALA Alexandra/ALCANTARA Francis Casey(14) PHI	5	3
w	LIANG En-shuo/HUANG Tsung-hao(9) TPE	7	6
	Match duration: 1h37min	57min	40min

HOC Tennis Centre C1

EA	ALA Alexandra/	/ALCANTARA F.			LIANG E/H	IUANG T
Set 1	Set 2	Match Tie-break Total		Set 1	Set 2	Match Tie-break Total
4	0	4	Total Aces	3	1	4
2	1	3	Double Faults	0	0	0
33/54 (61%)	17/23 (74%)	50/77 (65%)	1st Serve	28/38 (74%)	18/31 (58%)	46/69 (67%)
20/33 (61%)	12/17 (71%)	32/50 (64%)	Points Won on 1st Serve	19/28 (68%)	16/18 (89%)	35/46 (76%)
19/21 (91%)	5/6 (83%)	24/27 (89%)	2nd Serve	10/10 (100%)	13/13 (100%)	23/23 (100%)
7/19 (37%)	2/5 (40%)	9/24 (38%)	Points Won on 2nd Serve	4/10 (40%)	6/13 (46%)	10/23 (44%)
27/54 (50%)	14/23 (61%)	41/77 (53%)	Total Serve Points Won	23/38 (61%)	22/31 (71%)	45/69 (65%)
9/28 (32%)	2/18 (11%)	11/46 (24%)	Receiving 1st Points Won	13/33 (39%)	5/17 (29%)	18/50 (36%)
6/10 (60%)	7/13 (54%)	13/23 (57%)	Receiving 2nd Points Won	12/19 (63%)	3/5 (60%)	15/24 (63%)
15/38 (40%)	9/31 (29%)	24/69 (35%)	Receiving Points Won	27/54 (50%)	9/23 (39%)	36/77 (47%)
7/10 (70%)	0/1 (0%)	7/11 (64%)	Break Points Saved	0/2 (0%)	3/3 (100%)	3/5 (60%)
2/2 (100%)	0/3 (0%)	2/5 (40%)	Break Points Converted	3/10 (30%)	1/1 (100%)	4/11 (36%)
42/92 (46%)	23/54 (43%)	65/146 (45%)	Total Points Won	50/92 (54%)	31/54 (57%)	81/146 (56%)

Set 1	EALA Alexandra/ALCANTARA F.	0	*1	1	*1	2	*3	4	*4	4	*5	5	*5
Set 1	LIANG E/HUANG T	*1	1	*2	3			*3	4	*5	5	*6	7

Set 2	EALA Alexandra/ALCANTARA F.	0	*1	1	*2	2	*2	2	*3	
Set 2	LIANG E/HUANG T	*1	1	*2	2	*3	4	*5	5	*6

Legend:

W Winner * Server

Timing and Results provided by Bornan

Report Created FRI 29 SEP 2023 12:51



TENXDOUBLES-----SFNL000100--_73B 1



HOC Tennis Centre 杭州奥体中心网球中心



加州关本中心网络中心

FRI 29 SEP 2023







Match Statistics

技术统计

	CHAN Hao-ching/HSU Yu-hsiou(3)	TPE	1	6	[4]
W	BHOSALE Rutuja S/BOPANNA Rohan M(2)	IND	6	3	[10]
	Match duration	: 1h12min	28min	35min	8min

HOC Tennis Centre C1

	CHAN H	/HSU Y			Е	BHOSALE R S/I	BOPANNA R M	1
Set 1	Set 2	Match Tie-break	Total		Set 1	Set 2	Match Tie-break	Total
0	0	0	0	Total Aces	0	1	1	2
0	0	0	0	Double Faults	1	1	0	2
19/28 (68%)	13/18 (72%)	5/7 (71%)	37/53 (70%)	1st Serve	10/17 (59%)	21/34 (62%)	6/7 (86%)	37/58 (64%)
8/19 (42%)	12/13 (92%)	3/5 (60%)	23/37 (62%)	Points Won on 1st Serve	9/10 (90%)	11/21 (52%)	6/6 (100%)	26/37 (70%)
9/9 (100%)	5/5 (100%)	2/2 (100%)	16/16 (100%)	2nd Serve	6/7 (86%)	12/13 (92%)	1/1 (100%)	19/21 (91%)
4/9 (44%)	4/5 (80%)	1/2 (50%)	9/16 (56%)	Points Won on 2nd Serve	3/6 (50%)	7/12 (58%)	1/1 (100%)	11/19 (58%)
12/28 (43%)	16/18 (89%)	4/7 (57%)	32/53 (60%)	Total Serve Points Won	12/17 (71%)	18/34 (53%)	7/7 (100%)	37/58 (64%)
1/10 (10%)	10/21 (48%)	0/6 (0%)	11/37 (30%)	Receiving 1st Points Won	11/19 (58%)	1/13 (8%)	2/5 (40%)	14/37 (38%)
3/6 (50%)	5/12 (42%)	0/1 (0%)	8/19 (42%)	Receiving 2nd Points Won	5/9 (56%)	1/5 (20%)	1/2 (50%)	7/16 (44%)
5/17 (29%)	16/34 (47%)	0/7 (0%)	21/58 (36%)	Receiving Points Won	16/28 (57%)	2/18 (11%)	3/7 (43%)	21/53 (40%)
0/3 (0%)	0/0 (0)	0/0 (0)	0/3 (0%)	Break Points Saved	0/0 (0)	5/7 (71%)	0/0 (0)	5/7 (71%)
0/0 (0)	2/7 (29%)	0/0 (0)	2/7 (29%)	Break Points Converted	3/3 (100%)	0/0 (0)	0/0 (0)	3/3 (100%)
17/45 (38%)	32/52 (62%)	4/14 (29%)	53/111 (48%)	Total Points Won	28/45 (62%)	20/52 (39%)	10/14 (71%)	58/111 (52%)

Set 1	CHAN H/HSU Y	*1	1	*1	1	*1	1	*1
Set i	BHOSALE R S/BOPANNA R M	0	*1	2	*3		*5	6

Set 2	CHAN H/HSU Y	0	*1	1	*2	2	*3	4	*5	6	i
Set 2	BHOSALE R S/BOPANNA R M	*1	1	*2	2	*3	3			*3	

Match Tie-break	CHAN H/HSU Y	*1	1	1	*1	*2	2	2	*2	*2	2	2	*3	*4	4
Watch He-break	BHOSALE R S/BOPANNA R M	0	*1	*2	3	3	*4	*5	6	7	*8	*9	9	9	*10

Legend:

W Winner * Server

Timing and Results provided by Bornan

Report Created FRI 29 SEP 2023 14:47



TENXDOUBLES-----SFNL000200--_73B 1





杭州奥体中心网球中心

THU 28 SEP 2023







Match Statistics

技术统计

W	EALA Alexandra/ALCANTARA Francis Casey(14)	PHI	6	6
	KUMKHUM Luksika/JONES Maximus P(11)	THA	4	4
	Match duration:	1h19min	37min	42min

HOC Tennis Centre C2

EALA Alexandra/ALCANTARA F.	KUMKHU	M L/JONES M P
t 1 Set 2 Match Total Tie-break	Set 1 Se	2 Match Total Tie-break
4 2 6 Total Aces	0	1 1
3 1 4 Double Faults	1	1 2
%) 22/36 (61%) 42/70 (60%) 1st Serve	18/27 (67%) 20/32 (639	%) 38/59 (64%)
%) 12/22 (55%) 25/42 (60%) Points Won on 1st Serve	9/18 (50%) 13/20 (659	%) 22/38 (58%)
%) 13/14 (93%) 24/28 (86%) 2nd Serve	8/9 (89%) 11/12 (929	%) 19/21 (91%)
%) 9/13 (69%) 15/24 (63%) Points Won on 2nd Serve	3/8 (38%) 5/11 (469	%) 8/19 (42%)
%) 21/36 (58%) 40/70 (57%) Total Serve Points Won	12/27 (44%) 18/32 (569	%) 30/59 (51%)
%) 7/20 (35%) 16/38 (42%) Receiving 1st Points Wor	7/20 (35%) 10/22 (469	%) 17/42 (41%)
%) 6/11 (55%) 11/19 (58%) Receiving 2nd Points Wo	5/11 (46%) 4/13 (319	%) 9/24 (38%)
%) 14/32 (44%) 29/59 (49%) Receiving Points Won	15/34 (44%) 15/36 (429	%) 30/70 (43%)
%) 2/3 (67%) 5/8 (63%) Break Points Saved	0/3 (0%) 3/5 (60°	%) 3/8 (38%)
%) 2/5 (40%) 5/8 (63%) Break Points Converted	2/5 (40%) 1/3 (339	%) 3/8 (38%)
%) 35/68 (52%) 69/129 (54%) Total Points Won	27/61 (44%) 33/68 (499	%) 60/129 (47%)

Set 1	EALA Alexandra/ALCANTARA F.	1	*1	1	*2	2	*3	4	*4	5	*6
Jet 1	KUMKHUM L/JONES M P	*0	1	*2	2	*3	3	*3	4	*4	4
Set 2	EALA Alexandra/ALCANTARA F.	1	*2	2	*2	2	*3	4	*5	5	*6
Set 2	KUMKHUM L/JONES M P	*0	0	*1	2	*3	3	*3	3	*4	4

Legend:

W Winner * Server

Timing and Results provided by Bornan







杭州奥体中心网球中心

THU 28 SEP 2023







Match Statistics

技术统计

	HAN Na Lae/CHUNG Yun Seong(4)	KOR	5	7	[4]
W	LIANG En-shuo/HUANG Tsung-hao(9)	TPE	7	5	[10]
	Match duration	: 1h42min	41min	50min	10min

HOC Tennis Centre C2

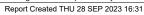
	HAN Na Lae/C	HUNG Yun S				LIANG E/H	HUANG T	
Set 1	Set 2	Match Tie-break	Total		Set 1	Set 2	Match Tie-break	Total
0	0	0	0	Total Aces	1	1	0	2
5	2	0	7	Double Faults	1	3	0	4
16/36 (44%)	28/42 (67%)	5/7 (71%)	49/85 (58%)	1st Serve	25/35 (71%)	22/37 (60%)	4/7 (57%)	51/79 (65%)
10/16 (63%)	20/28 (71%)	1/5 (20%)	31/49 (63%)	Points Won on 1st Serve	14/25 (56%)	14/22 (64%)	4/4 (100%)	32/51 (63%)
15/20 (75%)	12/14 (86%)	2/2 (100%)	29/36 (81%)	2nd Serve	9/10 (90%)	12/15 (80%)	3/3 (100%)	24/28 (86%)
8/15 (53%)	4/12 (33%)	1/2 (50%)	13/29 (45%)	Points Won on 2nd Serve	6/9 (67%)	3/12 (25%)	1/3 (33%)	10/24 (42%)
18/36 (50%)	24/42 (57%)	2/7 (29%)	44/85 (52%)	Total Serve Points Won	20/35 (57%)	17/37 (46%)	5/7 (71%)	42/79 (53%)
11/25 (44%)	8/22 (36%)	0/4 (0%)	19/51 (37%)	Receiving 1st Points Won	6/16 (38%)	8/28 (29%)	4/5 (80%)	18/49 (37%)
3/9 (33%)	9/12 (75%)	2/3 (67%)	14/24 (58%)	Receiving 2nd Points Won	7/15 (47%)	8/12 (67%)	1/2 (50%)	16/29 (55%)
15/35 (43%)	20/37 (54%)	2/7 (29%)	37/79 (47%)	Receiving Points Won	18/36 (50%)	18/42 (43%)	5/7 (71%)	41/85 (48%)
1/4 (25%)	2/4 (50%)	0/0 (0)	3/8 (38%)	Break Points Saved	1/3 (33%)	4/7 (57%)	0/0 (0)	5/10 (50%)
2/3 (67%)	3/7 (43%)	0/0 (0)	5/10 (50%)	Break Points Converted	3/4 (75%)	2/4 (50%)	0/0 (0)	5/8 (63%)
33/71 (47%)	44/79 (56%)	4/14 (29%)	81/164 (49%)	Total Points Won	38/71 (54%)	35/79 (44%)	10/14 (71%)	83/164 (51%)

Set 1	HAN Na Lae/CHUNG Yun S	1	*1	2	*2	2	*3	3	*4	4	*5	5	*5		
Set i	LIANG E/HUANG T	*0	1	*1	2	*3	3	*4	4	*5	5	*6	7		
Set 2	HAN Na Lae/CHUNG Yun S	0	*0	1	*2	2	*3	4	*5	5	*5	6	*7		
Set 2	LIANG E/HUANG T	*1	2	*2	2	*3	3	*3	3	*4	5	*5	5		
		-		-	-	-	-				-				
Match Tie-break	HAN Na Lae/CHUNG Yun S	0	*0	*0	1	1	*2	*3	3	4	*4	*4	4	4	*4
Watch He-break	LIANG E/HUANG T	*1	2	3	*3	*4	4	4	*5	*5	6	7	*8	*9	10

Legend:

W Winner * Server

Timing and Results provided by Bornan





TENXDOUBLES-----QFNL000200--_73B 1





杭州奥体中心网球中心

THU 28 SEP 2023







Match Statistics

技术统计

	SUTJIADI Aldila/RUNGKAT C B(5)	INA	4	5
w	CHAN Hao-ching/HSU Yu-hsiou(3)	TPE	6	7
	Match duration: 1	h27min	40min	46min

HOC Tennis Centre C1

	SUTJIADI A/RU	JNGKAT C B			CHAN H	HSU Y
Set 1	Set 2	Match Total Tie-break		Set 1	Set 2	Match Tie-break Tota
0	0	0	Total Aces	0	1	
0	0	0	Double Faults	1	1	
28/35 (80%)	28/40 (70%)	56/75 (75%)	1st Serve	21/31 (68%)	20/31 (65%)	41/62 (66%
16/28 (57%)	13/28 (46%)	29/56 (52%)	Points Won on 1st Serve	14/21 (67%)	17/20 (85%)	31/41 (76%
7/7 (100%)	12/12 (100%)	19/19 (100%)	2nd Serve	9/10 (90%)	10/11 (91%)	19/21 (91%
4/7 (57%)	8/12 (67%)	12/19 (63%)	Points Won on 2nd Serve	6/9 (67%)	3/10 (30%)	9/19 (47%
20/35 (57%)	21/40 (53%)	41/75 (55%)	Total Serve Points Won	20/31 (65%)	20/31 (65%)	40/62 (65%
7/21 (33%)	3/20 (15%)	10/41 (24%)	Receiving 1st Points Won	12/28 (43%)	15/28 (54%)	27/56 (48%
3/9 (33%)	7/10 (70%)	10/19 (53%)	Receiving 2nd Points Won	3/7 (43%)	4/12 (33%)	7/19 (37%
11/31 (36%)	11/31 (36%)	22/62 (36%)	Receiving Points Won	15/35 (43%)	19/40 (48%)	34/75 (45%
3/5 (60%)	1/4 (25%)	4/9 (44%)	Break Points Saved	0/1 (0%)	0/2 (0%)	0/3 (0%
1/1 (100%)	2/2 (100%)	3/3 (100%)	Break Points Converted	2/5 (40%)	3/4 (75%)	5/9 (56%
31/66 (47%)	32/71 (45%)	63/137 (46%)	Total Points Won	35/66 (53%)	39/71 (55%)	74/137 (54%

Set 1	SUTJIADI A/RUNGKAT C B	0	*0	1	*2	*3	3	*4	4	*4
Set i	CHAN H/HSU Y	*1	2	*2	2		*4	4	*5	6

Set 2	SUTJIADI A/RUNGKAT C B	1	*2	2	*2	2	*2	3	*4	4	*5	5	*5
Set 2	CHAN H/HSU Y	*0	0	*1	2	*3	4	*4	4	*5	5	*6	7

Legend:

W Winner * Server

Timing and Results provided by Bornan

Report Created THU 28 SEP 2023 18:42



TENXDOUBLES-----QFNL000300--_73B 1





杭州奥体中心网球中心

Tennis 网球 Mixed Doubles 混合双打 Quarterfinals 1/4决赛





THU 28 SEP 2023

Match Statistics

技术统计

	KULAMBAYEVA Z/LOMAKIN Grigoriy(8)	KAZ	5	3
w	BHOSALE Rutuja S/BOPANNA Rohan M(2)	IND	7	6
	Match duration:	1h24min	59min	25min

HOC Tennis Centre CC

ı	KULAMBAYEV	A/LOMAKIN G		E	BHOSALE R S/E	BOPANNA R M	
Set 1	Set 2	Match Tie-break Total		Set 1	Set 2	Match Tie-break	Total
2	1	3	Total Aces	3	3		6
2	0	2	Double Faults	0	0		0
38/50 (76%)	14/19 (74%)	52/69 (75%)	1st Serve	30/40 (75%)	14/20 (70%)	44/60 (73%)
21/38 (55%)	10/14 (71%)	31/52 (60%)	Points Won on 1st Serve	19/30 (63%)	14/14 (100%)	33/44 (75%)
10/12 (83%)	5/5 (100%)	15/17 (88%)	2nd Serve	10/10 (100%)	6/6 (100%)	16/16 (1	100%)
6/10 (60%)	4/5 (80%)	10/15 (67%)	Points Won on 2nd Serve	7/10 (70%)	6/6 (100%)	13/16 (81%)
27/50 (54%)	14/19 (74%)	41/69 (59%)	Total Serve Points Won	26/40 (65%)	20/20 (100%)	46/60 (77%)
11/30 (37%)	0/14 (0%)	11/44 (25%)	Receiving 1st Points Won	17/38 (45%)	4/14 (29%)	21/52 (40%)
3/10 (30%)	0/6 (0%)	3/16 (19%)	Receiving 2nd Points Won	4/10 (40%)	1/5 (20%)	5/15 ((33%)
14/40 (35%)	0/20 (0%)	14/60 (23%)	Receiving Points Won	23/50 (46%)	5/19 (26%)	28/69 (41%)
3/5 (60%)	0/1 (0%)	3/6 (50%)	Break Points Saved	4/5 (80%)	0/0 (0)	4/5 ((80%)
1/5 (20%)	0/0 (0)	1/5 (20%)	Break Points Converted	2/5 (40%)	1/1 (100%)	3/6 ((50%)
41/90 (46%)	14/39 (36%)	55/129 (43%)	Total Points Won	49/90 (54%)	25/39 (64%)	74/129	(57%)

Set 1	KULAMBAYEVA/LOMAKIN G	0	*1	2	*2	2	*3	3		4	*5	5	*5
Set i	BHOSALE R S/BOPANNA R M	*1	1	*1	2	*3	3	*4	4	*5	5	*6	7

_											
	Set 2	KULAMBAYEVA/LOMAKIN G	0	*1	1	*1	1	*2	2	*3	3
1	Set 2	BHOSALE R S/BOPANNA R M	*1	1	*2	3	*4	4	*5	5	*6

Legend:

W Winner * Server

Timing and Results provided by Bornan

Report Created THU 28 SEP 2023 20:04



TENXDOUBLES-----QFNL000400--_73B 1





杭州奥体中心网球中心

WED 27 SEP 2023







Match Statistics

技术统计

	RAINA Ankita R/BHAMBRI Yuki(1)	IND	4	6	[8]		
W	EALA Alex/ALCANTARA Francis Casey(14)	PHI	6	4	[10]		
	Match duration	n: 1h52min	40min	59min	12min		

HOC Tennis Centre C2


RAINA A R/BHAMBRI Y						EALA Alex/AL	CANTARA F.	
Set 1	Set 2	Match Tie-break	Total		Set 1	Set 2	Match Tie-break	Total
1	2	0	3	Total Aces	0	1	0	1
1	0	0	1	Double Faults	0	4	0	4
24/32 (75%)	26/34 (77%)	9/9 (100%)	59/75 (79%)	1st Serve	17/26 (65%)	34/52 (65%)	6/9 (67%)	57/87 (66%)
12/24 (50%)	13/26 (50%)	3/9 (33%)	28/59 (48%)	Points Won on 1st Serve	11/17 (65%)	19/34 (56%)	3/6 (50%)	33/57 (58%)
7/8 (88%)	8/8 (100%)	0/0 (0)	15/16 (94%)	2nd Serve	9/9 (100%)	14/18 (78%)	3/3 (100%)	26/30 (87%)
2/7 (29%)	6/8 (75%)	0/0 (0)	8/15 (53%)	Points Won on 2nd Serve	4/9 (44%)	4/14 (29%)	1/3 (33%)	9/26 (35%)
14/32 (44%)	19/34 (56%)	3/9 (33%)	36/75 (48%)	Total Serve Points Won	15/26 (58%)	23/52 (44%)	4/9 (44%)	42/87 (48%)
6/17 (35%)	15/34 (44%)	3/6 (50%)	24/57 (42%)	Receiving 1st Points Won	12/24 (50%)	13/26 (50%)	6/9 (67%)	31/59 (53%)
5/9 (56%)	10/14 (71%)	2/3 (67%)	17/26 (65%)	Receiving 2nd Points Won	5/7 (71%)	2/8 (25%)	0/0 (0)	7/15 (47%)
11/26 (42%)	29/52 (56%)	5/9 (56%)	45/87 (52%)	Receiving Points Won	18/32 (56%)	15/34 (44%)	6/9 (67%)	39/75 (52%)
1/4 (25%)	5/7 (71%)	0/0 (0)	6/11 (55%)	Break Points Saved	1/3 (33%)	8/11 (73%)	0/0 (0)	9/14 (64%)
2/3 (67%)	3/11 (27%)	0/0 (0)	5/14 (36%)	Break Points Converted	3/4 (75%)	2/7 (29%)	0/0 (0)	5/11 (46%)
25/58 (43%)	48/86 (56%)	8/18 (44%)	81/162 (50%)	Total Points Won	33/58 (57%)	38/86 (44%)	10/18 (56%)	81/162 (50%)

0.14	RAINA A R/BHAMBRI Y	*1	1	*1	2	*2	2	*2	3	*4	4							
Set 1	EALA Alex/ALCANTARA F.	0	*1	2	*2	3	*4	5	*5	5	*6							
Set 2	RAINA A R/BHAMBRI Y	*1	1	*2	3	*3	3	*3	4	*5	6							
Set 2	EALA Alex/ALCANTARA F.	0	*1	1	*1	2	*3	4	*4	4	*4							
Match Tie breek	RAINA A R/BHAMBRI Y	*0	1	2	*2	*3	4	4	*5	*6	6	7	*7	*7	8	8	*8	*8 8
Match Tie-break	EALA Alex/ALCANTARA F.	1	*1	*1	2	2	*2	*3	3	3	*4	*4	5	6	*6	*7	8	9 *10

Legend:

W Winner * Server

Timing and Results provided by Bornan





TENXDOUBLES-----8FNL000100--_73B 1





杭州奥体中心网球中心

WED 27 SEP 2023







Match Statistics

技术统计

W	KUMKHUM Luksika/JONES Maximus P(11)	THA	6	2	[10]
	KOBORI Momoko/UESUGI Kaito(6)	JPN	2	6	[7]
	Match duration	: 1h17min	31min	35min	10min

HOC Tennis Centre C3

	KUMKHUM L/JONES M P					KOBOBI MI	HESHOLK	
	KUWKHUW L	JUNES M P				KOBORI M/	UESUGI K	
Set 1	Set 2	Match Tie-break	Total		Set 1	Set 2	Match Tie-break	Total
0	0	0	0	Total Aces	0	0	0	0
0	2	0	2	Double Faults	0	0	1	1
13/21 (62%)	29/39 (74%)	7/9 (78%)	49/69 (71%)	1st Serve	15/23 (65%)	15/23 (65%)	5/8 (63%)	35/54 (65%)
9/13 (69%)	15/29 (52%)	6/7 (86%)	30/49 (61%)	Points Won on 1st Serve	6/15 (40%)	14/15 (93%)	5/5 (100%)	25/35 (71%)
8/8 (100%)	8/10 (80%)	2/2 (100%)	18/20 (90%)	2nd Serve	8/8 (100%)	8/8 (100%)	2/3 (67%)	18/19 (95%)
6/8 (75%)	5/8 (63%)	1/2 (50%)	12/18 (67%)	Points Won on 2nd Serve	3/8 (38%)	3/8 (38%)	0/2 (0%)	6/18 (33%)
15/21 (71%)	20/39 (51%)	7/9 (78%)	42/69 (61%)	Total Serve Points Won	9/23 (39%)	17/23 (74%)	5/8 (63%)	31/54 (57%)
9/15 (60%)	1/15 (7%)	0/5 (0%)	10/35 (29%)	Receiving 1st Points Won	4/13 (31%)	14/29 (48%)	1/7 (14%)	19/49 (39%)
5/8 (63%)	5/8 (63%)	2/2 (100%)	12/18 (67%)	Receiving 2nd Points Won	2/8 (25%)	3/8 (38%)	1/2 (50%)	6/18 (33%)
14/23 (61%)	6/23 (26%)	3/8 (38%)	23/54 (43%)	Receiving Points Won	6/21 (29%)	19/39 (49%)	2/9 (22%)	27/69 (39%)
1/2 (50%)	8/10 (80%)	0/0 (0)	9/12 (75%)	Break Points Saved	2/5 (40%)	0/0 (0)	0/0 (0)	2/5 (40%)
3/5 (60%)	0/0 (0)	0/0 (0)	3/5 (60%)	Break Points Converted	1/2 (50%)	2/10 (20%)	0/0 (0)	3/12 (25%)
29/44 (66%)	26/62 (42%)	10/17 (59%)	65/123 (53%)	Total Points Won	15/44 (34%)	36/62 (58%)	7/17 (41%)	58/123 (47%)

	Set 1	KUMKHUM L/JONES M P	*1	2	*2	3	*4	4	*5	6									
	Set 1	KOBORI M/UESUGI K	0	*0	1	*1	1	*2	2	*2									
	Set 2	KUMKHUM L/JONES M P	*1	1	*1	1	*2	2	*2	2									
	Set 2	KOBORI M/UESUGI K	0	*1	2	*3	3	*4	5	*6									
Г	Match Tie-break	KUMKHUM L/JONES M P	*1	1	2	*3	*4	4	4	*5	*5	6	6	*7	*7	8	8	*9	*10
Ľ	Match He-break	KOBORI M/UESUGI K	0	*1	*1	1	1	*2	*3	3	4	*4	*5	5	6	*6	*7	7	

Legend:

W Winner * Server

Timing and Results provided by Bornan





TENXDOUBLES-----8FNL000200--_73B 1



Page 1/1



杭州奥体中心网球中心

WED 27 SEP 2023







Match Statistics

技术统计

W	HAN Na Lae/CHUNG Yun Seong(4)	KOR	6	6
	ROMPIES Jessy P/SUSANTO David A(16)	INA	1	2
	Match dui	ration: 55min	25min	30min

HOC Tennis Centre C2

		HAN Na Lae/C	HUNG Yun S				ROMPIES J P/S	SUSANTO D A	
	Set 1	Set 2	Match Tie-break	Total		Set 1	Set 2	Match Tie-break	Total
	3	1		4	Total Aces	0	1		1
	1	1		2	Double Faults	0	0		0
12/21	(57%)	14/21 (67%)		26/42 (62%)	1st Serve	11/15 (73%)	21/32 (66%)		32/47 (68%)
11/12	(92%)	10/14 (71%)		21/26 (81%)	Points Won on 1st Serve	6/11 (55%)	7/21 (33%)		13/32 (41%)
8/9	(89%)	6/7 (86%)		14/16 (88%)	2nd Serve	4/4 (100%)	11/11 (100%)		15/15 (100%)
5/8	(63%)	4/6 (67%)		9/14 (64%)	Points Won on 2nd Serve	1/4 (25%)	7/11 (64%)		8/15 (53%)
16/21	(76%)	14/21 (67%)		30/42 (71%)	Total Serve Points Won	7/15 (47%)	14/32 (44%)		21/47 (45%)
5/11	(46%)	14/21 (67%)		19/32 (59%)	Receiving 1st Points Won	1/12 (8%)	4/14 (29%)		5/26 (19%)
3/4	(75%)	4/11 (36%)		7/15 (47%)	Receiving 2nd Points Won	3/8 (38%)	2/6 (33%)		5/14 (36%)
8/15	(53%)	18/32 (56%)		26/47 (55%)	Receiving Points Won	5/21 (24%)	7/21 (33%)		12/42 (29%)
	0/0 (0)	1/2 (50%)		1/2 (50%)	Break Points Saved	0/2 (0%)	5/8 (63%)		5/10 (50%)
2/2 (100%)	3/8 (38%)		5/10 (50%)	Break Points Converted	0/0 (0)	1/2 (50%)		1/2 (50%)
24/36	(67%)	32/53 (60%)		56/89 (63%)	Total Points Won	12/36 (33%)	21/53 (40%)		33/89 (37%)

Set 1	HAN Na Lae/CHUNG Yun S	*1	2	*3	4	*5	5	*6
Set i	ROMPIES J P/SUSANTO D A	0	*0	0	*0	0	*1	1

_									
Г	Sot 2	HAN Na Lae/CHUNG Yun S	0	*1	2	*2	3	5	*6
1	Set 2	ROMPIES J P/SUSANTO D A	*1	1	*1	2	*2	*2	2

Legend:

W Winner * Server

Timing and Results provided by Bornan

Report Created WED 27 SEP 2023 18:32



TENXDOUBLES-----8FNL000300--_73B 1





杭州奥体中心网球中心

WED 27 SEP 2023







Match Statistics

技术统计

W	LIANG En-shuo/HUANG Tsung-hao(9)	TPE	6	6(8)	[10]
	ZHU Lin/BU Yunchaokete(7)	CHN	3	7	[7]
	Match dur	ation: 2h3min	33min	1h13min	15min

HOC Tennis Centre C1

	LIANG E/H	HUANG T				ZHU Lir	n/BU Y	
Set 1	Set 2	Match Tie-break	Total		Set 1	Set 2	Match Tie-break	Total
2	4	0	6	Total Aces	0	2	0	2
1	3	0	4	Double Faults	0	1	0	1
24/30 (80%)	36/55 (66%)	4/9 (44%)	64/94 (68%)	1st Serve	22/28 (79%)	37/55 (67%)	3/8 (38%)	62/91 (68%)
16/24 (67%)	27/36 (75%)	1/4 (25%)	44/64 (69%)	Points Won on 1st Serve	15/22 (68%)	24/37 (65%)	2/3 (67%)	41/62 (66%)
5/6 (83%)	16/19 (84%)	5/5 (100%)	26/30 (87%)	2nd Serve	6/6 (100%)	17/18 (94%)	5/5 (100%)	28/29 (97%)
5/5 (100%)	6/16 (38%)	5/5 (100%)	16/26 (62%)	Points Won on 2nd Serve	2/6 (33%)	9/17 (53%)	2/5 (40%)	13/28 (46%)
21/30 (70%)	33/55 (60%)	6/9 (67%)	60/94 (64%)	Total Serve Points Won	17/28 (61%)	33/55 (60%)	4/8 (50%)	54/91 (59%)
7/22 (32%)	13/37 (35%)	1/3 (33%)	21/62 (34%)	Receiving 1st Points Won	8/24 (33%)	9/36 (25%)	3/4 (75%)	20/64 (31%)
4/6 (67%)	8/17 (47%)	3/5 (60%)	15/28 (54%)	Receiving 2nd Points Won	0/5 (0%)	10/16 (63%)	0/5 (0%)	10/26 (39%)
11/28 (39%)	22/55 (40%)	4/8 (50%)	37/91 (41%)	Receiving Points Won	9/30 (30%)	22/55 (40%)	3/9 (33%)	34/94 (36%)
1/1 (100%)	6/7 (86%)	0/0 (0)	7/8 (88%)	Break Points Saved	1/2 (50%)	6/7 (86%)	0/0 (0)	7/9 (78%)
1/2 (50%)	1/7 (14%)	0/0 (0)	2/9 (22%)	Break Points Converted	0/1 (0%)	1/7 (14%)	0/0 (0)	1/8 (13%)
32/58 (55%)	55/110 (50%)	10/17 (59%)	97/185 (52%)	Total Points Won	26/58 (45%)	55/110 (50%)	7/17 (41%)	88/185 (48%)

Set 4	LIANG E/HUANG T	*1	2	*3	3	*4	4	*5	5	*6								
Set 1	ZHU Lin/BU Y	0	*0	0	*1	1	*2	2	*3	3								
Set 2	LIANG E/HUANG T	0	*1	1	*2	2	*3	3	*4	4	*5	6	*6	6(8)				
Set 2	ZHU Lin/BU Y	*1	1	*2	2	*3	3	*4	4	*5	5	*5	6	7				
	•							-			-							
Match Tie breek	LIANG E/HUANG T	*1	1	1	*1	*2	3	4	*5	*6	7	8	*8	*8	8	8	*9	*10
Match Tie-break	ZHU Lin/BU Y	0	*1	*2	3	3	*3	*3	3	3	*3	*3	4	5	*6	*7	7	7

Legend:

W Winner Server

Timing and Results provided by Bornan



Page 1/1



TENXDOUBLES-----8FNL000400--_73B 1



杭州奥体中心网球中心

WED 27 SEP 2023







Match Statistics

技术统计

W	SUTJIADI Aldila/RUNGKAT C B(5)	INA	6	5	[10]
	PLIPUECH Peangtarn/ISARO Pruchya(10)	THA	2	7	[5]
	Match duration	n: 1h37min	31min	47min	18min

HOC Tennis Centre C4

	SUTJIADI A/R	UNGKAT C B				PLIPUECH	P/ISARO P	
Set 1	Set 2	Match Tie-break	Total		Set 1	Set 2	Match Tie-break	Total
0	1	0	1	Total Aces	1	2	0	3
0	0	0	0	Double Faults	1	0	0	1
20/25 (80%)	27/34 (79%)	5/7 (71%)	52/66 (79%)	1st Serve	14/20 (70%)	29/40 (73%)	5/8 (63%)	48/68 (71%)
12/20 (60%)	15/27 (56%)	2/5 (40%)	29/52 (56%)	Points Won on 1st Serve	4/14 (29%)	17/29 (59%)	1/5 (20%)	22/48 (46%)
5/5 (100%)	7/7 (100%)	2/2 (100%)	14/14 (100%)	2nd Serve	5/6 (83%)	11/11 (100%)	3/3 (100%)	19/20 (95%)
3/5 (60%)	3/7 (43%)	1/2 (50%)	7/14 (50%)	Points Won on 2nd Serve	3/5 (60%)	5/11 (46%)	0/3 (0%)	8/19 (42%)
15/25 (60%)	18/34 (53%)	3/7 (43%)	36/66 (55%)	Total Serve Points Won	7/20 (35%)	22/40 (55%)	1/8 (13%)	30/68 (44%)
10/14 (71%)	12/29 (41%)	4/5 (80%)	26/48 (54%)	Receiving 1st Points Won	8/20 (40%)	12/27 (44%)	3/5 (60%)	23/52 (44%)
2/5 (40%)	6/11 (55%)	3/3 (100%)	11/19 (58%)	Receiving 2nd Points Won	2/5 (40%)	4/7 (57%)	1/2 (50%)	7/14 (50%)
13/20 (65%)	18/40 (45%)	7/8 (88%)	38/68 (56%)	Receiving Points Won	10/25 (40%)	16/34 (47%)	4/7 (57%)	30/66 (46%)
1/2 (50%)	1/4 (25%)	0/0 (0)	2/6 (33%)	Break Points Saved	2/5 (40%)	1/3 (33%)	0/0 (0)	3/8 (38%)
3/5 (60%)	2/3 (67%)	0/0 (0)	5/8 (63%)	Break Points Converted	1/2 (50%)	3/4 (75%)	0/0 (0)	4/6 (67%)
28/45 (62%)	36/74 (49%)	10/15 (67%)	74/134 (55%)	Total Points Won	17/45 (38%)	38/74 (51%)	5/15 (33%)	60/134 (45%)

Γ	Set 1	SUTJIADI A/RUNGKAT C B	*0	1	*2	3	*4	4	*5	6
	Set i	PLIPUECH P/ISARO P	1	*1	1	*1	1	*2	2	*2

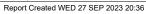
Set 2	SUTJIADI A/RUNGKAT C B	*1	2	*2	2	*3	3	*3		*5	5	*5	
Set 2	PLIPUECH P/ISARO P	0	*0	1	*2	2	*3	4	*4	4	*5	6	*7

Match Tie-break	SUTJIADI A/RUNGKAT C B	*1	2	3	*3	*4	5	6	*6	*6	7	8	*8	*9	9	10
Match Tie-break	PLIPUECH P/ISARO P	0	*0	*0	1	1	*1	*1	2	3	*3	*3	4	4	*5	*5

Legend:

W Winner * Server

Timing and Results provided by Bornan





TENXDOUBLES-----8FNL000500--_73B 1





杭州奥体中心网球中心





第三轮





Match Statistics

技术统计

	CHONG Eudice Wong/WONG Chak Lam C(15)	HKG	2	4
w	CHAN Hao-ching/HSU Yu-hsiou(3)	TPE	6	6
	Match durat	ion: 58min	27min	31min

HOC Tennis Centre C5

			1			
	CHONG E W/V	WONG C L C			CHAN H	/HSU Y
Set 1	Set 2	Match Tie-break Total		Set 1	Set 2	Match Tie-break Total
2	2	4	Total Aces	2	2	4
1	2	3	Double Faults	0	0	0
17/24 (71%)	20/27 (74%)	37/51 (73%)	1st Serve	12/20 (60%)	27/31 (87%)	39/51 (77%)
10/17 (59%)	13/20 (65%)	23/37 (62%)	Points Won on 1st Serve	10/12 (83%)	17/27 (63%)	27/39 (69%)
6/7 (86%)	5/7 (71%)	11/14 (79%)	2nd Serve	8/8 (100%)	4/4 (100%)	12/12 (100%)
2/6 (33%)	1/5 (20%)	3/11 (27%)	Points Won on 2nd Serve	6/8 (75%)	1/4 (25%)	7/12 (58%)
12/24 (50%)	14/27 (52%)	26/51 (51%)	Total Serve Points Won	16/20 (80%)	18/31 (58%)	34/51 (67%)
2/12 (17%)	10/27 (37%)	12/39 (31%)	Receiving 1st Points Won	7/17 (41%)	7/20 (35%)	14/37 (38%)
2/8 (25%)	3/4 (75%)	5/12 (42%)	Receiving 2nd Points Won	4/6 (67%)	4/5 (80%)	8/11 (73%)
4/20 (20%)	13/31 (42%)	17/51 (33%)	Receiving Points Won	12/24 (50%)	13/27 (48%)	25/51 (49%)
1/3 (33%)	0/2 (0%)	1/5 (20%)	Break Points Saved	0/0 (0)	2/3 (67%)	2/3 (67%)
0/0 (0)	1/3 (33%)	1/3 (33%)	Break Points Converted	2/3 (67%)	2/2 (100%)	4/5 (80%)
16/44 (36%)	27/58 (47%)	43/102 (42%)	Total Points Won	28/44 (64%)	31/58 (53%)	59/102 (58%)

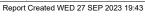
Set 1	CHONG E W/WONG C L C	*1	1	*1	1	*2	2	*2	2
	CHAN H/HSU Y	0	*1	2	*3	3	*4	5	*6

Set 2	CHONG E W/WONG C L C	*0	0	*0	1	*2	2	*3	3	*4	4
	CHAN H/HSU Y	1	*2	3	*3			4	*5	5	*6

Legend:

W Winner Server

Timing and Results provided by Bornan











杭州奥体中心网球中心







WED 27 SEP 2023

Match Statistics

技术统计

W	KULAMBAYEVA Z/LOMAKIN Grig	oriy(8) KAZ	6	6
	TUKHTAEVA Sumaya/ISROILOV B	TJK	0	1
		Match duration: 32min	16min	16min

HOC Tennis Centre C4

	KULAMBAYEV	MBAYEVA/LOMAKIN G			TUKHTAEVA S	/ISROILOV B	
Set 1	Set 2	Set 2 Match Tie-break Total		Set 1	Set 2	Match Tie-break	Total
2	0	0 2	Total Aces	0	0		0
1	0	0 1	Double Faults	1	2		3
11/16 (69%)	9/12 (75%)	2 (75%) 20/28 (71%)	1st Serve	5/13 (39%)	8/19 (42%)	13/32	2 (41%)
9/11 (82%)	9/9 (100%)	(100%) 18/20 (90%)	Points Won on 1st Serve	0/5 (0%)	2/8 (25%)	2/13	3 (15%)
4/5 (80%)	3/3 (100%)	(100%) 7/8 (88%)	2nd Serve	7/8 (88%)	9/11 (82%)	16/19	(84%)
3/4 (75%)	3/3 (100%)	(100%) 6/7 (86%)	Points Won on 2nd Serve	1/7 (14%)	5/9 (56%)	6/16	38%)
12/16 (75%)	12/12 (100%)	2 (100%) 24/28 (86%)	Total Serve Points Won	1/13 (8%)	7/19 (37%)	8/32	2 (25%)
5/5 (100%)	6/8 (75%)	8 (75%) 11/13 (85%)	Receiving 1st Points Won	2/11 (18%)	0/9 (0%)	2/20	(10%)
6/7 (86%)	4/9 (44%)	9 (44%) 10/16 (63%)	Receiving 2nd Points Won	1/4 (25%)	0/3 (0%)	1/7	' (14%)
12/13 (92%)	12/19 (63%)	9 (63%) 24/32 (75%)	Receiving Points Won	4/16 (25%)	0/12 (0%)	4/28	3 (14%)
0/0 (0)	0/0 (0)	0/0 (0)	Break Points Saved	0/3 (0%)	0/3 (0%)	0	/6 (0%)
3/3 (100%)	3/3 (100%)	(100%) 6/6 (100%)	Break Points Converted	0/0 (0)	0/0 (0)		0/0 (0)
24/29 (83%)	24/31 (77%)	1 (77%) 48/60 (80%)	Total Points Won	5/29 (17%)	7/31 (23%)	12/60	(20%)

Set 1	KULAMBAYEVA/LOMAKIN G	1	*2	3	*4	5	*6	
Set 1	TUKHTAEVA S/ISROILOV B	*0	0	*0	0	*0	0	

Set 2	KULAMBAYEVA/LOMAKIN G	1	*2		*4	4	*5	6
Jet 2	TUKHTAEVA S/ISROILOV B	*0	0	*0	0	*1	1	*1

Legend:

W Winner * Server

Timing and Results provided by Bornan





TENXDOUBLES-----8FNL000700--_73B 1



杭州奥体中心网球中心

WED 27 SEP 2023



第三轮





Match Statistics

技术统计

	SHIMIZU Ayano/HAZAWA Shinji(13)	JPN	3	4
W	BHOSALE Rutuja S/BOPANNA Rohan M(2)	IND	6	6
	Match dura	ation: 59min	30min	29min

HOC Tennis Centre C1

	SHIMIZU A/F	IAZAWA S		Е	BHOSALE R S/E	BOPANNA R M
Set 1	Set 2	Match Tie-break Total		Set 1	Set 2	Match Tie-break Total
0	1	1	Total Aces	4	3	7
0	0	0	Double Faults	0	0	0
18/24 (75%)	22/28 (79%)	40/52 (77%)	1st Serve	20/29 (69%)	17/23 (74%)	37/52 (71%)
12/18 (67%)	14/22 (64%)	26/40 (65%)	Points Won on 1st Serve	15/20 (75%)	15/17 (88%)	30/37 (81%)
6/6 (100%)	6/6 (100%)	12/12 (100%)	2nd Serve	9/9 (100%)	6/6 (100%)	15/15 (100%)
3/6 (50%)	6/6 (100%)	9/12 (75%)	Points Won on 2nd Serve	6/9 (67%)	5/6 (83%)	11/15 (73%)
15/24 (63%)	20/28 (71%)	35/52 (67%)	Total Serve Points Won	21/29 (72%)	20/23 (87%)	41/52 (79%)
5/20 (25%)	2/17 (12%)	7/37 (19%)	Receiving 1st Points Won	6/18 (33%)	8/22 (36%)	14/40 (35%)
3/9 (33%)	1/6 (17%)	4/15 (27%)	Receiving 2nd Points Won	3/6 (50%)	0/6 (0%)	3/12 (25%)
8/29 (28%)	3/23 (13%)	11/52 (21%)	Receiving Points Won	9/24 (38%)	8/28 (29%)	17/52 (33%)
0/1 (0%)	0/1 (0%)	0/2 (0%)	Break Points Saved	0/0 (0)	0/0 (0)	0/0 (0)
0/0 (0)	0/0 (0)	0/0 (0)	Break Points Converted	1/1 (100%)	1/1 (100%)	2/2 (100%)
23/53 (43%)	23/51 (45%)	46/104 (44%)	Total Points Won	30/53 (57%)	28/51 (55%)	58/104 (56%)

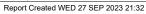
Set 1	SHIMIZU A/HAZAWA S		*1	1	*1	1	*2	2	*3	3
	BHOSALE R S/BOPANNA R M	*1	1	*2	3	*4	4	*5	5	*6

Set 2	SHIMIZU A/HAZAWA S		1	*2	2	*3	3	*3		*4	4
Set 2	BHOSALE R S/BOPANNA R M	0	*1	1	*2	2	*3	4	*5	5	*6

Legend:

W Winner * Server

Timing and Results provided by Bornan





TENXDOUBLES-----8FNL000800--_73B 1



Page 1/1



杭州奥体中心网球中心

TUE 26 SEP 2023







Match Statistics

技术统计

W	RAINA Ankita R/BHAMBRI Yuki(1) IND	6	6
	KHAN Sarah Ibrahim/KHAN Aqeel	PAK	0	0
		Match duration: 43min	20min	22min

HOC Tennis Centre CC

	RAINA A R/B	BHAMBRI Y			KHAN S I/KI	HAN Aqeel
Set 1	Set 2	Match Tie-break Total		Set 1	Set 2	Match Tie-break Total
0	3	3	Total Aces	0	0	0
0	0	0	Double Faults	1	0	1
13/17 (77%)	16/20 (80%)	29/37 (78%)	1st Serve	8/16 (50%)	13/20 (65%)	21/36 (58%)
9/13 (69%)	13/16 (81%)	22/29 (76%)	Points Won on 1st Serve	2/8 (25%)	5/13 (39%)	7/21 (33%)
4/4 (100%)	4/4 (100%)	8/8 (100%)	2nd Serve	7/8 (88%)	7/7 (100%)	14/15 (93%)
4/4 (100%)	1/4 (25%)	5/8 (63%)	Points Won on 2nd Serve	2/7 (29%)	2/7 (29%)	4/14 (29%)
13/17 (77%)	14/20 (70%)	27/37 (73%)	Total Serve Points Won	4/16 (25%)	7/20 (35%)	11/36 (31%)
6/8 (75%)	8/13 (62%)	14/21 (67%)	Receiving 1st Points Won	4/13 (31%)	3/16 (19%)	7/29 (24%)
5/7 (71%)	5/7 (71%)	10/14 (71%)	Receiving 2nd Points Won	0/4 (0%)	3/4 (75%)	3/8 (38%)
12/16 (75%)	13/20 (65%)	25/36 (69%)	Receiving Points Won	4/17 (24%)	6/20 (30%)	10/37 (27%)
2/2 (100%)	3/3 (100%)	5/5 (100%)	Break Points Saved	1/4 (25%)	2/5 (40%)	3/9 (33%)
3/4 (75%)	3/5 (60%)	6/9 (67%)	Break Points Converted	0/2 (0%)	0/3 (0%)	0/5 (0%)
25/33 (76%)	27/40 (68%)	52/73 (71%)	Total Points Won	8/33 (24%)	13/40 (33%)	21/73 (29%)

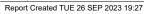
Set 1	RAINA A R/BHAMBRI Y	1	*2	3	*4	5	*6
Set 1	KHAN S I/KHAN Aqeel	*0	0	*0	0	*0	0
		-					
	DAINA A D/DHAMBDI V	T 4	*2		*4	-	*6
Set 2	RAINA A R/BHAMBRI Y	1	"2	3	"4	5	*6
Set 2	IZIIANI O IZIZIIANI A	ا + 	_	ہ∡ ا		+-	

KHAN S I/KHAN Aqeel

Legend:


W Winner Server

Timing and Results provided by Bornan











杭州奥体中心网球中心







TUE 26 SEP 2023

Match Statistics

技术统计

	THAPA Sunira/KHANAL Pranav	NEP	0	0
W	EALA Alex/ALCANTARA Francis Casey(14)	PHI	6	6
	Match dura	21min	17min	

HOC Tennis Centre C3

	THAPA S/K	HANAL P			EALA Alex/AL	CANTARA F.
Set 1	Set 2	Match Tie-break Total		Set 1	Set 2	Match Tie-break Tot a
0	1	1	Total Aces	2	2	
2	3	5	Double Faults	0	1	
10/17 (59%)	7/16 (44%)	17/33 (52%)	1st Serve	11/14 (79%)	11/15 (73%)	22/29 (76%
2/10 (20%)	2/7 (29%)	4/17 (24%)	Points Won on 1st Serve	10/11 (91%)	10/11 (91%)	20/22 (91%
5/7 (71%)	6/9 (67%)	11/16 (69%)	2nd Serve	3/3 (100%)	3/4 (75%)	6/7 (86%
2/5 (40%)	2/6 (33%)	4/11 (36%)	Points Won on 2nd Serve	2/3 (67%)	2/3 (67%)	4/6 (67%
4/17 (24%)	4/16 (25%)	8/33 (24%)	Total Serve Points Won	12/14 (86%)	12/15 (80%)	24/29 (83%
1/11 (9%)	1/11 (9%)	2/22 (9%)	Receiving 1st Points Won	8/10 (80%)	5/7 (71%)	13/17 (77%
1/3 (33%)	1/3 (33%)	2/6 (33%)	Receiving 2nd Points Won	3/5 (60%)	4/6 (67%)	7/11 (64%
2/14 (14%)	3/15 (20%)	5/29 (17%)	Receiving Points Won	13/17 (77%)	12/16 (75%)	25/33 (76%
0/3 (0%)	0/3 (0%)	0/6 (0%)	Break Points Saved	0/0 (0)	0/0 (0)	0/0 (0
0/0 (0)	0/0 (0)	0/0 (0)	Break Points Converted	3/3 (100%)	3/3 (100%)	6/6 (100%
6/31 (19%)	7/31 (23%)	13/62 (21%)	Total Points Won	25/31 (81%)	24/31 (77%)	49/62 (79%

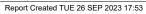
Set 1	THAPA S/KHANAL P	*0	0	*0	0	*0	0
	EALA Alex/ALCANTARA F.	1	*2	3	*4	5	*6

Set 2	THAPA S/KHANAL P	*0	0	*0	0	*0	0
Set 2	EALA Alex/ALCANTARA F.	1	*2	3	*4	5	*6

Legend:

W Winner * Server

Timing and Results provided by Bornan





TENXDOUBLES-----R32-000200--_73B 1





杭州奥体中心网球中心







MON 25 SEP 2023

Match Statistics

技术统计

	W	KUMKHUM Luksika/JONES Maximus P(11)	THA	6	6
		LY-NGUYEN Savanna/NGUYEN Van Phuong	VIE	4	1
Γ		Match duration	n: 1h13min	43min	30min

HOC Tennis Centre CC

	KUMKHUM L	JONES M P			LY-NGUYEN S	/NGUYEN V P	
Set 1	Set 2	Match Tie-break Total		Set 1	Set 2	Match Tie-break	Total
1	3	4	Total Aces	0	0		0
2	0	2	Double Faults	6	1		7
16/33 (49%)	21/30 (70%)	37/63 (59%)	1st Serve	27/42 (64%)	12/18 (67%)		39/60 (65%)
12/16 (75%)	16/21 (76%)	28/37 (76%)	Points Won on 1st Serve	18/27 (67%)	3/12 (25%)		21/39 (54%)
15/17 (88%)	9/9 (100%)	24/26 (92%)	2nd Serve	9/15 (60%)	5/6 (83%)		14/21 (67%)
9/15 (60%)	4/9 (44%)	13/24 (54%)	Points Won on 2nd Serve	4/9 (44%)	4/5 (80%)		8/14 (57%)
21/33 (64%)	20/30 (67%)	41/63 (65%)	Total Serve Points Won	22/42 (52%)	7/18 (39%)		29/60 (48%)
9/27 (33%)	9/12 (75%)	18/39 (46%)	Receiving 1st Points Won	4/16 (25%)	5/21 (24%)		9/37 (24%)
5/9 (56%)	1/5 (20%)	6/14 (43%)	Receiving 2nd Points Won	6/15 (40%)	5/9 (56%)		11/24 (46%)
20/42 (48%)	11/18 (61%)	31/60 (52%)	Receiving Points Won	12/33 (36%)	10/30 (33%)		22/63 (35%)
3/4 (75%)	2/2 (100%)	5/6 (83%)	Break Points Saved	5/7 (71%)	3/5 (60%)		8/12 (67%)
2/7 (29%)	2/5 (40%)	4/12 (33%)	Break Points Converted	1/4 (25%)	0/2 (0%)		1/6 (17%)
41/75 (55%)	31/48 (65%)	72/123 (59%)	Total Points Won	34/75 (45%)	17/48 (35%)		51/123 (42%)

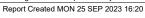
Set 1	KUMKHUM L/JONES M P	*1	1	*1	2	*3	3	*4	4	*5	6
Set i	LY-NGUYEN S/NGUYEN V P	0	*1	2	*2	2	*3	3	*4	4	*4

Set 2	KUMKHUM L/JONES M P	*1	2	*3	3	*4	5	*6
Set 2	LY-NGUYEN S/NGUYEN V P	0	*0	0	*1	1	*1	1

Legend:

W Winner Server

Timing and Results provided by Bornan









TENXDOUBLES-----R32-000300--_73B 1



杭州奥体中心网球中心

TUE 26 SEP 2023







Match Statistics

技术统计

	GASSAMA Khadija/NAIF Mashari	QAT	0	0
W	KOBORI Momoko/UESUGI Kaito(6)	JPN	6	6
	•	Match duration: 31min	16min	15min

HOC Tennis Centre C4

	GASSAMA	K/NAIF M			KOBORI M/	UESUGI K
Set 1	Set 2	Match Tie-break Total		Set 1	Set 2	Match Tie-break Total
0	0	0	Total Aces	3	2	5
2	2	4	Double Faults	0	0	0
10/17 (59%)	9/16 (56%)	19/33 (58%)	1st Serve	12/14 (86%)	10/14 (71%)	22/28 (79%)
1/10 (10%)	2/9 (22%)	3/19 (16%)	Points Won on 1st Serve	10/12 (83%)	8/10 (80%)	18/22 (82%)
5/7 (71%)	5/7 (71%)	10/14 (71%)	2nd Serve	2/2 (100%)	4/4 (100%)	6/6 (100%)
3/5 (60%)	2/5 (40%)	5/10 (50%)	Points Won on 2nd Serve	2/2 (100%)	4/4 (100%)	6/6 (100%)
4/17 (24%)	4/16 (25%)	8/33 (24%)	Total Serve Points Won	12/14 (86%)	12/14 (86%)	24/28 (86%)
2/12 (17%)	2/10 (20%)	4/22 (18%)	Receiving 1st Points Won	9/10 (90%)	7/9 (78%)	16/19 (84%)
0/2 (0%)	0/4 (0%)	0/6 (0%)	Receiving 2nd Points Won	2/5 (40%)	3/5 (60%)	5/10 (50%)
2/14 (14%)	2/14 (14%)	4/28 (14%)	Receiving Points Won	13/17 (77%)	12/16 (75%)	25/33 (76%)
1/4 (25%)	1/4 (25%)	2/8 (25%)	Break Points Saved	0/0 (0)	0/0 (0)	0/0 (0)
0/0 (0)	0/0 (0)	0/0 (0)	Break Points Converted	3/4 (75%)	3/4 (75%)	6/8 (75%)
6/31 (19%)	6/30 (20%)	12/61 (20%)	Total Points Won	25/31 (81%)	24/30 (80%)	49/61 (80%)

Set 1	GASSAMA K/NAIF M	*0	0	*0	0	*0	0
Set i	KOBORI M/UESUGI K	1	*2			5	*6
	•						

Set 2	GASSAMA K/NAIF M	*0	0	*0	0	*0	0
	KOBORI M/UESUGI K	1	*2	3	*4	5	*6

Legend:

W Winner * Server

Timing and Results provided by Bornan

Report Created TUE 26 SEP 2023 18:17



TENXDOUBLES-----R32-000400--_73B 1





杭州奥体中心网球中心

Tennis 网球 **Mixed Doubles** 混合双打 Round 2

第二轮





MON 25 SEP 2023

Match Statistics

技术统计

W	HAN Na Lae/CHUNG Yun Seong(4) KOR	6	6
	WONG Hong Yi/WONG Hong Kit	HKG	2	1
		Match duration: 51min	31min	20min

HOC Tennis Centre C8

	HAN Na Lae/C	HUNG Yun S		V	VONG Hong Y/	WONG Hong K
Set 1	Set 2	Match Tie-break Total		Set 1	Set 2	Match Tie-break Total
0	1	1	Total Aces	0	0	0
0	1	1	Double Faults	1	0	1
19/26 (73%)	10/14 (71%)	29/40 (73%)	1st Serve	13/23 (57%)	16/24 (67%)	29/47 (62%)
13/19 (68%)	9/10 (90%)	22/29 (76%)	Points Won on 1st Serve	8/13 (62%)	7/16 (44%)	15/29 (52%)
7/7 (100%)	3/4 (75%)	10/11 (91%)	2nd Serve	9/10 (90%)	8/8 (100%)	17/18 (94%)
4/7 (57%)	3/3 (100%)	7/10 (70%)	Points Won on 2nd Serve	5/9 (56%)	3/8 (38%)	8/17 (47%)
17/26 (65%)	12/14 (86%)	29/40 (73%)	Total Serve Points Won	13/23 (57%)	10/24 (42%)	23/47 (49%)
5/13 (39%)	9/16 (56%)	14/29 (48%)	Receiving 1st Points Won	6/19 (32%)	1/10 (10%)	7/29 (24%)
4/9 (44%)	5/8 (63%)	9/17 (53%)	Receiving 2nd Points Won	3/7 (43%)	0/3 (0%)	3/10 (30%)
10/23 (44%)	14/24 (58%)	24/47 (51%)	Receiving Points Won	9/26 (35%)	2/14 (14%)	11/40 (28%)
0/0 (0)	0/0 (0)	0/0 (0)	Break Points Saved	1/3 (33%)	3/6 (50%)	4/9 (44%)
2/3 (67%)	3/6 (50%)	5/9 (56%)	Break Points Converted	0/0 (0)	0/0 (0)	0/0 (0)
27/49 (55%)	26/38 (68%)	53/87 (61%)	Total Points Won	22/49 (45%)	12/38 (32%)	34/87 (39%)

Set 1	HAN Na Lae/CHUNG Yun S	0	*1	2	*3		*4	5	*6
Jet 1	WONG Hong Y/WONG Hong K	*1	1	*1	1	*2	2	*2	2

Set 2	HAN Na Lae/CHUNG Yun S	1	*2	2	*3	4	*5	6
	WONG Hong Y/WONG Hong K	*0	0	*1	1	*1	1	*1

Legend:

W Winner Server

Timing and Results provided by Bornan







杭州奥体中心网球中心







MON 25 SEP 2023

Match Statistics

技术统计

	RUSTEMOVA Zhanel/POPKO Dmitriy	KAZ	4	2
w	ROMPIES Jessy P/SUSANTO David A(16)	INA	6	6
	Match duration	: 1h6min	39min	27min

HOC Tennis Centre C2

	RUSTEMOVA	Z/POPKO D				ROMPIES J P/S	SUSANTO D A	
Set 1	Set 2	Match Tie-break	Total		Set 1	Set 2	Match Tie-break	Total
0	0	,	0	Total Aces	1	1		2
1	1		2	Double Faults	0	0		0
15/31 (48%)	16/25 (64%)	31/56	(55%)	1st Serve	18/31 (58%)	18/24 (75%)		36/55 (66%)
9/15 (60%)	7/16 (44%)	16/31	(52%)	Points Won on 1st Serve	12/18 (67%)	14/18 (78%)		26/36 (72%)
15/16 (94%)	8/9 (89%)	23/25	(92%)	2nd Serve	13/13 (100%)	6/6 (100%)		19/19 (100%)
8/15 (53%)	5/8 (63%)	13/23	(57%)	Points Won on 2nd Serve	9/13 (69%)	3/6 (50%)		12/19 (63%)
17/31 (55%)	12/25 (48%)	29/56	(52%)	Total Serve Points Won	21/31 (68%)	17/24 (71%)		38/55 (69%)
6/18 (33%)	4/18 (22%)	10/36	(28%)	Receiving 1st Points Won	6/15 (40%)	9/16 (56%)		15/31 (48%)
4/13 (31%)	3/6 (50%)	7/19	(37%)	Receiving 2nd Points Won	7/15 (47%)	3/8 (38%)		10/23 (44%)
10/31 (32%)	7/24 (29%)	17/55	(31%)	Receiving Points Won	14/31 (45%)	13/25 (52%)		27/56 (48%)
1/3 (33%)	1/3 (33%)	2/6	(33%)	Break Points Saved	3/4 (75%)	1/1 (100%)		4/5 (80%)
1/4 (25%)	0/1 (0%)	1/5	(20%)	Break Points Converted	2/3 (67%)	2/3 (67%)		4/6 (67%)
27/62 (44%)	19/49 (39%)	46/111	(41%)	Total Points Won	35/62 (57%)	30/49 (61%)		65/111 (59%)

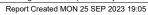
Set 1	RUSTEMOVA Z/POPKO D	*0	0	*0	0	*1	1	*2	3	*4	4
Set i	ROMPIES J P/SUSANTO D A	1	*2	3	*4	4	*5	5	*5	5	*6

Set 2	RUSTEMOVA Z/POPKO D	*1	1	*1	1	*2	2	*2	2
Set 2	ROMPIES J P/SUSANTO D A	0	*1	2	*3	3		5	*6

Legend:

W Winner * Server

Timing and Results provided by Bornan









TENXDOUBLES-----R32-000600--_73B 1





杭州奥体中心网球中心



第二轮





MON 25 SEP 2023

Match Statistics

技术统计

W	LIANG En-shuo/HUANG Tsung-hao(9)	TPE	6	6
	ALHOGBANI Y F A/ALHOGBANI A F A	KSA	2	2
	Match d	uration: 58min	33min	25min

HOC Tennis Centre C5

	LIANG E/H	IUANG T		А	LHOGBANI Y./	ALHOGBANI A.
Set 1	Set 2	Match Total Tie-break		Set 1	Set 2	Match Tie-break Total
2	1	3	Total Aces	0	4	4
1	1	2	Double Faults	1	2	3
18/24 (75%)	14/20 (70%)	32/44 (73%)	1st Serve	11/23 (48%)	16/26 (62%)	27/49 (55%)
14/18 (78%)	12/14 (86%)	26/32 (81%)	Points Won on 1st Serve	7/11 (64%)	9/16 (56%)	16/27 (59%)
5/6 (83%)	5/6 (83%)	10/12 (83%)	2nd Serve	11/12 (92%)	8/10 (80%)	19/22 (86%)
3/5 (60%)	4/5 (80%)	7/10 (70%)	Points Won on 2nd Serve	4/11 (36%)	4/8 (50%)	8/19 (42%)
17/24 (71%)	16/20 (80%)	33/44 (75%)	Total Serve Points Won	11/23 (48%)	13/26 (50%)	24/49 (49%)
4/11 (36%)	7/16 (44%)	11/27 (41%)	Receiving 1st Points Won	4/18 (22%)	2/14 (14%)	6/32 (19%)
7/11 (64%)	4/8 (50%)	11/19 (58%)	Receiving 2nd Points Won	2/5 (40%)	1/5 (20%)	3/10 (30%)
12/23 (52%)	13/26 (50%)	25/49 (51%)	Receiving Points Won	7/24 (29%)	4/20 (20%)	11/44 (25%)
2/2 (100%)	0/0 (0)	2/2 (100%)	Break Points Saved	1/3 (33%)	2/4 (50%)	3/7 (43%)
2/3 (67%)	2/4 (50%)	4/7 (57%)	Break Points Converted	0/2 (0%)	0/0 (0)	0/2 (0%)
29/47 (62%)	29/46 (63%)	58/93 (62%)	Total Points Won	18/47 (38%)	17/46 (37%)	35/93 (38%)

Set 1	LIANG E/HUANG T	0	*1	2	*3		*4	5	*6
	ALHOGBANI Y./ALHOGBANI A.	*1	1	*1	1	*2	2	*2	2

Set 2	LIANG E/HUANG T	0	*1	2	*3		*4	5	*6
	ALHOGBANI Y./ALHOGBANI A.	*1	1	*1	1	*2	2	*2	2

Legend:

W Winner * Server

Timing and Results provided by Bornan

Report Created MON 25 SEP 2023 17:11



TENXDOUBLES-----R32-000700--_73B 1





19th Asian Games Hangzhou 2022 杭州奥体中心网球中心

MON 25 SEP 2023



第二轮





Match Statistics

技术统计

	MARIMOVA Shakhnoza/MILUSHEV Amir	UZB	0	0
W	ZHU Lin/BU Yunchaokete(7)	CHN	6	6
	Match d	luration: 43min	22min	21min

HOC Tennis Centre C1

	MARIMOVA S/I	MILUSHEV A			ZHU Lir	n/BU Y
Set 1	Set 2	Match Tie-break Total		Set 1	Set 2	Match Tie-break Total
1	1	2	Total Aces	1	3	4
3	2	5	Double Faults	1	0	1
12/19 (63%)	13/20 (65%)	25/39 (64%)	1st Serve	9/15 (60%)	10/14 (71%)	19/29 (66%)
5/12 (42%)	4/13 (31%)	9/25 (36%)	Points Won on 1st Serve	8/9 (89%)	10/10 (100%)	18/19 (95%)
4/7 (57%)	5/7 (71%)	9/14 (64%)	2nd Serve	5/6 (83%)	4/4 (100%)	9/10 (90%)
0/4 (0%)	3/5 (60%)	3/9 (33%)	Points Won on 2nd Serve	4/5 (80%)	2/4 (50%)	6/9 (67%)
5/19 (26%)	7/20 (35%)	12/39 (31%)	Total Serve Points Won	12/15 (80%)	12/14 (86%)	24/29 (83%)
1/9 (11%)	0/10 (0%)	1/19 (5%)	Receiving 1st Points Won	7/12 (58%)	9/13 (69%)	16/25 (64%)
1/5 (20%)	2/4 (50%)	3/9 (33%)	Receiving 2nd Points Won	4/4 (100%)	2/5 (40%)	6/9 (67%)
3/15 (20%)	2/14 (14%)	5/29 (17%)	Receiving Points Won	14/19 (74%)	13/20 (65%)	27/39 (69%)
1/4 (25%)	2/5 (40%)	3/9 (33%)	Break Points Saved	0/0 (0)	0/0 (0)	0/0 (0)
0/0 (0)	0/0 (0)	0/0 (0)	Break Points Converted	3/4 (75%)	3/5 (60%)	6/9 (67%)
8/34 (24%)	9/34 (27%)	17/68 (25%)	Total Points Won	26/34 (77%)	25/34 (74%)	51/68 (75%)

Set 1	MARIMOVA S/MILUSHEV A		0	*0	0	*0	0
Set i	ZHU Lin/BU Y	1	*2		*4	5	*6

Set 2	MARIMOVA S/MILUSHEV A	*0	0	*0	0	*0	0
Set 2	ZHU Lin/BU Y	1	*2	3	*4	5	*6

Legend:

W Winner * Server

Timing and Results provided by Bornan





TENXDOUBLES-----R32-000800--_73B 1



杭州奥体中心网球中心







MON 25 SEP 2023

Match Statistics

技术统计

W	SUTJIADI Aldila/RUNGKAT C B(5)	INA	6	6
	BISTA Abhilasha/BASTOLA Abhishek	NEP	0	0
	Match d	luration: 51min	31min	20min

HOC Tennis Centre C4

	SUTJIADI A/RU	JNGKAT C B			BISTA A/BA	ASTOLA A
Set 1	Set 2	Match Tie-break Total		Set 1	Set 2	Match Tie-break Total
0	1	1	Total Aces	0	1	1
2	1	3	Double Faults	0	2	2
10/15 (67%)	12/17 (71%)	22/32 (69%)	1st Serve	25/30 (83%)	7/16 (44%)	32/46 (70%)
9/10 (90%)	9/12 (75%)	18/22 (82%)	Points Won on 1st Serve	10/25 (40%)	3/7 (43%)	13/32 (41%)
3/5 (60%)	4/5 (80%)	7/10 (70%)	2nd Serve	5/5 (100%)	7/9 (78%)	12/14 (86%)
3/3 (100%)	4/4 (100%)	7/7 (100%)	Points Won on 2nd Serve	2/5 (40%)	1/7 (14%)	3/12 (25%)
12/15 (80%)	13/17 (77%)	25/32 (78%)	Total Serve Points Won	12/30 (40%)	4/16 (25%)	16/46 (35%)
15/25 (60%)	4/7 (57%)	19/32 (59%)	Receiving 1st Points Won	1/10 (10%)	3/12 (25%)	4/22 (18%)
3/5 (60%)	6/7 (86%)	9/12 (75%)	Receiving 2nd Points Won	0/3 (0%)	0/4 (0%)	0/7 (0%)
18/30 (60%)	12/16 (75%)	30/46 (65%)	Receiving Points Won	3/15 (20%)	4/17 (24%)	7/32 (22%)
0/0 (0)	0/0 (0)	0/0 (0)	Break Points Saved	4/7 (57%)	2/5 (40%)	6/12 (50%)
3/7 (43%)	3/5 (60%)	6/12 (50%)	Break Points Converted	0/0 (0)	0/0 (0)	0/0 (0)
30/45 (67%)	25/33 (76%)	55/78 (71%)	Total Points Won	15/45 (33%)	8/33 (24%)	23/78 (30%)

Set 1	SUTJIADI A/RUNGKAT C B	1	*2	3	*4	5	*6
	BISTA A/BASTOLA A	*0	0	*0	0	*0	0

Set 2	SUTJIADI A/RUNGKAT C B	1	*2	3	*4	5	*6
	BISTA A/BASTOLA A	*0	0	*0	0	*0	0

Legend:

W Winner * Server

Timing and Results provided by Bornan Report Created MON 25 SEP 2023 17:03

7.00







杭州奥体中心网球中心

TUE 26 SEP 2023







Match Statistics

技术统计

	SUHAIL Ushna/QURESHI Aisam UI Haq	PAK	4	1
W	PLIPUECH Peangtarn/ISARO Pruchya(10)	THA	6	6
	Match dura	tion: 1h1min	38min	23min

HOC Tennis Centre C1

	SUHAIL U/QU	JRESHI A U.			PLIPUECH	P/ISARO P
Set 1	Set 2	Match Tie-break Total		Set 1	Set 2	Match Tie-break Total
1	1	2	Total Aces	2	0	2
3	1	4	Double Faults	1	0	1
21/38 (55%)	25/29 (86%)	46/67 (69%)	1st Serve	17/24 (71%)	10/12 (83%)	27/36 (75%)
13/21 (62%)	9/25 (36%)	22/46 (48%)	Points Won on 1st Serve	15/17 (88%)	10/10 (100%)	25/27 (93%)
14/17 (82%)	3/4 (75%)	17/21 (81%)	2nd Serve	6/7 (86%)	2/2 (100%)	8/9 (89%)
8/14 (57%)	3/3 (100%)	11/17 (65%)	Points Won on 2nd Serve	2/6 (33%)	2/2 (100%)	4/8 (50%)
21/38 (55%)	12/29 (41%)	33/67 (49%)	Total Serve Points Won	17/24 (71%)	12/12 (100%)	29/36 (81%)
2/17 (12%)	0/10 (0%)	2/27 (7%)	Receiving 1st Points Won	8/21 (38%)	16/25 (64%)	24/46 (52%)
4/6 (67%)	0/2 (0%)	4/8 (50%)	Receiving 2nd Points Won	6/14 (43%)	0/3 (0%)	6/17 (35%)
7/24 (29%)	0/12 (0%)	7/36 (19%)	Receiving Points Won	17/38 (45%)	17/29 (59%)	34/67 (51%)
7/9 (78%)	0/3 (0%)	7/12 (58%)	Break Points Saved	0/1 (0%)	0/0 (0)	0/1 (0%)
1/1 (100%)	0/0 (0)	1/1 (100%)	Break Points Converted	2/9 (22%)	3/3 (100%)	5/12 (42%)
28/62 (45%)	12/41 (29%)	40/103 (39%)	Total Points Won	34/62 (55%)	29/41 (71%)	63/103 (61%)

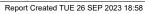
Set 1	SUHAIL U/QURESHI A U.	*1	2	*2	2		*3	3	*4	4
Set i	PLIPUECH P/ISARO P	0	*0	1	*2	*3	4	*5	5	*6

Set 2	SUHAIL U/QURESHI A U.	*1	1	*1	1	*1	1	*1
Set 2	PLIPUECH P/ISARO P	0	*1	2	*3	4	*5	6

Legend:

W Winner * Server

Timing and Results provided by Bornan





TENXDOUBLES-----R32-001000--_73B 1





杭州奥体中心网球中心

TUE 26 SEP 2023







Match Statistics

技术统计

W	CHONG Eudice Wong/WONG Chak Lam C(15)	HKG	6	6
	LAU Jamie/TANG Kyle Lok Yin	MAC	3	0
	Match duration	n: 1h5min	39min	25min

HOC Tennis Centre C3

	CHONG E W/V	WONG C L C			LAU Jamie/T	ANG K L Y
Set 1	Set 2	Match Tie-break Total		Set 1	Set 2	Match Tie-break Total
5	1	6	Total Aces	1	1	2
1	2	3	Double Faults	3	3	6
18/28 (64%)	12/18 (67%)	30/46 (65%)	1st Serve	14/26 (54%)	19/29 (66%)	33/55 (60%)
14/18 (78%)	11/12 (92%)	25/30 (83%)	Points Won on 1st Serve	10/14 (71%)	9/19 (47%)	19/33 (58%)
9/10 (90%)	4/6 (67%)	13/16 (81%)	2nd Serve	9/12 (75%)	7/10 (70%)	16/22 (73%)
7/9 (78%)	3/4 (75%)	10/13 (77%)	Points Won on 2nd Serve	5/9 (56%)	2/7 (29%)	7/16 (44%)
21/28 (75%)	14/18 (78%)	35/46 (76%)	Total Serve Points Won	15/26 (58%)	11/29 (38%)	26/55 (47%)
4/14 (29%)	10/19 (53%)	14/33 (42%)	Receiving 1st Points Won	4/18 (22%)	1/12 (8%)	5/30 (17%)
4/9 (44%)	5/7 (71%)	9/16 (56%)	Receiving 2nd Points Won	2/9 (22%)	1/4 (25%)	3/13 (23%)
11/26 (42%)	18/29 (62%)	29/55 (53%)	Receiving Points Won	7/28 (25%)	4/18 (22%)	11/46 (24%)
0/0 (0)	1/1 (100%)	1/1 (100%)	Break Points Saved	1/2 (50%)	2/5 (40%)	3/7 (43%)
1/2 (50%)	3/5 (60%)	4/7 (57%)	Break Points Converted	0/0 (0)	0/1 (0%)	0/1 (0%)
32/54 (59%)	32/47 (68%)	64/101 (63%)	Total Points Won	22/54 (41%)	15/47 (32%)	37/101 (37%)

Set 1	CHONG E W/WONG C L C	*1	1	*2	3	*4	4	*5	5	*6
Set i	LAU Jamie/TANG K L Y	0	*1	1	*1	1	*2	2	*3	

Set 2	CHONG E W/WONG C L C	1	*2	3	*4	5	*6	
Set 2	LAU Jamie/TANG K L Y	*0	0	*0	0	*0	0	

Legend:

W Winner * Server

Timing and Results provided by Bornan

Report Created TUE 26 SEP 2023 19:45



TENXDOUBLES-----R32-001100--_73B 1





杭州奥体中心网球中心

MON 25 SEP 2023







Match Statistics

技术统计

	ALNAIMI Mubaraka/ALHARRASI Issa	QAT	2	1
w	CHAN Hao-ching/HSU Yu-hsiou(3)	TPE	6	6
	Match	duration: 58min	34min	23min

HOC Tennis Centre C7

	ALNAIMI M/AL	_HARRASI I			CHAN H	/HSU Y
Set 1	Set 2	Match Tie-break Total		Set 1	Set 2	Match Tie-break Total
1	0	1	Total Aces	3	0	3
2	4	6	Double Faults	0	0	0
9/22 (41%)	10/19 (53%)	19/41 (46%)	1st Serve	18/23 (78%)	12/18 (67%)	30/41 (73%)
3/9 (33%)	6/10 (60%)	9/19 (47%)	Points Won on 1st Serve	13/18 (72%)	12/12 (100%)	25/30 (83%)
11/13 (85%)	5/9 (56%)	16/22 (73%)	2nd Serve	5/5 (100%)	6/6 (100%)	11/11 (100%)
8/11 (73%)	2/5 (40%)	10/16 (63%)	Points Won on 2nd Serve	4/5 (80%)	4/6 (67%)	8/11 (73%)
11/22 (50%)	8/19 (42%)	19/41 (46%)	Total Serve Points Won	17/23 (74%)	16/18 (89%)	33/41 (81%)
5/18 (28%)	0/12 (0%)	5/30 (17%)	Receiving 1st Points Won	6/9 (67%)	4/10 (40%)	10/19 (53%)
1/5 (20%)	2/6 (33%)	3/11 (27%)	Receiving 2nd Points Won	3/11 (27%)	3/5 (60%)	6/16 (38%)
6/23 (26%)	2/18 (11%)	8/41 (20%)	Receiving Points Won	11/22 (50%)	11/19 (58%)	22/41 (54%)
0/2 (0%)	2/4 (50%)	2/6 (33%)	Break Points Saved	0/0 (0)	0/0 (0)	0/0 (0)
0/0 (0)	0/0 (0)	0/0 (0)	Break Points Converted	2/2 (100%)	2/4 (50%)	4/6 (67%)
17/45 (38%)	10/37 (27%)	27/82 (33%)	Total Points Won	28/45 (62%)	27/37 (73%)	55/82 (67%)

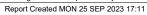
Set 1	ALNAIMI M/ALHARRASI I	0	*1	1	*2	2	*2	2	*2
Set i	CHAN H/HSU Y	*1	1	*2	2	*3	4	*5	6

Set 2	ALNAIMI M/ALHARRASI I	0	*0	0	*0	0	*1	1
Set 2	CHAN H/HSU Y	*1	2	*3	4	*5	5	*6

Legend:

W Winner * Server

Timing and Results provided by Bornan





Page 1/1



TENXDOUBLES-----R32-001200--_73B 1



杭州奥体中心网球中心







MON 25 SEP 2023

Match Statistics

技术统计

W	KULAMBAYEVA Z/LOMAKIN Grigoriy(8)	KAZ	7	7
	KIM Dabin/LEE Jeamoon	KOR	6(5)	5
	Match duration:	1h59min	1h4min	55min

HOC Tennis Centre CC

ı	KULAMBAYEVA	/LOMAKIN G			KIM Dabin/LE	E Jeamoon	
Set 1	Set 2	Match Tie-break Total		Set 1	Set 2	Match Tie-break	otal
4	4	8	Total Aces	0	2		2
1	1	2	Double Faults	1	0		1
37/47 (79%)	37/45 (82%)	74/92 (80%)	1st Serve	40/50 (80%)	31/41 (76%)	71/91 (7	8%)
25/37 (68%)	26/37 (70%)	51/74 (69%)	Points Won on 1st Serve	26/40 (65%)	18/31 (58%)	44/71 (6	2%)
9/10 (90%)	7/8 (88%)	16/18 (89%)	2nd Serve	9/10 (90%)	10/10 (100%)	19/20 (9	5%)
4/9 (44%)	1/7 (14%)	5/16 (31%)	Points Won on 2nd Serve	4/9 (44%)	5/10 (50%)	9/19 (4	7%)
29/47 (62%)	27/45 (60%)	56/92 (61%)	Total Serve Points Won	30/50 (60%)	23/41 (56%)	53/91 (5	8%)
14/40 (35%)	13/31 (42%)	27/71 (38%)	Receiving 1st Points Won	12/37 (32%)	11/37 (30%)	23/74 (3	1%)
5/9 (56%)	5/10 (50%)	10/19 (53%)	Receiving 2nd Points Won	5/9 (56%)	6/7 (86%)	11/16 (6	9%)
20/50 (40%)	18/41 (44%)	38/91 (42%)	Receiving Points Won	18/47 (38%)	18/45 (40%)	36/92 (3	9%)
4/5 (80%)	1/2 (50%)	5/7 (71%)	Break Points Saved	9/10 (90%)	6/8 (75%)	15/18 (8	3%)
1/10 (10%)	2/8 (25%)	3/18 (17%)	Break Points Converted	1/5 (20%)	1/2 (50%)	2/7 (2	9%)
49/97 (51%)	45/86 (52%)	94/183 (51%)	Total Points Won	48/97 (50%)	41/86 (48%)	89/183 (4	9%)

Set 1	KULAMBAYEVA/LOMAKIN G	0	*1	1	*2	3	*4	4	*4	4	*5	5	*6	7
Set i	KIM Dabin/LEE Jeamoon	*1	1	*2	2	*2	2	*3	4	*5	5	*6	6 6	6(5)
Set 2	KULAMBAYEVA/LOMAKIN G	*1	1	*1	1	*2	2	*3	4	*5	5	*6	7	
Set 2	KIM Dabin/LEE Jeamoon	0	*1	2	*3	3	*4	4	*4	4	*5	5	*5	

Legend:

W Winner * Server

Timing and Results provided by Bornan







杭州奥体中心网球中心

TUE 26 SEP 2023







Match Statistics

技术统计

W	TUKHTAEVA Sumaya/ISROILOV B	TJK	0
	YANG Zhaoxuan/ZHANG Zhizhen(12)	CHN	0
	Match dura	tion: 0min	

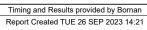
wo

HOC Tennis Centre CC

	TUKHTAEVA S/	ISROILOV B				YANG Z/Zŀ	HANG Z	
Set 1	Set 2	Match Tie-break	Total		Set 1	Set 2	Match Tie-break	Total
0			0	Total Aces	0			0
0			0	Double Faults	0			0
0/0 (0)			0/0 (0)	1st Serve	0/0 (0)			0/0 (0)
0/0 (0)			0/0 (0)	Points Won on 1st Serve	0/0 (0)			0/0 (0)
0/0 (0)			0/0 (0)	2nd Serve	0/0 (0)			0/0 (0)
0/0 (0)			0/0 (0)	Points Won on 2nd Serve	0/0 (0)			0/0 (0)
0/0 (0)			0/0 (0)	Total Serve Points Won	0/0 (0)			0/0 (0)
0/0 (0)			0/0 (0)	Receiving 1st Points Won	0/0 (0)			0/0 (0)
0/0 (0)			0/0 (0)	Receiving 2nd Points Won	0/0 (0)			0/0 (0)
0/0 (0)			0/0 (0)	Receiving Points Won	0/0 (0)			0/0 (0)
0/0 (0)			0/0 (0)	Break Points Saved	0/0 (0)			0/0 (0)
0/0 (0)			0/0 (0)	Break Points Converted	0/0 (0)			0/0 (0)
0/0 (0)			0/0 (0)	Total Points Won	0/0 (0)			0/0 (0)

Set 1	TUKHTAEVA S/ISROILOV B
	YANG Z/ZHANG Z

Lan	end:				
Leg	ona.				
wo	Walkover	w	Winner	*	Server
110	Validovei	•••	VVIIIIOI		Gerver









杭州奥体中心网球中心



第二轮





TUE 26 SEP 2023

Match Statistics

技术统计

	W	SHIMIZU Ayano/HAZAWA Shinji(13) J	IPN	6	2	[11]
		CHOGSOMJAV M/MUNKHBAATAR B	ИGL	0	6	[9]
Γ		Match duration: 1	lh1min	18min	29min	13min

HOC Tennis Centre C2

	SHIMIZU A/	HAZAWA S			CI	HOGSOMJAV/N	MUNKHBAATA	R
Set 1	Set 2	Match Tie-break	Total		Set 1	Set 2	Match Tie-break	Total
1	1	1	3	Total Aces	0	0	0	0
0	1	1	2	Double Faults	1	0	1	2
10/14 (71%)	17/22 (77%)	6/10 (60%)	33/46 (72%)	1st Serve	10/18 (56%)	15/22 (68%)	5/10 (50%)	30/50 (60%)
8/10 (80%)	11/17 (65%)	2/6 (33%)	21/33 (64%)	Points Won on 1st Serve	4/10 (40%)	12/15 (80%)	2/5 (40%)	18/30 (60%)
4/4 (100%)	4/5 (80%)	3/4 (75%)	11/13 (85%)	2nd Serve	7/8 (88%)	7/7 (100%)	4/5 (80%)	18/20 (90%)
4/4 (100%)	2/4 (50%)	3/3 (100%)	9/11 (82%)	Points Won on 2nd Serve	2/7 (29%)	4/7 (57%)	2/4 (50%)	8/18 (44%)
12/14 (86%)	13/22 (59%)	5/10 (50%)	30/46 (65%)	Total Serve Points Won	6/18 (33%)	16/22 (73%)	4/10 (40%)	26/50 (52%)
6/10 (60%)	3/15 (20%)	3/5 (60%)	12/30 (40%)	Receiving 1st Points Won	2/10 (20%)	6/17 (35%)	4/6 (67%)	12/33 (36%)
5/7 (71%)	3/7 (43%)	2/4 (50%)	10/18 (56%)	Receiving 2nd Points Won	0/4 (0%)	2/4 (50%)	0/3 (0%)	2/11 (18%)
12/18 (67%)	6/22 (27%)	6/10 (60%)	24/50 (48%)	Receiving Points Won	2/14 (14%)	9/22 (41%)	5/10 (50%)	16/46 (35%)
0/0 (0)	1/3 (33%)	0/0 (0)	1/3 (33%)	Break Points Saved	0/3 (0%)	0/0 (0)	0/0 (0)	0/3 (0%)
3/3 (100%)	0/0 (0)	0/0 (0)	3/3 (100%)	Break Points Converted	0/0 (0)	2/3 (67%)	0/0 (0)	2/3 (67%)
24/32 (75%)	19/44 (43%)	11/20 (55%)	54/96 (56%)	Total Points Won	8/32 (25%)	25/44 (57%)	9/20 (45%)	42/96 (44%)

Г	Set 1	SHIMIZU A/HAZAWA S	*1	2		4	*5	6
1	Set i	CHOGSOMJAV/MUNKHBAATAR	0	*0	0	*0	0	*0

		_							
Set 2	SHIMIZU A/HAZAWA S	*0	0	*1	1	*2	2	*2	2
Set 2	CHOGSOMJAV/MUNKHBAATAR	1	*2	2	*3	3		5	*6

Match Tie-break	SHIMIZU A/HAZAWA S	*0	0	1	*1	*1	1	1	*2	*2	2	3	*4	*5	6	7	*7	*8	9	10	*11
Match Tie-break	CHOGSOMJAV/MUNKHBAATAR	1	*2	*2	3	4	*5	*6	6	7	*8	*8	8	8	*8	*8	9	9	*9	*9	9

Legend:

W Winner * Server

Timing and Results provided by Bornan

Report Created TUE 26 SEP 2023 18:19



TENXDOUBLES-----R32-001500--_73B 1





杭州奥体中心网球中心







MON 25 SEP 2023

Match Statistics

技术统计

	AMANMURADOVA Akgul/SHIN Maksim	UZB	2	4
W	BHOSALE Rutuja S/BOPANNA Rohan M(2)	IND	6	6
	Match duration	: 1h4min	26min	37min

HOC Tennis Centre C6

А	MANMURADO\	V/SHIN Maksim		E	BHOSALE R S/E	BOPANNA R M
Set 1	Set 2	Match Tie-break Total		Set 1	Set 2	Match Tie-break Total
0	1	1	Total Aces	1	3	4
4	2	6	Double Faults	2	2	4
21/27 (78%)	21/34 (62%)	42/61 (69%)	1st Serve	12/22 (55%)	24/35 (69%)	36/57 (63%)
12/21 (57%)	12/21 (57%)	24/42 (57%)	Points Won on 1st Serve	10/12 (83%)	18/24 (75%)	28/36 (78%)
2/6 (33%)	11/13 (85%)	13/19 (68%)	2nd Serve	8/10 (80%)	9/11 (82%)	17/21 (81%)
0/2 (0%)	6/11 (55%)	6/13 (46%)	Points Won on 2nd Serve	4/8 (50%)	5/9 (56%)	9/17 (53%)
12/27 (44%)	18/34 (53%)	30/61 (49%)	Total Serve Points Won	14/22 (64%)	23/35 (66%)	37/57 (65%)
2/12 (17%)	6/24 (25%)	8/36 (22%)	Receiving 1st Points Won	9/21 (43%)	9/21 (43%)	18/42 (43%)
4/8 (50%)	4/9 (44%)	8/17 (47%)	Receiving 2nd Points Won	2/2 (100%)	5/11 (46%)	7/13 (54%)
8/22 (36%)	12/35 (34%)	20/57 (35%)	Receiving Points Won	15/27 (56%)	16/34 (47%)	31/61 (51%)
4/7 (57%)	1/3 (33%)	5/10 (50%)	Break Points Saved	2/3 (67%)	3/4 (75%)	5/7 (71%)
1/3 (33%)	1/4 (25%)	2/7 (29%)	Break Points Converted	3/7 (43%)	2/3 (67%)	5/10 (50%)
20/49 (41%)	30/69 (44%)	50/118 (42%)	Total Points Won	29/49 (59%)	39/69 (57%)	68/118 (58%)

Г	Set 4	AMANMURADOV/SHIN Maksim	*0	0	*1	2	*2	2	*2	2
	Set i	BHOSALE R S/BOPANNA R M	1	*2	2	*2	3	*4	5	*6

Set 2	AMANMURADOV/SHIN Maksim	*1	1	*1	1	*1	2	*3	3		4
Set 2	BHOSALE R S/BOPANNA R M	0	*1	2	*3	4	*4	4	*5	5	*6

Legend:

W Winner * Server

Timing and Results provided by Bornan

Report Created MON 25 SEP 2023 18:22



TENXDOUBLES-----R32-001600--_73B 1





杭州奥体中心网球中心

SUN 24 SEP 2023







Match Statistics

技术统计

W	KHAN Sarah Ibrahim/KHAN Aqeel	PAK	6	6
	GANKHUYAG Anand/BATBAYAR K	MGL	0	1
		Match duration: 49min	20min	28min

HOC Tennis Centre C4

	KHAN S I/KI	HAN Aqeel		(SANKHUYAG A	/BATBAYAR K
Set 1	Set 2	Match Tie-break Total		Set 1	Set 2	Match Tie-break Total
2	1	3	Total Aces	1	0	1
1	0	1	Double Faults	2	1	3
15/18 (83%)	16/26 (62%)	31/44 (71%)	1st Serve	12/21 (57%)	13/23 (57%)	25/44 (57%)
11/15 (73%)	9/16 (56%)	20/31 (65%)	Points Won on 1st Serve	4/12 (33%)	6/13 (46%)	10/25 (40%)
2/3 (67%)	10/10 (100%)	12/13 (92%)	2nd Serve	7/9 (78%)	9/10 (90%)	16/19 (84%)
1/2 (50%)	9/10 (90%)	10/12 (83%)	Points Won on 2nd Serve	3/7 (43%)	5/9 (56%)	8/16 (50%)
12/18 (67%)	18/26 (69%)	30/44 (68%)	Total Serve Points Won	7/21 (33%)	11/23 (48%)	18/44 (41%)
8/12 (67%)	7/13 (54%)	15/25 (60%)	Receiving 1st Points Won	4/15 (27%)	7/16 (44%)	11/31 (36%)
4/7 (57%)	4/9 (44%)	8/16 (50%)	Receiving 2nd Points Won	1/2 (50%)	1/10 (10%)	2/12 (17%)
14/21 (67%)	12/23 (52%)	26/44 (59%)	Receiving Points Won	6/18 (33%)	8/26 (31%)	14/44 (32%)
0/0 (0)	0/0 (0)	0/0 (0)	Break Points Saved	1/4 (25%)	1/3 (33%)	2/7 (29%)
3/4 (75%)	2/3 (67%)	5/7 (71%)	Break Points Converted	0/0 (0)	0/0 (0)	0/0 (0)
26/39 (67%)	30/49 (61%)	56/88 (64%)	Total Points Won	13/39 (33%)	19/49 (39%)	32/88 (36%)

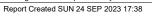
Γ	Set 1	KHAN S I/KHAN Aqeel	*1	2		4	*5	6
ı	Set i	GANKHUYAG A/BATBAYAR K	0	*0	0	*0	0	*0

Set 2	KHAN S I/KHAN Aqeel	*1	2	*3	3	*4	5	*6
Set 2	GANKHUYAG A/BATBAYAR K	0	*0	0	*1	1	*1	1

Legend:

W Winner * Server

Timing and Results provided by Bornan















官方通告

Item: 1

Cancel Mixed Doubles 1st Round on Sun,24th September

Summary:

19th Asian Games Hangzhou 2022

Less number of entries

Details:

Issued by: Supervisor Time: 12:45 Date:

22 SEP 2023

This decision affects: Results

Schedule

















官方通告

Item: 2

Schedule and Draw Change

Summary:

Mixed Doubles draw was remade due to an error. As a result, the draw size is 64 and 1st round match is scheduled on 24th Sep.

Details:

Issued by: Supervisor Time: 11:30

Date: 23 SEP 2023 This decision affects: Results

Schedule















官方通告

Item: 3

Courts changed

Summary:

19th Asian Games Hangzhou 2022

3rd Match INA vs HKG in C6 is moved to 3rd Match in C9 starting at 15:00

Details:

Issued by: Supervisor Time: 14:36

Date: 24 SEP 2023

This decision affects: Results

Schedule

















官方通告

Item: 4

Not Before Time

Summary:

- 1. 4th Match PAK vs MGL in C4 Not Before 16:30
- 2. 4th Match KUW vs UZB in C5 Not Before 16:00

Details:

Issued by: Supervisor Time: 15:12

Date: 24 SEP 2023 This decision affects: Results

Schedule

















官方通告

Item: 5

Courts changed

Summary:

Player involvement in more matches for tomorrow.

Details:

4th Match KOR vs HKG in CC is moved to 5th Match in C1

Issued by: Supervisor Time: 18:35

Date: 24 SEP 2023 This decision affects: Results

Schedule

















官方通告

Item: 6

Not Before Times

Summary:

Details:

- 1. 3rd Match UZB vs TPE in C3 Not Before 12:30
- 2. 3rd Match INA vs UZB in C7 Not Before 12:30
- 3. 3rd Match IND vs KAZ in C4 Not Before 13:45

Issued by: Supervisor Time: 12:09

Date: 25 SEP 2023 This decision affects: Results

Schedule

















官方通告

Item: 7

Courts changed

Summary:

Match moved due to court being empty

Details:

4th Match TPE vs IRI in C3 is moved to 5th Match in C5

Issued by: Supervisor Time: 13:40

Date: 25 SEP 2023 This decision affects: Results

Schedule

















官方通告



Item: 8

Courts changed

Summary:

19th Asian Games Hangzhou 2022

Player finished long singles, need break between singles and doubles

Details:

- 1. 4th Match KOR vs THA in CC is moved to 5th Match in C3 Not before 15:45
- 2. 4th Match THA vs VIE in C4 is moved to 4th Match in CC
- 3. 5th Match MAC vs KOR in C3 is moved to 5th Match in C8 Not before 16:00

Issued by: Supervisor Time: 15:00

Date: 25 SEP 2023 This decision affects: Results

Schedule

Other





Extra information















官方通告

Item: 9

Not before time

Summary:

Player requires rest between 2 matches

Details:

- 1. 5th Match UZB vs CHN in C1 Not before 17:00
- 2. 5th Match UZB vs IND in C6 Not before 17:00

Issued by: Supervisor Time: 16:15 Date:

25 SEP 2023

This decision affects: Results

Schedule









General Competition Schedule for the 19th Asian Games

Opening/Closing Ceremony Hangzhou Olympic Sports Centre Stadium Aquatics-Artistic Swimming Hangzhou Olympic Sports Centre Aquatic Sports Arena Hangzhou Olympic Sports Centre Aquatic Sports Arena 10 Aquatics-Diving Aquatics-Marathon Swimming 2 Chun'an Jieshou Sports Centre Swimming Course Aguatics-Swimming 41 Hangzhou Olympic Sports Centre Aquatic Sports Arena Aquatics-Water Polo Huanglong Sports Centre Swimming & Diving Centre Archery 10 Fuyang Yinhu Sports Centre Hangzhou Olympic Sports Centre Stadium Athletics Binjiang Gymnasium Shaoxing Baseball & Softball Sports Centre Badminton Baseball/Softball-Baseball Baseball/Softball-Softball Shaoxing Baseball & Softball Sports Centre Basketball-3X3 Basketball Deging Geographic Information Park Basketball Court Hangzhou Olympic Sports Centre Gymnasium Zhejiang University Zijingang Gymnasium Shaoxing Olympic Sports Centre Gymnasium Baskethall-Baskethall 0 Basketball-Basketball 0 Hangzhou Gymnasium Canoe/Kayak-Slalom **Fuyang Water Sports Centre** Fuyang Water Sports Centre Canoe/Kayak-Sprint Cricket Zhejiang University of Technology Pingfeng Cricket Field Chun'an Jieshou Sports Centre BMX Course Cycling-BMX Racing Cycling-Mountain Bike Chun'an Jieshou Sports Centre Mountain Bike Course Cycling-Road Chun'an Jieshou Sports Centre Cycling Road Course Cycling-Track DanceSport-Breaking Gongshu Canal Sports Park Gymnasium Dragon Boat Wenzhou Dragon Boat Centre Equestrian Tonglu Equestrian Centre 12 Hangzhou Dianzi University Gymnasium Fencing Footbal Huanglong Sports Centre Stadium Football 0 Linping Sports Centre Stadium Football Shangcheng Sports Centre Stadium Football 0 Xiaoshan Sports Centre Stadium Jinhua Sports Centre Stadium Football Football Zhejiang Normal University East Stadium Football 0 Wenzhou Olympic Sports Centre Stadium Wenzhou Sports Centre Stadium Football Golf West Lake International Golf Course Gymnastics-Artistic Gymnastics 1 1 5 5 Huanglong Sports Centre Gymnasium Gymnastics-Rhythmic Gymnastics Huanglong Sports Centre Gymnasium Gymnastics-Trampoline Gymnastics Huanglong Sports Centre Gymnasium Zhejiang Gongshang University Sports Centre Zhejiang Normal University Xiaoshan Gymnasium Gongshu Canal Sports Park Stadium Handball 0 Hockey Judo 15 Xiaoshan Linpu Gymnasium Kabaddi Xiaoshan Guali Sports Centre Martial Arts-Ju-jitsu Xiaoshan Linpu Gymnasium 14 Martial Arts-Karate Linping Sports Centre Gymnasium Martial Arts-Kurash Xiaoshan Linpu Gymnasium Hangzhou Qi-Yuan (Zhili) Chess Hall Hangzhou Qi-Yuan (Zhili) Chess Hall Mind Sports-Bridge Mind Sports-Chess Mind Sports-Esports China Hangzhou Esports Centre Mind Sports-Go Mind Sports-Xiangqi Hangzhou Qi-Yuan (Zhili) Chess Hall Hangzhou Qi-Yuan (Zhili) Chess Hall Modern Pentathlon **Fuyang Yinhu Sports Centre** Roller Sports-Roller Skating 1 10 Qiantang Roller Sports Centre Roller Sports-Skateboarding Qiantang Roller Sports Centre 14 Rowing **Fuvang Water Sports Centre** Rugby-Rugby Sevens Hangzhou Normal University Canggian Athletics Field 14 Ningbo Xiangshan Sailing Centre Jinhua Sports Centre Gymnasium Sailing 14 Sepaktakraw 2 Shooting-Rifle & Pistol 24 Fuyang Yinhu Sports Centre Shooting-Shotgun Sport Climbing **Fuyang Yinhu Sports Centre** 1 Shaoxing Keqiao Yangshan Sport Climbing Centre Squash Hangzhou Olympic Sports Centre Squash Court Table Tennis Gongshu Canal Sports Park Gymnasium 13 Lin'an Sports Culture & Exhibition Centre Hangzhou Olympic Sports Centre Tennis Centre Tennis-Soft Tennis 2 Hangzhou Olympic Sports Centre Tennis Centre Triathlon Chun'an Jieshou Sports Centre Triathlon Course Volleyball-Beach Volleyball Ningbo Banbianshan Beach Volleyball Centre Volleyball-Volleyball Hangzhou Normal University Cangqian Gymnasium Volleyball-Volleyball **Deging Sports Centre Gymnasium** Volleyball-Volleyball Linping Sports Centre Gymnasium Volleyball-Volleyball 0 China Textile City Sports Centre Gymnasium Weightlifting Xiaoshan Sports Centre Gymnasium Wrestling 18 Lin'an Sports Culture & Exhibition Centre Xiaoshan Guali Sports Centre Wushu 15 36 30 46 Medals By Day 33 25 35 3 481 Opening Ceremony Closing Ceremony Note: The competition schedule is subject to change in accordance with the competition procedures and broadcasting circumstances



Official Prestige Partners of Hangzhou Asian Games























Official Sponsors of Hangzhou Asian Games









Official Exclusive Suppliers for Hangzhou Asian Games

ROBAM	MONALISA	Your Light	Yum China
AUX	KUKA HOME	TASOGARE	Panasonic
HEDGREN	CHINA POST	NICE GROUP	New Oriental
Yili	SenseTime	vivo	kuaishou

ルル相離, @未来 Heart to Heart, @Future